



303 K STREET ANCHORAGE, ALASKA 99501

(907) 264-0548 FAX (907) 264-0881

The Alaska Court System is pleased to present its FY 2015 annual report. We design this yearly report to serve as a resource for everyone interested in the work of the court system. As a series the annual reports provide a history of judicial work in Alaska over several decades and serve as a reference source for legislators, other government officials, researchers, the media, and the general public.

In the report you will find quantitative data on civil and criminal cases, summary budget information, and highlights of court administrative operations. We also include the names and photographs of judicial officers and primary court administrators who served Alaska during FY 2015 and maps of court locations in the four judicial districts.

In this period of severe budget constraints the court system is continuing its careful stewardship of public resources. We are working to maintain the vitality and effectiveness of the system that has been built over the five and half decades of statehood. We feel that this annual report offers insight into that work through FY 2015.

Sincerely,

Christine E. Johnson Administrative Director

CHRISTINE E. JOHNSON

Administrative Director



Deep Bay, Chichagof Island (First Judicial District)

# Alaska Court System Annual Report FY 2015

July 1, 2014 - June 30, 2015



© Copyright 2016 by the Alaska Court System.

Layout and compositing by Melissa S. Green, Justice Center, University of Alaska Anchorage.

Printed by Northern Printing, Inc., Anchorage, AK.

A bookmarked PDF version of this annual report is available on the Alaska Court System website at http://www.courts.alaska.gov/.



Caribou, Steese National Conservation Area (Fourth Judicial District)

# Contents

Introduction to the Alaska Court System	1
What is a Court Case?	3
How are Judges Chosen?	4
Other Justice System Participants	
The Alaska Supreme Court	
Supreme Court Jurisdiction	
Figure A. Alaska Court System Structure and Flow of Civil and Criminal Appeals7	
Court of Appeals	8
Court of Appeals Jurisdiction	
Trial Courts	8
Superior Court	8
District Court	9
Year in Review	11
Highlights of Court System Work	
Criminal Justice Working Group	
Alaska State Court Law Library	
Jurors and Juries	
Grand Juries	
Fairness and Access Commission	
Elder Task Force	
Family Law Self-Help Center	20
Early Resolution Program	21
Child Custody	
Children's Issues and the Alaska Court System	
CINA Therapeutic Court	
Veterans Court	
PACE	
Meeting the Needs of Alaskans with Limited Proficiency in English	
Court Employee Developments	
Clerks Conference	
Employee Advisory Committee	
Employee Awards	
Civic Education and Court System Outreach	
Supreme Court LIVE	
Color of Justice	
Law Day	
"Justice for All" Art Contest	
Success Inside and Out	
Bench-Press	34

Developments in Technology	35
E-Filing — Lynx	
Court System Website	
Video Technology	
67	
Court System Facilities	
Budgetary Overview	
Figure B. Alaska Court System Budget within State of Alaska FY15 Operating Budget	
Figure C. Alaska Court System Budget in Total Justice-Related Operating Budget, FY15	
Judges and Court Administrative Staff July 1, 2014 – June 30, 201	
Alaska Supreme Court	43
Statewide Court Administration	46
Court of Appeals	47
Clerk of the Appellate Courts	47
Trial Courts	
First Judicial District	
Superior Court, First Judicial District	
District Court, First Judicial District	
Magistrate Judges, First Judicial District	
Second Judicial District	
Superior Court, Second Judicial District	
Magistrate Judges, Second Judicial District	51
Third Judicial District	52
Superior Court, Third Judicial District	52
District Court, Third Judicial District	54
Magistrate Judges, Third Judicial District	
Fourth Judicial District	59
Superior Court, Fourth Judicial District	
District Court, Fourth Judicial District	
Magistrate Judges, Fourth Judicial District	
FY15 Pro Tem Judges	
Clerks of Court and Rural Court Training Assistants	63
Statistics	65
Table of Statistical Tables and Figures	67
Appellate Courts	
Alaska Supreme Court	
Alaska Court of Appeals	
Statewide Trial Courts	
Superior Court Activity	
District Court Activity	
Other Activity	
Photo permissions	incido haal- aa
Photo permissions	. morac back cover



Moose in the Kobuk River (Second Judicial District)



Great Seal of the State of Alaska, Boney Courthouse lobby, Anchorage (Third Judicial District)

# **Introduction to the Alaska Court System**

The government of the State of Alaska is divided into three separate but equal branches: the *executive*, the *legislative*, and the *judicial*. By providing for checks and balances, this division prevents the concentration of governmental power in one or another function. The federal government and the governments of most other states are also structured in this way.

Although the terms *judicial branch* and *court system* are often used interchangeably, in fact, the Alaska judicial branch contains three separate entities: the *Alaska Court System*, the *Alaska Judicial Council*, and the *Alaska Commission on Judicial Conduct*, each with a function established in the state constitution.

Alaska has a unified, centrally-administered court system, totally funded by the state. Municipal governments do not maintain separate court systems. There are four levels of courts in the Alaska Court System, each with different powers, duties, and responsibilities. The Superior Court and District Court are trial courts, which initially hear and decide court cases. The Supreme Court and Court of Appeals are appellate courts, which review and decide appeals from decisions made by the trial courts. Title 22 of the Alaska Statutes sets out the jurisdiction and responsibilities of each court.

The Supreme Court and the Superior Court were established in the state constitution. In 1959, the legislature created a District Court for each judicial district and granted power to the Supreme Court to increase or decrease the number of District Court judges. In 1980, the legislature created the Court of Appeals.

The Chief Justice of the Alaska Supreme Court is the administrative head of the Alaska Court System. An administrative director is appointed by the chief justice with concurrence of the Supreme Court. The director supervises the administration of all courts in the state.

The Supreme Court sets out the rules governing the administration of all courts and the rules of practice and procedure for civil and criminal cases.



Detail, Great Seal of the State of Alaska

#### What is a Court Case?

A court case is a dispute that goes to court. The court is asked to decide (1) what the facts are and (2) how the laws of Alaska apply to the facts. There are two main kinds of cases: civil cases and criminal cases.

Civil law deals with relationships between individuals. (A corporation is an "individual" under the law.) The word suit simply refers to a civil court case and to sue means to start a civil lawsuit. The State of Alaska, just like an individual, can bring a civil action. An example of a civil case is a suit resulting from an automobile accident.

One person sues another person for damages to the car or for personal injury due to the accident. Other examples of civil cases are suits to collect money, suits for divorce, and suits to recover property.

Criminal law deals with cases brought by the federal, state, city, or borough government against a person who has done something against the interest of all people in the community. The government charges an individual with violating a criminal law and brings a court action to decide guilt and impose a punishment. The charging of 4

a person with a crime and bringing that person to trial is called a *prosecution*. The prosecution for all cases under criminal law must be brought in the name of the federal, state, city, or borough government, even though the case may be started by the complaint of a private person — called the *complainant*. Some examples of crimes are murder, assault, disorderly conduct, and driving under the influence.

An event or action can result in both criminal and civil cases. For example, a person who steals and wrecks a snowmachine could be prosecuted by the state for the crime of theft and also sued for damages in a civil action by the owner. The criminal case might result in punishment through a fine or a term of imprisonment. The civil case might result in money being awarded to the owner as compensation for the loss of the machine.



Glennallen Courthouse (Third Judicial District)

# How are Judges Chosen?

The Alaska constitution provides for the selection of judges by merit; that is, judges are selected on the basis of their qualifications, rather than on their political or social connections. Alaska was one of the first states to adopt merit selection of judges. Today, over thirty other states select some or all of their judges in this way.

The Alaska Judicial Council, an independent citizens' commission, investigates and evaluates applicants for judicial positions for all courts except magistrate judge courts. The council sends the names of the most qualified applicants to the governor. The governor must make an appointment from this list. (Magistrate judges are selected according to a different process.)

After serving for a specified period of time, all justices and judges in Alaska must stand periodically for approval by voters on a non-partisan ballot in a general election. This is called *retention*. The Judicial Council evaluates the performance of judicial officers standing for retention election. The evaluation includes a survey of attorneys, peace and probation officers, court employees, and others regarding the conduct of individual judges. Prior to the election date, the council provides detailed information from this evaluation to the public and makes recommendations regarding the retention of individual judges.

# **Other Justice System Participants**

Many persons who *are not* part of the court system are also involved with the larger justice system. For example:

A *plaintiff* is the person (or group, or corporation, etc.) who first brings a case to court and starts the court action.

A *defendant* is the person (or group, or corporation, etc.) who is on the other side of the dispute that the plaintiff has brought to court.

A peace officer or law enforcement officer (for example, a police officer or state trooper) is a person who is responsible for maintaining order, enforcing the law, and preventing and detecting crime. A peace officer is not employed by the judicial system, but instead works in the executive branch of government in the Department of Public Safety or for a city government.

A *lanyer* (also called an *attorney, counsel*, or *counselor*) is a person who is trained in legal matters

and licensed to practice law. A lawyer acts on behalf of other people in legal matters — *clients*. A lawyer's main duty is to his or her client, although the lawyer must also meet other obligations. (For example, a lawyer cannot knowingly make a false statement in court, even at a client's request.)

Some lawyers have special titles. In general, a lawyer who represents the State of Alaska in a criminal case is an assistant district attorney, and a lawyer who represents the state in a civil case is an assistant attorney general. Any lawyer who represents state or local government in a criminal case may be called the prosecutor or the prosecuting attorney. A lawyer appointed by the court to represent a defendant in a criminal case because the defendant cannot afford to hire his or her own lawyer is usually employed by the Public Defender Agency and is referred to as an assistant public defender.



Rabinowitz Courthouse, Fairbanks (Fourth Judicial District)

# The Alaska Supreme Court

The Alaska Supreme Court is the highest level of state court in Alaska. It hears appeals from lower state courts and also administers the state's judicial system.

The Supreme Court includes the chief justice and four associate justices. The five justices, by majority vote, select one of their members to be the chief justice. The chief justice holds that office for three years and may not serve consecutive terms.

The Supreme Court hears oral argument in cases on a monthly basis in Anchorage, approximately once each quarter in Fairbanks and Juneau, and on occasion in other Alaska communities. The court prefers to hear oral argument in the judicial district where the case was originally heard by the trial court.

The court meets biweekly to confer on cases argued orally and cases submitted on the briefs—that is, without oral argument. The court decides the cases and publishes its decisions in one of three ways—as an Opinion, a Memorandum Opinion and Judgment (MO&J), or an Order. Opinions explain in detail the legal reasoning supporting the decision. They are published officially in the Pacific Reporter and Alaska Reporter. Memorandum Opinions and Judgments also explain the legal reasoning but are not published in the official reporters. Orders rule summarily on the merits of cases or dismiss them, do not report legal reasoning, and are not published in the official reporters.

Although MO&Js and most Orders are not

published, they are available for public inspection at the office of the Clerk of the Appellate Courts. Current MO&Js are also available on the Alaska Court System website at http://www.state.ak.us/courts and through some subscription legal research services.

Under the state constitution, the Supreme Court establishes rules for the administration of all courts in the state and for practice and procedure in civil and criminal cases. The Supreme Court also adopts rules for the practice of law in Alaska. The legislature may change the court's procedural rules by passing an act expressing its intent to do so with a two-thirds majority of both houses.

# **Supreme Court Jurisdiction**

The term *jurisdiction* means a court's legal power and authority to hear particular types of cases. The Supreme Court has final state appellate jurisdiction in civil and criminal matters as follows:

**Appeals** — The Supreme Court must accept appeals from final decisions by the Superior Court in civil cases (including cases that originated in administrative agencies).

**Discretionary Matters** — The Supreme Court may exercise its discretion to accept:

Petitions for Hearing of final appellate decisions of the Court of Appeals (criminal) or Superior Court (civil);

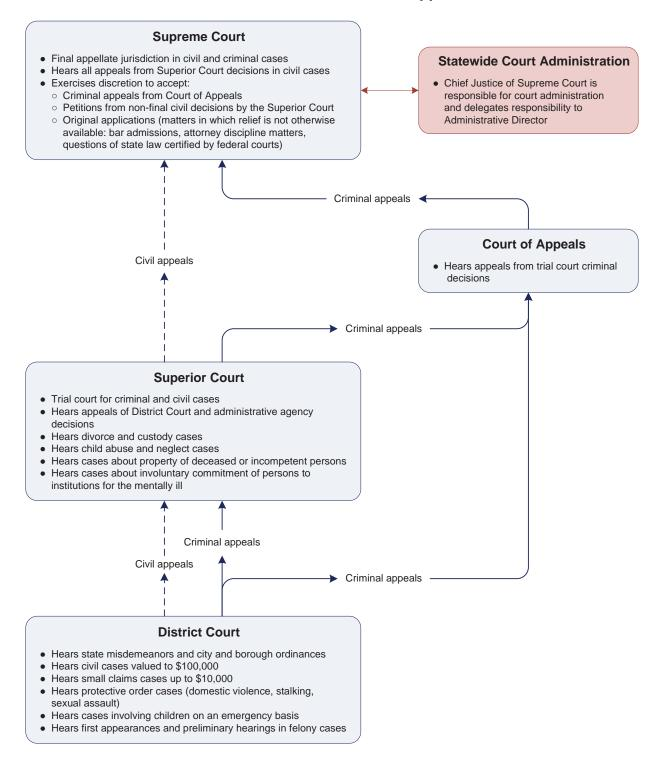
Petitions for Review of non-final orders by the Court of Appeals in criminal cases and the Superior Court in civil cases; and

Original Applications in matters for which relief is not otherwise available, including bar admission and attorney discipline matters and questions of state law certified from the federal courts.



"Alaska Skies" by Suzanne Donazetti, Supreme Court courtroom, Boney Courthouse, Anchorage

# Figure A. Alaska Court System Structure and Flow of Civil and Criminal Appeals



# **Court of Appeals**

The Court of Appeals is a three-judge court consisting of a chief judge and two associate judges. The Court of Appeals was created in 1980 by the Alaska Legislature. The chief judge of the Court of Appeals is appointed by the chief justice to serve a two-year term.

## **Court of Appeals Jurisdiction**

The Court of Appeals has jurisdiction to hear appeals in cases involving criminal prosecutions, post-conviction relief, juvenile delinquency, extradition, *habeas corpus*, probation and parole, bail, and the excessiveness or leniency of a sentence, as follows:

**Appeals** — The Court of Appeals must accept appeals from final decisions by the Superior

Court or the District Court in criminal cases. These include *merit appeals* (issues concerning the merits of a conviction) and *sentence appeals* (issues concerning the excessiveness or leniency of a sentence).

**Discretionary Matters** — The Court of Appeals may exercise its discretion to accept:

Petitions for Review of non-final orders from the Superior Court or the District Court;

Petitions for Hearing of final appellate decisions of the Superior Court on review of the District Court's decisions; and

Original Applications in matters for which relief cannot be obtained from the court through one of the above procedures.

#### **Trial Courts**

Trial courts hear cases when they are initiated and render decisions on the law and facts of cases that fall within their jurisdiction. The two levels of trial court in the Alaska Court System are the Superior Court and the District Court.

The trial courts in Alaska are divided among four judicial districts, with boundaries that are defined by statute. In January of each year, the chief justice designates a Superior Court judge from each of Alaska's four judicial districts to serve as presiding judge for a term of one calendar year. The presiding judge, in addition to regular judicial duties, is responsible for the administration of the trial courts within the district, including assignment of cases, supervision of court personnel, efficient handling of court business, and appointment of magistrate judges. Assisting the presiding judge with administrative responsibilities for each judicial district are the area court administrators.

# **Superior Court**

The Superior Court is the trial court of general jurisdiction. There are forty-two Superior Court judgeships throughout the state. The Superior Court has the authority to hear civil and criminal cases properly brought before the state courts, with the very limited exception of matters taken directly to the Supreme Court. As a matter of practice, however, the Superior Court does not routinely hear cases that may be brought in the District Court, a court of limited jurisdiction.

#### Superior Court Jurisdiction

The Superior Court:

 is a trial court for both criminal and civil cases;

- serves as an appellate court for appeals from civil and criminal cases which have been tried in the District Court;
- hears cases involving children who have committed crimes (juvenile delinquency) or who are abused or neglected (child in need of aid);
- hears cases involving the property of incompetent or deceased persons;
- hears cases involving involuntary commitment of persons to institutions for the mentally ill;
- handles domestic relations matters; and
- handles guardianships and conservatorships.

#### **District Court**

The District Court is a trial court of limited jurisdiction. Its powers are narrower than those of the Superior Court. At the time of statehood in 1959, the legislature created a District Court for each judicial district and granted the Supreme Court the authority to increase or decrease the number of District Court judges within each judicial district. There are currently twenty-three District Court judgeships, serving three of the four judicial districts.

Magistrate judges are judicial officers of the District Court whose authority is more limited than that of a District Court judge. They preside over certain types of cases in areas of the state where the services of a full-time District Court judge are not required. Some magistrate judges serve more than one court location. Magistrate judges also serve in metropolitan areas to handle routine matters and ease the workload of the District Court judges. A magistrate judge is not required to be a lawyer.

## District Court Judge Jurisdiction

A District Court judge may:

- hear state misdemeanors and minor offenses and violations of city and borough ordinances;
- issue summonses, arrest warrants, and search warrants;
- hear first appearances and preliminary hearings in felony cases;
- hear civil cases involving claims not to exceed a value of \$100,000 per defendant;
- hear small claims cases (\$10,000 maximum



Nome Courthouse (Second Judicial District)



Haines Courthouse (First Judicial District)

for most cases; \$20,000 for wage claims brought by the Department of Labor);

- handle cases involving children on an emergency basis;
- hear domestic violence cases; and
- handle inquests and presumptive death hearings.

#### Magistrate Judge Jurisdiction

A magistrate judge may:

- hear trials of municipal ordinance violations, state traffic infractions, and other minor offenses;
- hold trials and enter judgments in state misdemeanors if a defendant agrees in writing to be tried by a magistrate judge;
- issue summonses, arrest warrants, and search warrants;
- preside over preliminary hearings in felony cases;
- hear formal civil cases (\$10,000 maximum);
- hear small claims cases (\$10,000 maximum for most cases; \$20,000 for wage claims brought by the Department of Labor);
- handle cases involving children on an emergency basis;

- hear domestic violence cases;
- handle inquest and presumptive death hearings;
- issue writs of *habeas corpus* (challenges to the legality of a person's confinement);
- solemnize marriages and perform notary public duties;
- act as a hearing officer to review an administrative revocation of a driver's license;
- enter a judgment of conviction if a defendant pleads guilty or no contest to any state misdemeanor; and
- conduct extradition (fugitive from justice) proceedings.



Bog saxifrage, Andreafsky Wilderness, Yukon Delta National Wildlife Refuge (Fourth Judicial District)



Trans-Alaska Pipeline, northern Brooks Range (Second Judicial District)



Boney Courthouse, Anchorage (Third Judicial District)

12

# Year in Review

We are pleased once again to present our annual overview of the Alaska Court System. The courts serve all state residents, in several hundred communities, from the urban hubs to the smallest, most remote villages. The Alaska population is truly an American population in its diversity and promise. Despite our differences in background, education, origin, wealth, and goals, under the state and federal constitutions we have a structure for living together. At the court system, we work to ensure that everyone who comes into contact with the courts receives fair, equitable, and considered attention, no matter what the reason behind the contact.

In this Year in Review section of the annual report, we have tried to give you a sense of our work in FY 2015, both inside the courtroom and beyond. Included are brief overviews of jury service administration, the state law library, relations with tribal courts, developments in our use of technology, management of court facilities, and court community outreach. We also present summary budget information.

In a time of reduced resources, the court system continues to work closely with other govern-

ment entities to make certain the justice system is functioning as efficiently as possible — while still meeting our unique responsibilities. A number of the programs and initiatives described in this report detail these inter-

agency efforts.

We have also presented summaries of some of our efforts to ensure that the most vulnerable members of the community — children, the disabled, the elderly — receive protection under law.

...our justice system in Alaska rose over time through a calm and rational process of incremental growth and improvement, marked by strong support from all arms of government at the highest levels.

— Chief Justice Dana A. Fabe, State of the Judiciary, Feb. 11, 2015

As in previous years, the last portion of this annual report contains FY15 data on court operations throughout the state. The data, combined with the figures from earlier annual reports, provide a long-term record of the day-to-operation of the courts. We believe that these statistics provide useful management information for legislators, government employees, academic researchers, the media, and the general public.

# **Highlights of Court System Work**

#### **Alaska Criminal Justice Commission**

The Alaska Criminal Justice Commission was created by statute on July 1, 2014, with a three-year mandate to propose recommendations for improvements to the criminal justice system. The commission comprises thirteen commissioners from the executive, legislative and judicial branches. The court system's representatives include two judges and a retired Supreme Court justice. Commissioners have been meeting monthly to study all aspects of the criminal justice system in Alaska.

In its first year, the commission forwarded four recommendations to the legislature, including a suggested change to the structure for the suspended imposition of sentence. It also received technical assistance from researchers and analysts with the Pew Charitable Trusts about ways to decrease Alaska's prison population without impacting public safety. The commission



Scrimshaw gavel, Alaska State Law Library, Anchorage

then crafted evidence-based recommendations for changes to criminal laws and practices. These recommendations, scheduled for presentation in FY 2016, will propose significant changes to pretrial decision making, criminal sentencing, and the handling of probation violations. Their goal is to reduce Alaska's prison population significantly over the next decade.

In their third and final year, the commissioners will continue studying how to decrease barriers for offenders re-entering society and how to improve criminal justice in rural areas. They will also assess the effectiveness of sanctions in Title 28 (DUI offenses). The Alaska Judicial Council is providing staffing for the work of the commission.

The overall policy recommendations that will emerge from the work of the Criminal Justice Commission will have a direct impact on the work of the Criminal Justice Working Group (CJWG) described in the next section.



Dimond Courthouse, Juneau (First Judicial District)

# **Criminal Justice Working Group**

The court system's participation in the Criminal Justice Working Group (CJWG) is one of its most important ways of working with the other branches of state government to administer the criminal justice process. The CJWG brings together representatives from all parts of the criminal justice system to discuss inter-agency issues and make the system more efficient through shared planning and problem solving. A Supreme Court justice and the state attorney general cochair the group, and the administrative director of the court system and the deputy director are members, along with senior administrators of other agencies.

The CJWG usually meets monthly to discuss pragmatic inter-agency administrative issues. The group's discussion reflects the practical, operational side of the policy questions being examined by the Alaska Criminal Justice Commission discussed in the previous segment.

Among other issues, in 2015 the group

looked at how domestic violence cases were being handled in rural areas; how to enhance working relationships with tribal courts; how to fine-tune the 24/7 pretrial release program; and what might be done to reduce pretrial detention lengths. In FY15, the group also sharpened its focus on programs and administrative approaches that foster more efficient use of funds.

The CJWG is also awaiting the results of a number of studies that will affect future planning for the court system and other parts of the justice system. One is a sentencing study being conducted by the Alaska Judicial Council that will present a detailed picture of criminal sentences imposed in 2012 and 2013. Another is a review of civil commitment and legal competency practices and research. This study, which was funded by the Mental Health Trust Authority, anticipates revising Alaska laws and procedures to reflect advances in law and medicine in the handling of mental illness.

#### **Alaska State Court Law Library**

The Alaska State Court Law Library marked several important changes in FY15. Foremost was the completion of the remodeling of the main library in the Boney Courthouse in Anchorage. The facilities include renovated expanded storage and shelving space, new office space, upgraded power connections for users, a more centrally located reference desk, and a new reading area on the mezzanine level. Unpacking and re-shelving will be completed in FY 2016. In addition, in FY15 the library system

also began navigating to a new management system — an Integrated Library System (ILS) that accommodates all aspects of the library's administration through one software platform: acquisitions, circulation, cataloging, administrative reports, and user interfaces. The library also continued its move toward greater integration of electronic resources, providing access to eBooks through the Lexis Digital Library and upgrading to WestlawNext for court staff and the public.

The library serves the legal information needs of the entire state and all its residents — judicial officers, attorneys, government employees, and members of the general public. It is the only legal library in the state that is open for general use, with reference assistance available to all. Because it is the primary source for legal information and research in Alaska, the library administration emphasizes providing broad public access to its holdings. The gradual expansion of the library's electronic resources is making a wide variety of legal research tools available in even the most remote communities in the state.

The library system includes the main library and administrative offices in Anchorage and fifteen branch offices throughout the state. The Anchorage library and the branch libraries in Juneau and Fairbanks are staffed with knowledgeable librarians and assistants present



Alaska State Court Law Library, Boney Courthouse, Anchorage

to provide help. Users at the other branches and elsewhere can use a toll-free number to receive help from reference librarians in Anchorage.

From October 2014 through May 2015, the Anchorage reference librarians fielded an average of 470 requests per month either in person or by phone or email. The library's web page, which has been reorganized and received a facelift as part of the court system's redesign of its entire website, received an average of over 700 page views monthly from October 2014 through May 2015.

The library publishes a list of its new acquisitions three times a year. The list is available on the web page.



Alaska State Court Law Library, Boney Courthouse, Anchorage

#### **Jurors and Juries**

Just over 30,000 people appeared for jury duty at court locations throughout Alaska in FY 2015. This total includes numbers for both trial and grand juries (see sidebar). From this group, over 4,700 were selected to sit on trial juries. Trials took place in all four judicial districts, with jurors coming from communities of all sizes.

During FY15 the court system began to use an online jury questionnaire in its selection process. The court notifies individuals by postcard that they are being summoned for service. The postcard provides instructions on how to fill out the questionnaire online. The postcard also includes instructions for those who are not able to use the internet and will need a paper questionnaire. The online questionnaire was introduced in Bethel, Juneau, Kenai, Ketchikan, Nome, Palmer, and Kotzebue. The court system plans to extend its use to all trial locations in FY 2016. The online questionnaire will make the summoning process more convenient and it will also reduce data entry costs.

A Jury Management Committee that includes judges and court administrators is currently working on other ways to improve the overall jury selection process and to contain rising costs.

People are called to jury service on a numerically random basis structured by state statutes and



Courtoom, Nesbett Courthouse, Anchorage (Third Judicial District)

# Thank you Alaska Jurors!


























You're in good company.



the Alaska Rules of Court. To serve, an individual must be at least eighteen years old, a U.S. citizen,

an Alaska resident, of sound mind, and able to speak or read English. In general, qualified residents of communities within fifty miles of the trial site can be summoned. Residents of villages lying outside this fifty-mile radius usually are not summoned, although the court may expand this boundary to increase the size of the jury pool or to ensure that the pool reflects a fair cross-section of the community where the crime occurred.

In FY15, total jury payments came

to over \$1.7 million, somewhat less than in FY14. Juror pay totaled over \$1 million; and travel, lodging, meals, and mileage reimbursement costs came to around \$704 thousand. Travel in the Fourth Judicial District, where a large number of prospective jurors must travel by plane from small villages, accounted for a significant portion

of the travel costs.

The court system has also completed a new jury orientation video that is now being shown to prospective jurors during the selection process. The video provides an overview of jury service through the eyes of judges and former jurors from all over the state.

#### **Grand Juries**

In FY 2015, just over 3,700 people across the state appeared for consideration for grand jury duty.

A grand jury serves a different function than a trial jury. Whereas a trial jury decides whether an individual is **guilty** of a crime, a grand jury decides whether there is enough evidence to **charge** a person with a crime. By ensuring that a person will face serious criminal charges only if a group of private citizens decides the evidence warrants a trial, the grand jury provides an important constitutional check on the power of government.

Grand juries sit in twelve court locations throughout the state: Anchorage, Barrow, Bethel, Fairbanks, Juneau, Kenai, Ketchikan, Kodiak, Kotzebue, Nome, Palmer, and Sitka. Jurors are usually chosen from the population residing within fifty miles of the grand jury site. The qualifications for serving on a grand jury are the same as those for a trial jury. A grand jury will have twelve to eighteen jurors and alternates. The jury usually sits for a period of time varying from one to four months, or until dismissed by the presiding judge. It will consider a number of cases over that period.



Flying to Point Hope (Second Judicial District)

#### **Fairness and Access Commission**

The Alaska Fairness and Access Commission, which was established through the leadership of the Alaska Supreme Court, has received national designation from the American Bar Association

... if those who follow us can inherit a system that remains strong, stable, and dedicated to equal justice long after we are gone, we will have met the truest measure of our success.

— Chief Justice Dana A. Fabe, State of the Judiciary, Feb. 11, 2015 (ABA) as an Access to Justice Commission for its work in fostering access to civil justice for all state residents. The commission seeks to ensure that individuals of limited economic means, self-represented

litigants, and members of minority groups all have access to the courts for civil matters. This designation by the American Bar Association links the Alaska commission to similar commissions in other states and will permit the Alaska group to apply for funding from the ABA to support its work.

The Alaska commission's membership includes representatives from both urban and rural areas throughout the state, the court system, the Alaska bar, and legal aid agencies. Notable among its accomplishments have been the promotion of a new court rule establishing pro-



Meadow bistort, Andreafsky Wilderness, Yukon Delta National Wildlife Refuge (Fourth Judicial District)



Bald eagle, Point Baker, Prince of Wales Island (First Judicial District)

cedures under which criminal cases may be referred to restorative justice programs for input into sentencing (Criminal Rule 11i) and co-sponsorship with tribal courts of judicial education and training programs. In addition, the commission has promoted the work of the court system's Family Law Self-Help Center in assisting self-represented litigants.

The commission carries out its work through two committees: the Fairness, Access, and Diversity Committee and the Access to Civil Justice Committee.

#### **Elder Task Force**

For several years, Alaska has had the fastest-growing senior population in the country. With this growth has come an increase in demand for court services. For example, the number of petitions filed each year for appointment of a guardian or conservator has grown steadily, nearly doubling in the last seven years. As demographic projections indicate continued rapid growth of Alaska's elder population, the demand for court services is likely to continue to grow as well. In recognition of this anticipated growth, the court system has created an Elder Task Force. Its goal is to ensure that the legal needs of elder Alaskans and other vulnerable adults are being met.

The task force includes judicial officers, court administrators, attorneys, public guardians, court visitors, and representatives of social service agencies and the Alaska Mental Health Trust

Authority. The group will look at the adult guardianship and conservatorship system in particular. It will study how to better monitor guardianships and conservatorships. It will also make rec-

ommendations for educating judges and court staff on issues related to elder abuse. Another important focus will be developing information for the general public on

...the elderly deserve the full support of laws designed to keep them safe and fairly treated.

> — Chief Justice Dana A. Fabe, State of the Judiciary, Feb. 11, 2015

a spectrum of aging-related issues. Among those related to court services will be how to petition the court for appointment of a guardian or conservator for a vulnerable person, what to expect during the court process, how to make decisions to care for the protected person, and how to meet the legal reporting requirements.



Yukon River between Pilot Station and St. Mary's (Fourth Judicial District)

## **Family Law Self-Help Center**

The vast majority of domestic relations cases involve people representing themselves. The Family Law Self-Help Center (FLSHC) assists this population by providing education about court procedures and forms for most situations that arise in divorce and custody cases. During FY 2015, the FLSHC added more self-help website material on a number of topics, including probate issues as well as guardianships and conservatorships.

The center does not give legal advice; rather it provides guidance about court procedures, forms, and legal and non-legal options. The center uses a telephone helpline and web-based materials to serve its customers. The helpline receives over 7,000 calls a year from throughout the state. There are English, Spanish, and Tagalog speakers on the staff.

Through its web pages, which can be reached from the Alaska Court System home page (courts. alaska.gov), the FLSHC offers educational materials for many common legal problems, including divorce and dissolution, child custody, child support, guardianship, and domestic violence. Information on court fees, links to proper forms, and information on finding an attorney are also provided.

The center's web pages are among the most frequently visited on the court system's site.

In addition to its web resources and the telephone helpline, the center has also produced a number of videos on common problems, including a series on various aspects of divorce and custody. Some of the videos are available in Spanish and Tagalog versions, in addition to English. Links to the videos are found on the website.



Serpentine Hot Springs, Bering Land Bridge National Preserve (Second Judicial District)

#### **Early Resolution Program**

Through the use of mediation and negotiation, the Early Resolution Program (ERP) — which is administered through the Family Law Self-Help Center — offers a path for avoiding lengthy, expensive trials in divorce and custody cases for people representing themselves. The program began in Anchorage in 2009 and has since expanded to Palmer; to southeast Alaska, with cases heard in Juneau; and in FY 2015, to the Kenai Peninsula, with cases heard in Kenai. There are plans to adapt parts of the program for Kotezbue in FY 2016. With the availability of telephonic and videoconference appearances by parties, program administrators are increasingly able to reach more locations. Over fifty percent of divorce cases involving two self-represented parties are handled through the ERP.

Program administrators review newly-filed divorce and custody cases to identify those which are suited to this approach. With the assistance of volunteer attorneys, court mediators, or settlement judges, the parties negotiate their disputes in an informal session. When agreement is reached,

a judge reviews and approves the terms. Final paperwork is issued at a hearing. Because there is usually only one court appearance and no trial, this approach reduces the expense of handling a case as well as the stress and uncertainty for

program participants, and it allows the court system to reallocate the time of judicial officers and staff to other matters.

As the accompanying table shows, approximately eighty per-

Identifying early where an individual case is likely to fall along the conflict continuum allows court services to be targeted more closely to litigants' needs, in a much more timely way.

— Chief Justice Dana A. Fabe, State of the Judiciary, Feb. 11, 2015

cent of the cases accepted for the ERP have reached complete settlement through informal negotiation. Others reached partial settlement.

The number of attorneys who work with the program on a volunteer basis continues to grow. In FY15, fifty-seven attorneys from across the state assisted with negotiations. The Alaska Pro Bono Program works with court staff to provide the attorneys.

Early Resolution Program (ERP) Statistics, Dec 2010-Jun 2015

	Anchorage Dec 2010		Palmer Feb 2012		Jı	ıneau		
Program start					Apr 2012		Total	
	N	Percent	N	Percent	N	Percent	N	Percent
Settled fully	532	79.6 %	153	77.3 %	100	79.4 %	785	79.1 %
Partially settled	22	3.3	8	4.0	_	_	30	3.0
Sent to assigned judge	86	12.9	24	12.1	22	17.5	132	13.3
Continued to second ERP hearing	3	0.4	2	1.0	3	2.4	8	0.8
At least one party failed to appear	14	2.1	9	4.5	1	8.0	24	2.4
Other	11	1.6	2	1.0	_	_	13	1.3
Total cases heard in ERP	668		198		126		992	

Source of data: Family Law Self-Help Center, Alaska Court System



Fox near Toolik Field Station, Brooks Range (Second Judicial District)

## **Child Custody**

In FY 2015 the court system began to review the child custody process, with the goal of reducing conflict and damage to children by identifying the appropriate approach for resolution in individual cases. The adversarial nature of the trial process, by heightening differences, often adds to the

It is our hope that this new trial option will allow families to not only resolve their disputes more quickly and efficiently, but to do so in a manner that is less mystifying, combative, and frustrating to all concerned.

> — Chief Justice Dana A. Fabe, State of the Judiciary, Feb. 11, 2015

stress of all parties in these cases. Protracted litigation in divorce and custody cases also consumes court resources, especially when parties return to court frequently for further hearings over unsettled issues. In the

majority of cases involving child custody, one or both parties are self-represented.

In late winter 2014 a child custody summit that called together judicial officers, court administrators, attorneys, and mental health professionals examined how to improve the ways in which divorce cases involving children and custody cases between unmarried parents are handled. The court system has begun to put in place some of the ideas which emerged from the summit. It is moving gradually toward a comprehensive service model for handling these cases — one that makes better use of existing resources and avoids unnecessary litigation.

Complete implementation of the plan that emerged from the summit will span several years. Eventually, the court system will channel a new divorce and custody case onto one of several tracks based on the specific issues present in that case. There will be different ways of resolving cases, with substantially fewer needing to go to



Wild geraniums, Squirrel Creek (Third Judicial District)

formal trial. An uncomplicated, low-conflict case, for example, might be resolved through a mediation or negotiation approach, such as the one already being used in the Early Resolution Program described above.

A case in which the issues are more complicated might be channeled to a judge for an informal trial. The procedures in such trials differ from those in formal trials. Rather than opposing parties doing the questioning, the judge asks the questions, and evidence is submitted according to less formal rules. These differences lessen the adversarial nature of the trial. A rule authorizing the informal trial process went into effect in April 2015.

There is also interest in expanding the custody investigators' role in these cases to include more proactive assistance, such as mediation and education to facilitate the development of detailed parenting plans.

To address the problem of custody cases returning repeatedly to court after the final judgment the court may begin to schedule an early post-judgment follow-up hearing. This hearing will permit the judge to assess whether parties are meeting their responsibilities under the initial agreement and provide an opportunity for the parties to bring up unresolved or unforeseen problems before they escalate. Again, the emphasis is on reducing the opportunities for conflict and saving court resources.

Another post-judgment tool — one currently being used in a pilot program in Anchorage — is the use of parenting coordinators (PC) to work with high-conflict parents in implementing parenting plans ordered by the judge. The parenting coordinator initially attempts to mediate disputes that arise between the parties. If mediation is unsuccessful the PC has authority to make a decision in specific areas designated by the assigned judge. Initial results from this program show a reduction in the number of post-judgment motions filed by the parties in high-conflict cases. The program will soon expand to other court locations.

#### Children's Issues and the Alaska Court System

In FY 2015 the Alaska Court System continued to improve the handling of Child in Need of Aid (CINA) cases. These cases tend to be complex and sensitive, involving the interests of many parties, including the children themselves; parents or guardians; other family members; and — in cases with Alaska Native or American Indian children — tribes. When the Office of Children's Services files a case to assume custody of a child, all of these parties may be involved.

To refine the handling of this type of case, the court system is developing a core training curriculum for judges, attorneys, and other professionals. The curriculum will include eight modules to be offered at regularly scheduled training conferences. The modules will cover legal issues; family well-being; services and resources; the Indian Child Welfare Act; information sharing; creative advocacy in CINA cases; community and culture; and education law. The first statewide conference, covering legal issues, was held in April 2014. The second, in October 2014, presented the modules on the Indian Child Welfare Act, family well-being, and services and resources. Over fifty CINA stakeholders from throughout the state attended this second multi-disciplinary conference. The remaining modules will be offered for the first time in FY16.

The court is advancing its work on CINA cases in coordination with an inter-agency committee assembled as part of the federally-funded CINA Court Improvement Program (CIP). The

committee facilitates regular communication among the many agencies involved in the CINA process. In addition to judges and administrators from the court system, the committee includes representatives from the Office of Children's Services, the Division of Behavioral Health, the Public Defender, the Office of Public Advocacy, Alaska Native organizations, and social service agencies. CIP provided travel funding for participants in the April 2014 and October 2014 core curriculum training conferences.

The court system is also participating in the Children's Justice Act (CJA) Taskforce. The multi-disciplinary taskforce, which is funded by the federal government, is examining how to improve the state's response to the maltreatment — particularly, sexual abuse — of children. In the past year the taskforce has focused on enhancing online training for mandatory reporters of child abuse. A Superior Court judge and an administrative attorney represent the court system on the taskforce.



Chocolate lily, Turnagain Pass (Third Judicial District)

# **CINA Therapeutic Court**

To better assure the welfare of children and parents in cases in which one or both parents or custodians exhibit a substance abuse problem, the court system has established a new CINA (Child in Need of Aid) therapeutic court. The court began operating at the beginning of FY15. A case in CINA Therapeutic Court (CTC) runs parallel to the original court case, with communication addressing participant progress regularly shared between the CTC

and the regular CINA track. With this dual-tracking, the courts seek to promote participant recovery from substance abuse while also addressing the other problems that arise in a child welfare case. As with other therapeutic courts, the CINA Therapeutic Court has a dedicated team: judge, assistant attorney general, guardian ad litem, parent attorney, social worker and treatment provider.

#### **Veterans Court**

The Alaska Veterans Court is a specialized court designed on a therapeutic model to promote rehabilitation for veterans in both felony and misdemeanor cases. Recognizing that many veterans appearing in criminal cases display medical, behavioral, or social problems associated with their military service backgrounds, the court system established Veterans Court in 2004. The court employs alternative sentencing agreements and judicial monitoring to provide eligible veter-



"In Search of Truth" detail

ans with incentives to engage and succeed in their own rehabilitation. The Veterans Administration, prosecutors, and defense attorneys work with the court system to link eligible veterans to housing, employment, rehabilitation and treatment services.

Veterans Court has a capacity of twenty-



"In Search of Truth" detail

five. In the last six months of FY 2015, it operated at well over seventy-five percent capacity. From FY11 through FY15, sixty-one participants graduated from the court.



"In Search of Truth" by Susie Qimmiqsak Bevins-Ericsen, Nesbett Courthouse, Anchorage (Third Judicial District)

#### **PACE**

As a result of legislation passed in 2014, more court locations are participating in the PACE program. PACE — Probation Accountability with Certain Enforcement — requires the immediate imposition of a sanction for certain types of probation or parole violations, primarily those related to drug or alcohol. Research indicates that penalties imposed as soon as possible after a violation are more effective in forestalling recidivism than those imposed after more delay. The program, which follows the design of a similar program in Hawaii, requires on-going coordination among the several branches of the justice system — the Alaska Court System, the Departments of Corrections and Law, defense attorneys, and law enforcement agencies — to facilitate the fast processing of probation or parole violations. The program is now in place in Anchorage, Palmer, Kenai, and Juneau. It is expanding to Bethel, Fairbanks, and Ketchikan in FY16.

The Department of Corrections selects participants for PACE from among sentenced felons who indicate a drug or alcohol problem and are evaluated as medium-to-high risk for recidivism. (An offender's usual place of residence

is also a factor, since it can be impossible for offenders in rural villages to appear for the randomly scheduled tests which are an important part of the program.) Selected offenders cannot opt out of the program. At an initial court hearing after an offender is selected for PACE, the judge explains the ways in which probation will be monitored: regular meetings with the probation officer and frequent, randomly scheduled drug or alcohol tests. Failure to pass a test, appear for a test, or make an appointment triggers immediate arrest or the issuing of an arrest warrant.

Police give priority to these warrants. If the court finds a violation, it imposes an immediate sanction — usually two to three days in jail. A second violation also results in an immediate sanction. Further violations lead to even closer monitoring and, since continued violations may indicate a chronic problem with drugs or alcohol, possible consideration of mandatory treatment.

PACE receives funding from both the state and federal governments. Along with the FY15 expansion of the program, data retention has been standardized across the state for use in future program evaluations.



Mendenhall Lake (First Judicial District)

## Meeting the Needs of Alaskans with Limited Proficiency in English

During FY 2015, the court system continued to improve interpretation and translation services for cases in which a participant displays limited English proficiency. As the adjoining table shows, in FY15 the requests for language interpreters spanned all types of cases.

The number of languages for which interpretation is necessary has grown noticeably. In FY14, there were interpreter requests for twenty-nine different languages. In FY15, the court provided interpreters for forty-five different languages. By far, Spanish was the most frequently requested, accounting for thirty-six percent of interpreter requests. Other languages frequently requested were Tagalog, Korean, Russian, Hmong, Samoan, and Yup'ik.

The need arises throughout the state: courts in twenty communities, scattered across all four districts, requested the assistance of an interpreter at least once in FY15. A statewide interpreter services coordinator now assists judges, staff, attorneys, and others in locating and scheduling interpreters trained for courtroom proceedings.

The court system meets interpretation needs through the statewide Language Interpreter Center located in Anchorage; through Language Line Services, a national telephonic interpreter service; and with court-certified and court-credentialed interpreters from other state courts. Alaska has two resident court-certified Spanish interpreters, with several others working toward certification. Because court interpretation demands knowledge of specialized legal and judicial language and procedures, achieving certification as an interpreter requires lengthy training.

The court system also provides sign language interpreters for cases in which there is a deaf or hard-of-hearing participant. These interpreters are certified through the Registry of Interpreters for the Deaf (RID) — a national certification entity.

As the need for interpreters in many different languages has grown throughout the entire country, state courts have created a network of resources for locating trained court interpreters who can provide services to Alaska in-person,

		By case type					
Language	Number of requests	Language	Number of requests	Language	Number of requests	Case type	Number of requests
Spanish	271	Albanian	4	Ukrainian	2	Criminal	300
Tagalog	61	Amharic	4	Uzbek	2	Civil	284
Korean	60	French	4	Burmese	1	Minor offense	47
Russian	60	Cambodian	3	Cantonese	1	CINA cases	37
Hmong	38	Cebuano	3	Czech	1	Probate	19
Samoan	38	Japanese	3	Finnish	1	Delinquency	14
Yup'ik	34	Tigrinya	3	German	1	Small claims	9
Somali	29	Tongan	3	Hausa	1	Training	3
Laotian	24	Dinka	2	Inupiat	1	Translation	3
Arabic	22	Indonesian	2	Mien	1	No case type	43
Mandarin	16	Nepali	2	Moldavan	1		
Thai	16	Nuer	2	Serbian	1	Total	759
Vietnamese	16	Romanian	2	Swahili	1		
Ilocano	9	Slovak	2	Tagrinya	1		
Polish	7	Sudanese Arabic	2	Visayan	1		
				Total	759		



Wind turbines, Selawik (Second Judicial District)

telephonically, or through video remote technology, depending on the complexity of the case.

The growing availability and refinement of video exchanges has also enhanced the Alaska Court System's ability to provide interpretation to remote court locations. Use of video technology enables the smaller, more isolated court locations to receive the same quality of interpretation available in the larger communities. In addition, the National Center for State Courts is developing a specialized video capacity that will provide court-trained interpreters for rarer languages — for example, Nuer and Somali — to courts across



Arctic Alpine forget-me-not, Bering Land Bridge National Preserve (Second Judicial District)

the country, including in Alaska.

The court system provides language assistance to customers at the front counter using telephonic interpreter services and trained bilingual employees known as Language Assistants. Currently, the Language Assistants represent seven spoken languages plus American Sign Language (ASL).

\* \* \*

Interpretation in Alaska Native languages, particularly Yup'ik, received special attention in FY 2015. The court began work on a new arraignment rights video in Yup'ik for use in criminal cases. The video will be available early in 2016. (An older video is currently in use.) Court administrators are also working with two Yup'ik-speaking specialists to build a Yup'ik-English legal glossary that will help to build a standard vocabulary for Yup'ik interpreters for court and other legal situations. In addition, a Bethel court employee began training to become a professional courtroom interpreter in Yup'ik.

#### **Relations with Tribal Courts**

The court system is continuing to work with tribal courts and other village entities to improve the administration of justice at the local level in rural Native communities. The court system rec-

We need to weave a stronger role for local dispute mechanisms, including tribal courts, into the fabric of our state's justice system. Today, this goal is more important than ever as the state system endeavors to do more with less, and the use of local dispute mechanisms when appropriate presents an opportunity for significant cost savings.

— Chief Justice Dana A. Fabe, State of the Judiciary, Feb. 11, 2015 ognizes that addressing problems at the village level as immediately as possible is often the best way to handle cases, particularly those involving juveniles.

Following changes in both criminal and delinquency rules that support greater involvement in restorative justice programs, the court has developed formal frame-

works with several tribes for local participation in sentencing decisions. In Kodiak and Sand Point, agreements to refer certain types of criminal cases to tribal restorative justice programs are now in place; and District Courts in Sitka, Kenai, and Cordova now will work with tribal courts in those communities to divert minor consuming alcohol cases to tribal programs. The court system is also discussing similar plans with tribes in other communities.

Also during FY 2015 the court system modified its Child in Need of Aid (CINA) rules to set forth procedures for the registration, confirmation, and enforcement of tribal court orders from child custody proceedings held under the Indian Child Welfare Act.

In another joint court system and tribal project, the Kenaitze Tribe in Kenai and state court judges are working together to establish a dual-jurisdiction wellness court. The project, which is still in the planning stages, is receiving technical guidance from the U.S. Bureau of Justice Assistance. This therapeutic court will focus on felony defendants with substance abuse problems in cases where CINA or custody issues are also involved, as well as on younger first-time felony offenders. State and tribal judges will jointly preside over hearings.



Fishing vessel along the Mendenhall River (First Judicial District)

# **Court Employee Developments**

#### **Clerks Conference**

The annual Alaska Clerks Conference took place in Anchorage in May 2015. Judicial officers, senior court administrators, clerks, and a guest speaker provided training and overviews on a spectrum of court responsibilities and issues involving the clerks. Among the topics covered in the various sessions conducted were: the rule of law, due process, equal protection; interdependence and leadership; legal research; ethics; the legislative process and the budget picture; post-judgment accounting; CINA case

management; guardianship, and conservatorship cases; the Americans with Disabilities Act; language services; active shooter preparedness; and personal safety and awareness. There were also sessions on stress management and community outreach.

Nearly fifty clerks of court, rural court training assistants, and area court administrators from throughout the state attended the four-day conference. It was held in the Snowden Training Center in Anchorage.



Rainforest, Douglas Island (First Judicial District)

### **Employee Advisory Committee**

The Employee Advisory Committee (EAC), established in 2000, is a channel for communication between senior court administrators and court employees. The committee meets periodically throughout the year with the administrative director of the court system and other administrators to discuss workplace issues. Its members represent all four judicial districts. They are selected by their peers and serve two-year terms. They provide senior administrators with vital information on concerns that arise in dayto-day work in the trial courts and with customer service. Since in their daily work court employees are often meeting with other government employees as well as with the general public, their perceptions help with cross-agency issues as well as internal court considerations. Committee members raise questions, make suggestions, and help to identify employee concerns and training needs, and they carry information from the administration to their co-workers at court

locations throughout the state.

In FY 2015 the EAC received regular briefings on the state budget situation and its implications for court system operations and were asked to gather ideas from their co-workers on ways to reduce expenditures while maintaining the quality of court services.

Employee concerns regarding benefits are regularly an important topic for discussion by the EAC. In response to suggestions from the committee, in 2010 the court administration established a Health Care Advocacy program. Senior staff attorneys serve as advocates to help employees understand and navigate their medical insurance and health care benefits. The advocates have assisted with solving complicated insurance issues. In FY15, the Health Care Advocates periodically briefed the EAC to clarify benefit changes and procedures. Members of the committee then report back to other employees in their particular court location.



Salmon Creek Trail, Juneau (First Judicial District)

### **Employee Awards**

The Customer Service Awards recognize employees who have demonstrated exemplary communication skills, excellence in teamwork, projected a professional image, and assisted in fulfilling the mission of the Alaska Court System. Awards are presented for service to both internal and external customers.

#### Customer Service — Internal Customers

Michael Hendricks, Deputy Clerk of Court, Anchorage

Kim Wood, Administrative Assistant, Fairbanks

## Customer Service — External Customers

Kimberly Barron, Deputy Clerk of Court, Kotzebue Merri Duby, Deputy Clerk of Court, Kenai James Kwon, Clerk of Court, Kotzebue Joy Mendenhall, Deputy Clerk of Court, Kotzebue

Paul Shapiro, Deputy Clerk of Court, Juneau

The Employee Achievement Award recognizes employees who have initiated improvements, timesaving techniques, or other changes that increase efficiency.

### Employee Achievement Awards

Connie Budahl, Payroll Supervisor, Anchorage Denise Bruneau, Human Resources Generalist, Anchorage



Shishaldin Volcano, Aleutian Islands (Third Judicial District)

# **Civic Education and Court System Outreach**

Judicial officers and administrative employees of the Alaska Court regularly participate in community activities designed to deepen public understanding of the work of the judicial branch and contribute to the effectiveness of the justice system as a whole. Several programs undertaken in FY15 deserve special note.

## **Supreme Court LIVE**

Since 2010 the Alaska Supreme Court has arranged to hear oral arguments in actual cases at various high schools around the state as a way of making the work of the court system more immediate to young students. In advance of the hearings volunteer attorneys from the community provide students with an overview of the court process and introduce them to the specific legal issues raised in the cases being argued.

In FY 2015 the court heard arguments at Ketchikan High School in the case *State of* 

Alaska, Patrick Galvin, Comm. et al v. Central Council of Tlingit and Haida Indian Tribes (Supreme Court No. S-14935). Around 800 students and teachers attended the hearing, which was followed by a discussion open to the audience.

The Supreme Court LIVE sessions are also broadcast through KTOO's Gavel-to-Gavel program, with the background educational materials for each case available on the court system's website.



Tongass National Forest (First Judicial District)

#### **Color of Justice**

Color of Justice is an education program founded by the National Association of Women Judges to encourage members of minority groups and women to consider careers as lawyers and judges. In autumn 2014, students from Mt Edgecumbe High School in Sitka, who come from communities throughout the state, and other Sitka students participated in a two-

day conference designed to introduce them to opportunities for law-related careers. Professors from law schools in the Pacific Northwest joined Alaska judges and attorneys in leading workshops and other activities on the nature of work in the legal and judicial arena. Former Mt. Edgecumbe students who are now pursuing careers in law also participated.

#### **Law Day**

2015 marked 800 years since the signing of the Magna Carta in England. Since this document is commonly recognized as one of the most important in the history of the rule of law, it was given special prominence in the celebration of 2015 Law Day, May 1. Throughout the state local courts participated in a variety of activities that focused on the importance of the rule of law as embodied in the Magna Carta, including visits to schools, speeches and other presentations.

#### "Justice for All" Art Contest

Each year the Alaska Court System sponsors an art contest open to students from kindergarten through eighth grade. In FY15 contestants submitted artworks answering the question "Fairness, diversity, equality: Our justice system depends on them. What do they mean to you?"

Entries were grouped by the grade levels of the contestants. Representatives from the court system and the Alaska Bar Association selected the winners. The winning pictures have been used in court public education posters distributed throughout the state.



Poster titled "This picture is the Alaskan Moose of Justice" — first place winner in K–4 category of the 2015 "Justice for All" art contest. Artist Ian Smith, Delta Junction, with Judge Michael P. McConahy.

#### Success Inside and Out

In FY 2015 the court system again presented the Success Inside and Out conferences in collaboration with the Department of Corrections. The day-long conferences, which were held in autumn 2014 in Anchorage and spring 2015 in Juneau, provide guidance to prison inmates who will be reentering the community within a year. The Anchorage conference focuses on women inmates at Hiland Mountain Correctional Center, while the Juneau program is aimed at both women and men at the Lemon Creek Center.

The Success program seeks to help inmates with the challenges of the transition back into the wider community. Professionals from various arenas conduct sessions on how to navigate possibly difficult areas — addictions and mental health issues; probation and parole; housing; health; banking; legal services; employment; education; and family. The program also draws upon the experiences of former inmates who have made successful transitions.

Recognizing that inmates will be returning to rural and urban communities all over the state, conference planners design the program to address the different resources and situations found in villages and cities.

Success Inside and Out has been offered annually in Anchorage since 2006 and in Juneau for eight years.

#### **Bench-Press**

In June 2015, the court system sponsored a bench-press conference for members of the media. Participating judges covered points in criminal procedure that would be particularly helpful to reporters in understanding criminal cases: arraignments, bail, indictments, plea agreements, and sentencing. The specialized nature of the various therapeutic courts was also

explained. Court administrators discussed the types and number of case filings throughout the state.

The court offers these bench-press sessions on an occasional basis to develop media understanding of court operations. Reporters from both print and broadcast outlets attended the June presentation.



Tanana River bridge at Big Delta, Richardson Highway (Fourth Judicial District)

# **Developments in Technology**

#### E-Filing — Lynx



Canadian Lynx (Third Judicial District)

The court system is continuing its transition to an electronic document management system that will replace paper case files. Files will be handled electronically. They will progress through the system automatically based on rules built into the system. Complete implementation of this project, which is entitled Lynx, will require several years, with the software being tailored to the specific needs of Alaska's courts.

The planning for implementation of the system has involved working with other agencies on computer system interfaces to ensure the ability of one agency to transmit information to another without compromising the integrity of either system. This will be achieved through

standards-based global reference data exchange architecture.

In FY 2015, the court system conducted successful tests of the new software in Anchorage, Kenai, and Kotzebue. This testing focused on civil protective order filings. These three sites were chosen because they present a cross-section of

the types of issues encountered in data system management in the state as a whole.

In addition the Municipality of Anchorage and the court system are moving forward with testing the electronic So we are probably more mindful than ever of the adage that change is the only constant. And that keeping up with change is what we do, and have always done.

— Chief Justice Dana A. Fabe, State of the Judiciary, Feb. 11, 2015

transmission of charging data for misdemeanors.

In the next phase of the rollout, the Lynx project will concentrate on filings in minor offense cases. Such cases form a significant portion of the court system workload.

All the servers needed to host the database, applications, and documents associated with e-filing are now in place, along with the initial software load and setup. The court will continue to add components to the infrastructure as necessary to insure a high level of availability and redundancy.



Copper River Delta (Third Judicial District)

#### **Court System Website**

The website continues to be one of the main channels through which the Alaska Court System can reach all state residents in need of its services. In FY 2105, work continued on the renovation of the site.

The home page is often the first point of contact that an individual has with the court system. In FY15, this page registered close to 110,000 unique page views each month. Most people go to the website to check trial court cases on Court View. The pages of the Family Law Self-Help Center, the law library, and those associated with the work of the trial courts are among the most frequently visited within the court's site.

Also in FY 2015, under a new Supreme Court order, the website became available for publishing legal notices for cases in which public notification is required—such as change of name cases. Over 2,000 such notices were posted. Making the site available in this way saves the cost and time previously needed for publishing the notice in a newspaper.

The website also includes photographs of some of the art works held in court locations around the state as part of the state's Percent for Art in Public Places program. Presenting them on the website makes it possible for a wider audience to appreciate these public holdings.



# Video Technology

The size of Alaska has long made using video a practical approach for certain court tasks. With the increasing availability of low-cost video-conferencing software, such as VSee, the court system can now better connect its locations and bring necessary services to more isolated communities, with savings in travel costs

and staff time. By permitting people from more court locations to participate in discussions and training, the technology broadens the impact of talent and ideas. The use of video software has also made providing language interpreters for trials and other proceedings much more efficient.

# **Court System Facilities**

The remodeling of the Boney Courthouse in Anchorage was completed during FY15. The renovation encompassed the entire building. Some of the most important modifications involved strengthening security and safety features of the building, which was originally constructed in the early 1970s. The main entrance to the building shifted from K Street to Fourth Avenue on the plaza, and the main lobby and public spaces on all floors were renovated. A new mezzanine level with a balcony now provides dedicated space for grand juries. Law library facilities were modernized; courtrooms, jury rooms, and public restrooms were refurbished, and windows were added, along with modifications to structural supports.

Improvements and modifications to other court facilities throughout the state also took place in FY15, many involving security upgrades. The Judicial Services area in the Palmer Courthouse was expanded to allow better supervision of prisoners. A security upgrade project for the Kenai

Courthouse began, along with minor security modifications in court facilities in Ketchikan, Nome, Fairbanks, Kotzebue, and Kodiak.

Work continued on leased space in



Calendar boards in Boney Courthouse lobby (Third Judicial District)

Dillingham and Galena, with completion scheduled for FY 16. In addition, initial work began for a new facility in Klawock, where the Craig court will move when it is completed.


The court system itself owns seven buildings—the Nesbett Courthouse, the Snowden Administrative Building, two other smaller buildings in Anchorage, and the courthouses in Fairbanks, Palmer, and Kenai. It occupies space in eleven other government buildings, and it leases space in twenty-six buildings from municipalities, Native corporations, and private landlords.



Boney Courthouse lobby, Anchorage (Third Judicial District)

# **Budgetary Overview**

Figure B. Alaska Court System Budget within State of Alaska FY15 Operating Budget



FY15 State of Alaska Operating Budget by Agency

Agency	Amount	Percentage of budget
Alaska Court System*	\$115,676,900	1.4 %
Alaska Legislature	\$77,360,100	0.9
Department of Administration	\$348,183,500	4.1
Department of Commerce, Community and Economic Development	\$212,912,800	2.5
Department of Corrections	\$333,040,500	3.9
Department of Education and Early Development	\$1,698,061,900	20.1
Department of Environmental Conservation	\$87,330,800	1.0
Department of Fish and Game	\$215,272,600	2.5
Department of Health and Social Services	\$2,690,553,500	31.8
Department of Labor and Workforce Development	\$185,086,300	2.2
Department of Law	\$93,401,400	1.1
Department of Military and Veteran Affairs	\$60,337,700	0.7
Department of Natural Resources	\$176,912,900	2.1
Department of Public Safety	\$206,438,800	2.4
Department of Revenue	\$376,050,900	4.4
Department of Transportation and Public Facilities	\$629,036,800	7.4
Office of the Governor	\$32,748,900	0.4
University of Alaska	\$924,865,100	10.9
Total	\$8,463,271,400	100.0 %

<sup>\*</sup> Alaska Court System budget figure includes Alaska Judicial Council and Alaska Commission on Judicial Conduct.

Source of data: Alaska Legislative Finance Division, 2014 Legislature — Operating Budget: Agency Summary, http://www.legfin.state.ak.us/BudgetReports/LY2014/Operating/Enacted/2015-AgencySummary.pdf

Other justice agencies \$685,208,400 85.6%

Alaska Court System \$115,676,900

Figure C. Alaska Court System Budget in Total Justice-Related Operating Budget, FY15

FY15 Alaska Justice Agencies Operating Budgets

		Percentage of
Agency	Amount	budget
Alaska Court System*	\$115,676,900	14.4 %
Department of Corrections	\$333,040,500	41.6
Department of Law	\$93,401,400	11.7
Department of Public Safety	\$206,438,800	25.8
Public Defender Agency	\$26,937,000	3.4
Office of Public Advocacy	\$25,390,700	3.2
Total	\$800,885,300	100.0 %

<sup>\*</sup> Alaska Court System budget figure includes Alaska Judicial Council and Alaska Commission on Judicial Conduct.

Source of data: Alaska Legislative Finance Division, 2014 Legislature — Operating Budget: Agency Summary, http://www.legfin.state.ak.us/BudgetReports/LY2014/Operating/Enacted/2015-AgencySummary.pdf; 2014 Legislature — Operating Budget: Transaction Detail (Department of Administration), http://www.legfin.state.ak.us/BudgetReports/LY2014/Operating/Enacted/2015-AgencySummary.pdf



Delta Wild and Scenic River Watershed (Fourth Judicial District)



Caribou, Gates of the Arctic National Park and Preserve (Second Judicial District)



Muskeg along the Dalton Highway (Second Judicial District)

# Judges and Court Administrative Staff: July 1, 2014 – June 30, 2015

# **Alaska Supreme Court**

Chief Justice Dana Fabe has served three terms as chief justice of the Alaska Supreme Court, from 2000-2003; 2006-2009; and 2012–2015. She is the second justice in the court's history to serve three terms. Appointed to the Supreme Court in 1996, she is the first woman to serve on the court and as chief justice. She clerked for Justice Edmond W. Burke of the Alaska Supreme Court in 1976-1977; served as a staff attorney for the Alaska Public Defender Agency from 1977-1981; and served as chief public defender for Alaska from 1981–1988, by appointment of the governor. In 1988, she was appointed to the Superior Court in Anchorage where she served as deputy presiding judge and training judge. She cochairs the Alaska Fairness and Access Commission and is chair of its Fairness, Diversity, and Equality Committee. She serves as co-chair of the Advisory Committee of the Center for Judicial Ethics at the National Center for State Courts. She has served on the board of directors and twice as second vice-president of the Conference of Chief Justices. She is a past president of the National Association of



Chief Justice Dana A. Fabe Appointed 1996

Women Judges (NAWJ) and founded Success Inside and Out, an NAWJ reentry program for women prisoners, as well as Mentor Jet, an NAWJ mentoring program for students on careers in law. Justice Fabe is the recipient of the 2012 Distinguished Service Award from the National Center for State Courts, the 2012 Justice Vaino Spencer Leadership Award from the National Association of Women Judges. She was named a Woman of Achievement by the YWCA in 2002. She is a Life Fellow of the American Bar Foundation and a sustaining elected member of the American Law Institute. She received her B.A. from Cornell University and her J.D. from Northeastern University School of Law. She is married to Randall Simpson; the couple has a daughter.



Justice Craig Stowers Appointed 2009

Justice Craig Stowers was appointed to the Alaska Supreme Court by Governor Sean Parnell in 2009 and was elected to serve as chief justice beginning in July 2015. He was raised in Yorktown, Virginia. He majored in biology and received a bachelor's degree with honors from Blackburn College in 1975. He was a park ranger at Colonial National Historical Park and transferred to Mount McKinley National Park in 1977, where he worked first as the East District Naturalist and then as the West District Ranger. Justice Stowers earned his J.D. in 1985 from the University of California Davis School of Law (Order of the Coif). While in law school, he was employed for two years by Professor Daniel Fessler and the Alaska Code Revision Commission to research and prepare drafts of what became the Alaska Corporations Code, the Alaska Nonprofit Corporation Act, and the official commentary to those acts. He served as a judicial law clerk for Judge Robert Boochever of the United States Court of Appeals for the Ninth Circuit in Juneau and clerked for Justice

Warren Matthews of the Alaska Supreme Court in Anchorage. He was a partner with Atkinson, Conway & Gagnon and subsequently co-founded the Anchorage-Fairbanks law firm, Clapp, Peterson & Stowers. His law practice included trial practice, medical and attorney malpractice defense, business and insurance law, and complex civil litigation. Justice Stowers was appointed to the Alaska Superior Court in Anchorage in 2004. During his legal and judicial career, he has served on various Alaska Bar Association committees, including the Law Examiners Committee, and various Alaska Supreme Court committees, including chairing the Child In Need of Aid Rules Committee and the Alaska Court System Security Committee. He is also a member of the Appellate Rules and the Continuing Judicial Education Committees. Justice Stowers is a Commissioner on the National Conference of Commissioners on Uniform State Laws and a Fellow of the American Bar Foundation. He also has served on several nonprofit corporation boards, including terms as board president of the Alaska National History Association (now known as Alaska Geographic) and board president of Christian Health Associates. He is married to Monique Stowers.



Justice Daniel E. Winfree Appointed 2007

**Justice Daniel E. Winfree** was appointed to the Alaska Supreme Court in November 2007. Born in the Territory of Alaska, he is a third generation Fairbanksan. Between 1975-1978, he was a truck driver and warehouseman, working on the construction of the trans-Alaska pipeline and related projects on the North Slope, in pipeline camps, and at Prudhoe Bay. Justice Winfree earned a B.S. in Finance from the University of Oregon in 1977 and earned M.B.A. and J.D. degrees from the University of California Berkeley in 1981. He was admitted to the Alaska bar in 1982 and spent twenty-five years in private practice in Anchorage, Valdez, and Fairbanks, working with large and small firms and as a sole practitioner. Justice Winfree served on the Alaska Bar Association's Board of Governors for nine years, including as president in 1994-1995, with related service as president of the Western States Bar Conference in 1997–1998. He also served a term on the Alaska Bar Association's Ethics Committee and several terms on its Fee Arbitration Committee. The Alaska Bar Association presented him with its Distinguished Service Award in


2007. After his final term on the Board of Governors, he joined the Board of Trustees of the Alaska Bar Foundation and served as its president for two years. Justice Winfree is married to another Fairbanks-born, third-generation Alaskan, Cathleen Ringstad Winfree. They have two children.

Justice Peter J. Maassen was appointed to the Alaska Supreme Court in August 2012. Born and raised in Michigan, Justice Maassen received a B.A. from Hope College in 1977 and a J.D. from the University of Michigan in 1980. Other than a two-year stint in Washington, D.C., where he worked in the General Counsel's Office of the U.S. Department of Commerce and then for a private firm with a federal administrative practice, Justice Maassen spent most of his 30-year career in private practice in Anchorage. He was a partner of Burr, Pease & Kurtz, P.C. In 1994 he became a founding member of Ingaldson, Maassen & Fitzgerald, P.C. His civil litigation practice was varied and included many appeals. From 1994–2000 he served as editor-in-chief of the Alaska Bar Rag, the official publication of the Alaska Bar Association, and he was Alaska editor of the American Bar Association's Survey of State Class Action Law in 2003 and 2004. In 2006 he received the Professionalism Award from the Alaska Bar Association's Board of Governors. He was a member of the Board of Governors from 2009–2012, serving as treasurer, president-elect, and



Justice Peter J. Maassen Appointed 2012

discipline liaison. He continues to serve on the board of the Anchorage Youth Court, an alternative, peer-driven justice system for young offenders. He is a Fellow of the American Bar Foundation. He was a long-time member of the Supreme Court's Civil Pattern Jury Instruction Committee and now chairs the Supreme Court's Access to Justice Committee and its Judicial Conference Planning Committee. He is married to Kay Gouwens; the couple has a daughter, Lillian.



Justice Joel H. Bolger Appointed 2013

Justice Joel H. Bolger was appointed to the Alaska Supreme Court in January 2013. Born and raised in Iowa, he received a B.S. in Economics from the University of Iowa in 1976 and a J.D. in 1978. He came to Alaska as a VISTA attorney with Alaska Legal Services Corporation (ALSC) in Dillingham and later became the supervising attorney for ALSC in Kodiak. Justice Bolger served as an assistant public defender in Barrow and then returned to Kodiak to join the firm of Jamin Ebell Bolger & Gentry. He worked as a private attorney from 1982-1997. He served on the Board of Directors for ALSC from 1984–1987. Justice Bolger was appointed to the District Court in Valdez in 1997; to Superior Court in Kodiak in 2003; and to the Alaska Court of Appeals in 2008. He serves as co-chair of the Criminal Justice Working Group and has also served on the Judicial Conference Planning Committee; the Appellate Rules Committee; the Criminal Pattern Jury Instructions Committee; the Fairness, Diversity, and Equality Committee; the Family Law Rules Committee; the Child Support Review Committee; the Alaska Bar

Association Continuing Legal Education and Convention Steering Committees, as a magistrate training judge; and as an alternate on the Three-Judge Sentencing Panel. Justice Bolger is married to Cheryl Bolger; they have two children, Stephanie and Jackson.

### **Statewide Court Administration**



Christine Johnson Administrative Director

Christine Johnson became Administrative Director of the Alaska Court System in 2009. She was Deputy Director of Operations 2000–2009 and Court Rules Attorney 1990–2000. She received a B.A. in 1979 from Bryn Mawr College in Pennsylvania and a J.D. cum laude in 1986 from the University of Michigan Law School, where she served as executive editor of the *Yearbook of International Legal Studies*. She also studied at the Princeton Theological Seminary. She was in private practice with Davis Wright and Jones in Anchorage 1986–1989 and worked with the House Research Agency, Alaska Legislature 1979–1983.



**Doug Wooliver**Deputy Administrative Director

**Doug Wooliver** was appointed Deputy Administrative Director in July 2011 and has served the Alaska Court System since 1995. Prior to his appointment as deputy director he served as the court system's administrative attorney. Since 1997 he has also served as a liaison between the Alaska Court System and the Alaska Legislature. In 1993 and 1994 he served as legal counsel to the House Majority Caucus in the Alaska Legislature. He has a Bachelor of Arts in Psychology from the University of Northern Colorado (1981) and a J.D. from the University of Washington (1992).

# **Court of Appeals**



Chief Judge David Mannheimer Appointed 1990



Judge Marjorie K. Allard Appointed 2012



Judge Douglas H. Kossler Appointed 2013

# **Clerk of the Appellate Courts**



Marilyn May Clerk of the Appellate Courts Appointed 1998

### **Trial Courts**

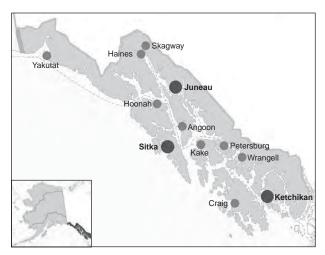
#### **First Judicial District**



Presiding Judge Trevor N. Stephens Ketchikan Superior Court Appointed 2000



Neil Nesheim Area Court Administrator First Judicial District



With twelve court locations, the First Judicial District stretches more than 500 miles along the Southeast Alaska panhandle. Superior Court judges, District Court judges, and magistrate judges serve in Juneau and Ketchikan. A Superior Court judge and District Court magistrate judge serve in Sitka. Nine communities—Angoon, Craig, Haines, Hoonah, Kake, Petersburg, Skagway, Wrangell, and Yakutat—are served by resident District Court magistrate judges.

### Superior Court, First Judicial District



Judge William B. Carey Ketchikan Superior Court Appointed 2008



Judge David V. George Sitka Superior Court Appointed 2007



Judge Louis J. Menendez
Juneau Superior Court
Appointed 2011



Judge Philip M. Pallenberg
Juneau Superior Court
Appointed 2007

## District Court, First Judicial District



Judge Keith B. Levy Juneau District Court Appointed 2005



Judge Kevin G. Miller Ketchikan District Court Appointed 1999



Judge Thomas G. Nave Juneau District Court Appointed 2010

# Magistrate Judges, First Judicial District



Magistrate Judge Desiree Burrell Petersburg Appointed 2011



Magistrate Judge Kay Clark Craig Appointed 2004



Magistrate Judge James Curtain Juneau Appointed 2012



Magistrate Judge Christine P. Ellis Wrangell Appointed 1987



Magistrate Judge Mary Kay Germain Yakutat Appointed 2010, 2013



Magistrate Judge John Hutchins Haines Appointed 2002



Magistrate Judge Elaine Jack Angoon Appointed 2007



Magistrate Judge Mike Jackson Kake Appointed 1990

# Magistrate Judges, First Judicial District (continued)



Magistrate Judge Billie Miller Hoonah Appointed 2014



Magistrate Judge Susan Reed Skagway Appointed 2003



Magistrate Judge Amanda Schulz Ketchikan Appointed 2010

#### **Second Judicial District**



Presiding Judge Paul A. Roetman Kotzebue Superior Court Appointed 2010



Tracey Buie
Area Court Administrator
Second Judicial District



The Second Judicial District begins at the northern end of the Yukon-Kuskokwim Delta and runs north and east along the coasts of the Bering, Chukchi, and Beaufort Seas to the Canadian border. The district's three largest communities are Nome, founded during the gold rush on the banks of Norton Sound; Kotzebue, an ancient arctic trading hub located twenty-nine miles above the Arctic Circle; and Barrow, the northernmost community in the United States. Resident Superior Court judges and District Court magistrate judges serve in each of these communities. A resident District Court magistrate judge also serves in the village of Unalakleet.

# Superior Court, Second Judicial District



Judge Timothy D. Dooley Nome Superior Court Appointed 2013



Judge Angela Greene Barrow Superior Court Appointed 2014



Judge Michael I. Jeffery Barrow Superior Court Appointed 1982, 2008 (retired 2014)

# Magistrate Judges, Second Judicial District



Magistrate Judge Stephan D. Brady Kotzebue Appointed 2010



Magistrate Judge Heidi Ivanoff Unalakleet Appointed 1998



Magistrate Judge Robert D. Lewis Nome Appointed 2014



Magistrate Judge David Roghair Barrow Appointed 2010



Magistrate Judge Mary N. Treiber Barrow Appointed 2006 (retired 2014)

#### Not pictured:

Magistrate Judge Brooke Alowa Nome Appointed 2010 (retired 2014)

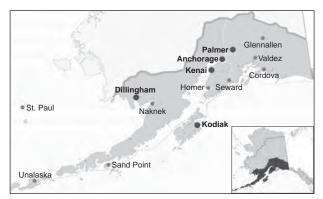
#### **Third Judicial District**



Presiding Judge William F. Morse Anchorage Superior Court Appointed 2002



Carol McAllen
Area Court Administrator
Third Judicial District



The Third Judicial District covers Southcentral Alaska, the southern region of Southwest Alaska, the Aleutian Chain, and the Pribilof Islands. It extends from the Canadian border nearly to the Russian Far East. The district includes fourteen

court sites, ranging in size from single magistrate judge locations to the Anchorage court site, which alone handles almost half the workload of the statewide court system. Both Superior Court and District Court judges serve in Anchorage, Kenai, and Palmer; and Superior Court judges serve in Dillingham and Kodiak. Resident magistrate judges also serve in each of these communities. District Court judges are located in Homer and Valdez; and District Courts served by resident magistrate judges are located in Cordova, Glenallen, Naknek, Seward, and Unalaska. Itinerant court sites served by judicial officers from other communities are maintained in Sand Point and St. Paul.

#### Superior Court, Third Judicial District



Judge Eric A. Aarseth Anchorage Superior Court Appointed 2005



Judge Carl J. Bauman Kenai Superior Court Appointed 2007



Judge Steve W. Cole Kodiak Superior Court Appointed 2009



Judge Patricia L. Douglass
Dillingham Superior Court
Appointed 2011

# Superior Court, Third Judicial District (continued)



Judge Catherine M. Easter Anchorage Superior Court Appointed 2012



Judge Andrew Guidi Anchorage Superior Court Appointed 2010



Judge Gregory L. Heath Palmer Superior Court Appointed 2009



Judge Charles T. Huguelet Kenai Superior Court Appointed 2003




Judge Kari Kristiansen Palmer Superior Court Appointed 2006



Judge Erin B. Marston Anchorage Superior Court Appointed 2012




Judge Patrick J. McKay Anchorage Superior Court Appointed 2005



Judge Gregory A. Miller Anchorage Superior Court Appointed 2011



Judge Anna M. Moran Kenai Superior Court Appointed 2007



Judge Paul E. Olson Anchorage Superior Court Appointed 2012



Judge Frank A. Pfiffner Anchorage Superior Court Appointed 2009



Judge Mark Rindner Anchorage Superior Court Appointed 2000

# Superior Court, Third Judicial District (continued)



Judge Kevin M. Saxby Anchorage Superior Court Appointed 2012



Judge Eric Smith Palmer Superior Court Appointed 1996



Judge Jack W. Smith Anchorage Superior Court Appointed 2006



Judge Michael R. Spaan Anchorage Superior Court Appointed 2006



Judge John Suddock Anchorage Superior Court Appointed 2002



Judge Philip R. Volland Anchorage Superior Court Appointed 2002



Judge Vanessa H. White Palmer Superior Court Appointed 2006



Judge Michael L. Wolverton Anchorage Superior Court Appointed 1996

# District Court, Third Judicial District



Judge Jo-Ann M. Chung Anchorage District Court Appointed 2011



Judge Brian K. Clark Anchorage District Court Appointed 2003



Judge Leslie Dickson Anchorage District Court Appointed 2012



Judge William L. Estelle Palmer District Court Appointed 2003

# District Court, Third Judicial District (continued)




Judge J. Patrick Hanley Anchorage District Court Appointed 2005



Judge Jennifer Stuart Henderson Anchorage District Court Appointed 2012



Judge Sharon A.S. Illsley Kenai District Court Appointed 2007



Judge Gregory J. Motyka Anchorage District Court Appointed 1991



Judge Margaret L. Murphy Homer District Court Appointed 2005



Judge Stephanie Rhoades Anchorage District Court Appointed 1992



Judge Daniel Schally Valdez District Court Appointed 2005



Judge Alex M. Swiderski Anchorage District Court Appointed 2005



Judge David R. Wallace Anchorage District Court Appointed 2009



Judge Pamela S. Washington Anchorage District Court Appointed 2010



Judge John W. Wolfe Palmer District Court Appointed 2004



Judge David L. Zwink
Palmer District Court
Appointed 2010

# Magistrate Judges, Third Judicial District



Magistrate Judge Kay Adams Cordova Appointed 2009



Magistrate Judge David Bauer Anchorage Appointed 2011



Magistrate Judge Sidney Billingslea Anchorage Appointed 2013



Magistrate Judge Carmen Clark Anchorage Appointed 2008 (retired 2015)



Magistrate Judge Suzanne Cole Anchorage Appointed 1997



Magistrate Judge Craig Condie Palmer Appointed 2010



Magistrate Judge Kathleen Doherty Anchorage Appointed 2014



Magistrate Judge John E. (Jack) Duggan Anchorage Appointed 1991 (retired 2015)



Magistrate Judge Martin Fallon Kenai Appointed 2014



Magistrate Judge Michael Franciosi Anchorage Appointed 2014



Magistrate Judge Una Gandbhir Anchorage Appointed 2013



Magistrate Judge Tara Logsdon Anchorage Appointed 2014

# Magistrate Judges, Third Judicial District (continued)



Magistrate Judge Kari McCrea Anchorage Appointed 2015



Magistrate Judge Donna McCready Anchorage Appointed 2013



Magistrate Judge Jane Pearson Unalaska Appointed 2009



Magistrate Judge George Peck Seward Appointed 1976



Magistrate Judge Peter Ramgren Anchorage Appointed 2012



Magistrate Judge Christina Reigh Dillingham Appointed 2014



Magistrate Judge Catherine Rogers Anchorage Appointed 2011



Magistrate Judge Michael Smith Anchorage Appointed 2015



Magistrate Judge James Stanley Anchorage Appointed 2011

# Magistrate Judges, Third Judicial District (continued)



Magistrate Judge Christina Teaford Anchorage Appointed 2008



Magistrate Judge Jennifer Wells Kenai Appointed 1994




Magistrate Judge Dawson Williams Kodiak Appointed 2007

### Not pictured:

Magistrate Judge Danika Swanson Anchorage Appointed 2012 (retired 2014) Magistrate Judge Jean Wilkinson Glennallen Appointed 1990 (retired 2014)

#### **Fourth Judicial District**

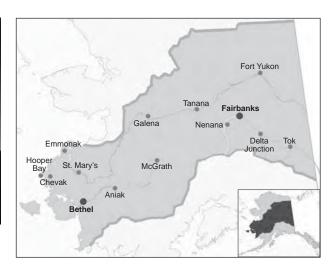


Presiding Judge
Michael A. MacDonald
Fairbanks Superior Court
Appointed 2007




Ronald J. Woods

Area Court Administrator
Fourth Judicial District



The Fourth Judicial District covers Interior Alaska and the northern region of Southwest Alaska. It extends from the Canadian border on the east to the Bering Sea on the west. The vast size of this region makes it the largest state trial court judicial district in the United States. Combined Superior and District Court locations are located in Bethel, at the mouth of the Kuskokwim River, and in Fairbanks, the regional hub of the Interior. Resident Superior Court judges, District Court judges and magistrate judges serve these communities. District Courts served by magistrate judges are located in nine other communities in the region: Aniak, Delta Junction, Emmonak, Ft. Yukon, Galena, Hooper Bay, Nenana, St. Mary's, and Tok. Itinerant court sites served by judicial officers from other communities are maintained in Chevak, McGrath, and Tanana.

## Superior Court, Fourth Judicial District



Judge Douglas L. Blankenship Fairbanks Superior Court Appointed 2006



Judge Bethany Spalding Harbison Fairbanks Superior Court Appointed 2012



Judge Jane F. Kauvar Fairbanks Superior Court Appointed 2013



Judge Paul R. Lyle Fairbanks Superior Court Appointed 2008

# Superior Court, Fourth Judicial District (continued)



Judge Michael P. McConahy Fairbanks Superior Court Appointed 2009



Judge Dwayne W. McConnell Bethel Superior Court Appointed 2012



Judge Charles W. Ray, Jr. Bethel Superior Court Appointed 2012

## District Court, Fourth Judicial District



Judge Matthew Christian Fairbanks District Court Appointed 2013



Judge Patrick S. Hammers Fairbanks District Court Appointed 2009



Judge Nathaniel Peters
Bethel District Court
Appointed 2013



Judge Benjamin A. Seekins Fairbanks District Court Appointed 2012

# Magistrate Judges, Fourth Judicial District



Magistrate Judge
D. Dacho Alexander
Fort Yukon
Appointed 2005



Magistrate Judge Tracy L. Blais Delta Junction Appointed 1985 (retired 2014)



Magistrate Judge Romano D. DiBenedetto Fairbanks Appointed 2012



Magistrate Judge Brian Fisher Nenana Appointed 2005

# Magistrate Judges, Fourth Judicial District (continued)



Magistrate Judge Darlene Johnson-Edwards Emmonak Appointed 2000



Magistrate Judge John McConnaughy Aniak Appointed 2013



Magistrate Judge Christopher McLain Galena Appointed 2008



Magistrate Judge Michael Osborne Hooper Bay Appointed 2015



Magistrate Judge Nancy Phillips St. Mary's Appointed 2007



Magistrate Judge Alicemary Rasley Fairbanks Appointed 1991



Magistrate Judge Nikole V. Schick Fairbanks Appointed 2009



Magistrate Judge Bruce G. Ward Bethel Appointed 2012

#### Not pictured:

Magistrate Judge Lorraine Tomoganuk-Moses Appointed 2014 (retired 2014)

### **FY15 Pro Tem Judges**

Retired justices and judges often continue to serve the state by filling temporary judicial vacancies and helping to manage caseloads. Alaska's senior justices and judges step in to handle trials that would otherwise be delayed. They also conduct settlement conferences for parties who cannot afford private mediation; and they train new judicial officers. Their experience is a valuable asset for the court system.

Elaine M. Andrews Raymond M. Funk

Larry D. Card Donald D. Hopwood

Robert G. Coats Michael I. Jeffery

Dale O. Curda Warren W. Matthews

Beverly Cutler Nancy J. Nolan

Robert L. Eastaugh Randy M. Olsen

Ben Esch Niesje J. Steinkruger

Natalie K. Finn Mark I. Wood

William H. Fuld

# **Clerks of Court and Rural Court Training Assistants**



2015 Statewide Conference of Clerks, Alaska Court System

Susan (Beth) Adams

Anchorage

Natalie Alexie Bethel

Lisa Anderson Valdez

Brandy Boggs Petersburg

Lauren Burnham

Jonie Calhoun Sitka

Raul Calvillo

Fourth Judicial District

Denise Chappell

Kenai **Deirdre Cheek**Kenai

Barbara Cloud Palmer

Suzanne Cowley Kodiak Annalisa DeLozier

Fourth Judicial District

Sandra Dighton Delta Junction

Rebecca Duffy Unalaska

**Jean Ekemo** Aniak

Stacey Hallstrom Ketchikan

Bonnie Hedrick Haines

Sharon Heidersdorf Juneau

> Nycol Jardine Ketchikan

Regina Johnson Bethel

Clayton Jones
First Judicial District

Brodie Kimmel Nome James Kwon Kotzebue

Cynthia Lee Anchorage

Lori Marvin Naknek

Ruth Meier Fairbanks

Debbie Miller Palmer

Tonya O'Connor Dillingham

Carol Peterson

Juneau
Pam Pitka

Galena
Kimberly Rice
Craig

Susan Richmond
Third Judicial District

**Linda Rios** Anchorage Andra Rozentals Fairbanks

Jennifer Sommerville Seward

> Leanna Splinter Wrangell

Samantha Thompson Nenana

> Darcey Tredway Barrow

Sherry Trigg Second Judicial District

> Billy Westlock Emmonak

Linda Woodcock Glennallen

Winifred Xavier St. Mary's



Yellow daisies (Packera sp.), Kobuk Valley National Park (Second Judicial District)



Wetlands along the Kobuk River (Second Judicial District)



Boy Scout Beach, Eagle Beach State Recreation Area (First Judicial District)

# **Table of Statistical Tables and Figures**

Appellate Courts	71
Supreme Court Activity	73
Filings	
Dispositions	
Pending Caseload	73
Time Required for Disposition of Cases	73
Court of Appeals Activity	73
Filings	73
Dispositions	74
Pending Caseload	74
Note for Researchers	74
Alaska Supreme Court	75
Table 1.01. Alaska Supreme Court — Case Filings & Dispositions, FY 2011–2015	75
Table 1.02. Alaska Supreme Court — Motions and Petitions for Rehearing, FY 2011–2015	75
Table 1.03. Alaska Supreme Court — Caseload Summary, FY 2015	75
Table 1.04. Alaska Supreme Court — Dispositions by Manner of Disposition, FY 2015	76
Table 1.05. Alaska Supreme Court — Status of Cases Pending End of Year, FY 2015	
Table 1.06. Alaska Supreme Court — Time to Disposition, FY 2015	77
Alaska Court of Appeals	79
Table 2.01. Alaska Court of Appeals — Case Filings & Dispositions, FY 2011–2015	79
Table 2.02. Alaska Court of Appeals — Motions and Petitions for Rehearing, FY 2011–2015	
Table 2.03. Alaska Court of Appeals — Caseload Summary, FY 2015	79
Table 2.04. Alaska Court of Appeals — Dispositions by Manner of Disposition, FY 2015	80
Table 2.05. Alaska Court of Appeals — Status of Cases Pending End of Year, FY 2015	80
Statewide Trial Courts	81
Trial Court Activity	83
Filings	
Dispositions	
Explanatory Notes	
Felony Filings	
Criminal Case Categorization	83
Reopened Cases	
Civil Protective Order Cases	
Note for Researchers	
Table 3.01. Total Statewide Trial Court Case Filings FY15	
Superior Court Activity	
Table 4.01. Total Superior Court Case Filings FY13–FY15	
Table 4.02. Total Superior Court Case Dispositions FY13–FY15	
Figure 4.01. Superior Court Filing and Disposition Trends FY13–FY15	
Table 4.03. Superior Court Clearance Rates FY14–FY15	92

Table 4.04. Superior Court Filings by Case Type FY15  Figure 4.02. Composition of Superior Court Filings FY15  Figure 4.03. Superior Court Filing Trends by Case Type FY13—FY15  Table 4.05. Superior Court Dispositions by Case Type FY15  Table 4.06. Felony Case Filings FY13—FY15  Table 4.07. Felony Filings by Case Type FY15  Table 4.08. Felony Case Dispositions FY15—  Table 4.09. Felony Case Dispositions FY13—FY15  Table 4.10. Felony Case Dispositions by Manner of Disposition FY15  Table 4.11. Post-judgment Filings: Felony Petitions to Revoke Probation FY13—FY15  Table 4.12. Probate Case Filings FY13—FY15  Table 4.13. Probate Filings by Case Type FY15  Table 4.14. Probate Case Dispositions FY13—FY15  Table 4.15. Domestic Relations Case Filings FY13—FY15  Table 4.16. Domestic Relations Filings by Case Type FY15  Table 4.17. Domestic Relations Case Dispositions FY13—FY15  Table 4.18. Domestic Relations Case Dispositions by Manner of Disposition FY13—FY15  Table 4.20. Superior Court General Civil Case Filings FY13—FY15  Table 4.21. Superior Court General Civil Filings by Case Type FY15  Table 4.22. Superior Court General Civil Case Types FY15  Table 4.23. Superior Court General Civil Case Dispositions FY13—FY15  Table 4.23. Superior Court General Civil Case Dispositions FY13—FY15	949596979899100101102
Figure 4.03. Superior Court Filing Trends by Case Type FY13—FY15	9596979899100101103
Table 4.05. Superior Court Dispositions by Case Type FY15	969899100101102
Table 4.07. Felony Filings by Case Type FY15	98 99 100 101 102
Table 4.08. Felony Case Types FY15	99 100 101 102
Table 4.09. Felony Case Dispositions FY13–FY15  Table 4.10. Felony Case Dispositions by Manner of Disposition FY15  Table 4.11. Post-judgment Filings: Felony Petitions to Revoke Probation FY13–FY15  Table 4.12. Probate Case Filings FY13–FY15  Table 4.13. Probate Filings by Case Type FY15  Table 4.14. Probate Case Dispositions FY13–FY15  Table 4.15. Domestic Relations Case Filings FY13–FY15  Table 4.16. Domestic Relations Filings by Case Type FY15  Table 4.17. Domestic Relations Case Dispositions FY13–FY15  Table 4.18. Domestic Relations Case Dispositions by Manner of Disposition FY15  Table 4.19. Post-judgment Filings: Motions to Modify Custody, Support or Visitation FY13–FY15  Table 4.20. Superior Court General Civil Case Filings FY13–FY15  Table 4.21. Superior Court General Civil Filings by Case Type FY15  Table 4.22. Superior Court General Civil Case Types FY15	100 101 102
Table 4.10. Felony Case Dispositions by Manner of Disposition FY15	101 102 103
Table 4.11. Post-judgment Filings: Felony Petitions to Revoke Probation FY13–FY15	102
Table 4.12. Probate Case Filings FY13–FY15	103
Table 4.13. Probate Filings by Case Type FY15	
Table 4.14. Probate Case Dispositions FY13–FY15	
Table 4.15. Domestic Relations Case Filings FY13–FY15	104
Table 4.16. Domestic Relations Filings by Case Type FY15	
Table 4.17. Domestic Relations Case Dispositions FY13–FY15	
Table 4.18. Domestic Relations Case Dispositions by Manner of Disposition FY15	107
Table 4.19. Post-judgment Filings: Motions to Modify Custody, Support or Visitation FY13–FY15	108
Table 4.20. Superior Court General Civil Case Filings FY13–FY15  Table 4.21. Superior Court General Civil Filings by Case Type FY15  Table 4.22. Superior Court General Civil Case Types FY15	109
Table 4.21. Superior Court General Civil Filings by Case Type FY15	110
Table 4.22. Superior Court General Civil Case Types FY15	111
	112
Table 4.23. Superior Court General Civil Case Dispositions FY13–FY15	
1	114
Table 4.24. Superior Court General Civil Case Dispositions by Manner of Disposition FY15	
Table 4.25. CINA Case Filings FY13–FY15	
Table 4.26. Delinquency Case Filings FY13–FY15	
Table 4.27. CINA and Delinquency Filings by Case Type FY15	118
District Court Activity	119
Table 5.01. Total District Court Case Filings FY13–FY15	121
Table 5.02. Total District Court Case Dispositions FY13–FY15	
Figure 5.01. District Court Filing and Disposition Trends FY13–FY15	
Table 5.03. District Court Clearance Rates FY14–FY15	124
Table 5.04. District Court Filings by Case Type FY15	125
Figure 5.02. Composition of District Court Case Filings FY15	126
Figure 5.03. District Court Filing Trends by Case Type FY13–FY15	127
Table 5.05. District Court Dispositions by Case Type FY15	128
Table 5.06. District Court Non-Minor Offense Case Filings FY13–FY15	129
Table 5.07. District Court Non-Minor Offense Case Dispositions FY13-FY15	130
Table 5.08. Misdemeanor Case Filings FY13–FY15	131
Table 5.09. Misdemeanor Filings by Case Type FY15	132
Table 5.10. Misdemeanor Case Types FY15	133
Table 5.11. Misdemeanor Case Dispositions FY13–FY15	134
Table 5.12. Misdemeanor Case Dispositions by Manner of Disposition FY15	135
Table 5.13. Felony Filings in District Court FY13–FY15	
Table 5.14. Post-judgment Filings: Misdemeanor Petitions to Revoke Probation FY13–FY15	
Table 5.15. Small Claims Case Filings FY13–FY15	
Table 5.16. Small Claims Case Dispositions FY13–FY15	137 138

Table 5.17. Small Claims Case Dispositions by Manner of Disposition FY15	140
Table 5.18. Civil Protective Order Case Filings FY13–FY15	141
Table 5.19. Civil Protective Order Case Dispositions FY13–FY15	142
Table 5.20. District Court General Civil Case Filings FY13–FY15	143
Table 5.21. District Court General Civil Filings by Case Type FY15	144
Table 5.22. District Court General Civil Case Dispositions FY13–FY15	145
Table 5.23. District Court General Civil Case Dispositions by Manner of Disposition FY15	146
Table 5.24. Minor Offense Case Dispositions FY13–FY15	147
Table 5.25. Minor Offense Case Dispositions by Case Type FY15	148
Table 5.26. Minor Offense Case Types FY15	
Other Activity	151
Table 6.01. Population Trends FY15	153
Table 6.02. Distribution of Population, Police and Lawyers FY15	154
Table 6.03. Authorized Judicial Positions FY15	155
Table 6.04. Authorized Non-Judicial Positions FY15	
Table 6.05. Operating Costs FY15	
Table 6.06. Distribution of Population, Costs, Judicial Positions, Filings, and Dispositions FY15	
Table 6.07. Filings per Judicial Position FY15	
Table 6.08. Dispositions per Judicial Position FY15	



Homer Spit, Kachemak Bay (Third Judicial District)



Katmai Crater, Katmai National Park and Preserve (Third Judicial District)



Tracy Arm Fjord (First Judicial District)



Hoonah (First Judicial District)

## **Appellate Courts**

## **Supreme Court Activity**

## **Filings**

During FY 2015, 362 cases were filed in the Supreme Court. The number of appeals filed was down 9 percent from the previous year, while petitions for hearing increased by 5 percent and petitions for review decreased by 32 percent. The category that includes bar matters, federal certification matters, and original applications was down 21 percent from the previous year. For details about filings in various categories of cases from FY 2011 through FY 2015, see page 75.

## **Dispositions**

The Supreme Court disposed of 373 cases in FY 2015, a 17 percent decrease from FY 2014. The court issued 95 full opinions, 40 MO&Js, and 3 published orders. For details about dispositions by case type in FY 2015, see page 76. For comparisons of dispositions by case type from FY 2011 through FY 2015, see page 75.

## **Pending Caseload**

On June 30, 2015, 347 cases were pending, a 2 percent decrease from the end of FY 2014. About 57 percent of these pending cases were at a stage prior to submission to the court (filing pending, awaiting settlement conference, awaiting record or transcripts, awaiting briefs, awaiting argument or conference, or awaiting response to a petition). About ten percent were stayed or were awaiting rehearing or record return prior to closing, and the remaining 33 percent were under advisement (submitted to the court but awaiting circulation of a draft opinion, publication of an opinion, or decision on a petition). For a comparison of cases pending at year's end according to case type from FY 2011 through FY 2015, see page 75. For the status of cases pending at the end of FY 2015 according to case type, see page 76.

## **Time Required for Disposition of Cases**

In 50 percent of appeals decided by opinion or MO&J, the time from submission (usually the date of oral argument or conference on the briefs) to publication of a decision was 3.7 months or less. Fifty percent of petitions, bar matters, and original applications were completed (from opening to closing) in 1.9 months or less. Additional information about time to disposition can be found at page 77.

## **Court of Appeals Activity**

## **Filings**

During FY 2015, 323 cases were filed in the Court of Appeals, an 18 percent decrease from the total filed in FY 2014. Merit appeal filings decreased by 18 percent from the previous year, while sentence appeal filings were up 8 percent. Petition for review and petition for hearing filings decreased by 23 percent, and original application and bail appeal filings were up 50 percent from FY 2014. For a comparison of filings in various case categories from FY 2011 through FY 2015, see page 79.

## **Dispositions**

The Court of Appeals disposed of 300 cases in FY 2015. This was a 39 percent increase from FY 2014. Merit appeal dispositions were up 44 percent, and sentence appeal dispositions increased by 62 percent. Petition dispositions were up 5 percent, and 67 percent more bail appeals and original applications were disposed of in FY 2015 than in FY 2014. The court issued 41 full opinions and 131 memorandum opinions. For details about the types and caseload composition of dispositions in FY 2015, see page 80. For comparisons of dispositions by case type from FY 2011 through FY 2015, see page 79.

## **Pending Caseload**

On June 30, 2015, 744 cases were pending before the Court of Appeals. Sixty-seven percent of these cases were at a stage prior to submission to the court (filing pending, awaiting record, awaiting briefing, awaiting oral argument, or awaiting response to a petition). Four percent were awaiting rehearing or record return prior to closing, and the remaining 29 percent were under advisement (submitted to the court but awaiting circulation of a draft opinion, publication of an opinion, or a decision on a petition). For a comparison of cases pending at year's end according to case type from FY 2011 through FY 2015, see page 79. For the status of cases pending at the end of FY 2015 according to case type, see page 80.

#### **Note for Researchers**

Readers and researchers should be aware that occasional changes in the manner in which cases are reported or recorded by the Alaska Court System may account for some changes over time in case filing totals for specific courts or jurisdictions. While the court system attempts to make the data tables in the annual report as consistent as possible from year to year, care is necessary, especially when discerning trends or making comparisons between time periods.

## **Alaska Supreme Court**

Table 1.01. Alaska Supreme Court — Case Filings & Dispositions, FY 2011–2015

	FY11	FY12	FY13	FY14	FY15
Filings					
Civil appeals	256	202	232	233	213
Petitions for hearing	98	129	90	74	78
Petitions for review	75	70	60	77	52
Bar/original applications	19	27	24	24	19
Total	448	428	406	408	362
Dispositions					
Civil appeals	194	218	228	271	222
Petitions for hearing	93	125	108	71	72
Petitions for review	69	73	46	81	62
Bar/original applications	19	29	17	25	17
Total	375	445	399	448	373
Published					
Full opinions	82	117	103	124	95
Memorandum opinions	21	38	38	42	40
Published orders	2	0	1	5	3
Total	105	155	142	171	138
Pending end-of-year					
Civil appeals	337	323	330	288	281
Petitions for hearing	42	46	27	28	35
Petitions for review	25	25	36	29	19
Bar/original applications	9	5	11	10	12
Total	413	399	404	355	347

Table 1.02. Alaska Supreme Court — Motions and Petitions for Rehearing, FY 2011–2015

	FY11	FY12	FY13	FY14	FY15
Filings					
Petitions for rehearing	19	26	23	39	27
Full court motions	69	73	56	58	77
Individual justice motions	1,298	1,349	1,416	1,459	1,056
Routine (clerk) motions	761	857	856	646	602
Total	2,147	2,305	2,351	2,202	1,762
Dispositions					
Petitions for rehearing	18	26	24	35	14
Full court motions	58	68	59	62	58
Individual justice motions	1,271	1,448	1,354	1,475	1,047
Routine (clerk) motions	741	701	827	609	585
Total	2,088	2,243	2,264	2,181	1,704
Pending end-of-year					
Petitions for rehearing	4	3	1	5	4
Full court motions	8	8	0	0	5
Individual justice motions	60	54	35	64	75
Routine (clerk) motions	14	15	27	50	32
Total	86	80	63	119	116

Table 1.03. Alaska Supreme Court — Caseload Summary, FY 2015

	Civil appeals	Petitions for hearing	Petitions for review	Bar/original applications	Total
Pending beginning of year	288	28	29	10	355
Filings	213	78	52	19	362
Dispositions	222	72	62	17	373
Pending end of year	281	35	19	12	347

Table 1.04. Alaska Supreme Court — Dispositions by Manner of Disposition, FY 2015

				Bar/ original application/ federal	
	Civil	Petitions for	Petitions for	certified	Total all
	appeals	hearing	review	questions	cases
Dispositions by published opinions					
Affirmed	48	2	0	0	50
Reversed or vacated	16	1	6	0	23
Affirmed in part/reversed in part	14	3	1	0	18
Other (remanded, dismissed, etc.)	9	0	0	1	10
Total	87	6	7	1	101
Summary dispositions on merits (memorandum opinions & summary orders)					
Affirmed	39	0	0	0	39
Reversed or vacated	2	0	0	0	2
Affirmed in part/Reversed in part	2	0	0	0	2
Other (remanded, etc.)	3	0	0	0	3
Total	46	0	0	0	46
Petitions/applications granted		1	2	12	15
Total dispositions on merits	133	7	9	13	162
Petition denials/orders not on merits	n/a	55	39	3	97
Dismissals					
Stipulated to or by Appellant	61	4	3	0	68
On Motion of Appellee	4	0	2	0	6
Sua Sponte*	24	6	9	1	40
Total dispositions not on merits	89	65	53	4	211
Total dispositions	222	72	62	17	373

<sup>\*</sup> Sua Sponte means orders issued by the court without motion by a party.

Table 1.05. Alaska Supreme Court — Status of Cases Pending End of Year, FY 2015

	Civil appeals	Petitions for hearing	Petitions for review	Bar/ original application/ federal certified questions	Total all cases
Filing pending	19	6	2	1	28
Awaiting settlement conference	0	0	0	0	0
Awaiting records/transcript	26	0	0	2	28
Awaiting briefs	93	3	1	1	98
Awaiting argument/conference	30	1	2	0	33
Awaiting draft opinion	58	3	1	0	62
Draft opinion circulating	30	3	1	1	35
Awaiting petition response	0	9	2	1	12
Awaiting petition decision	0	8	7	3	18
Awaiting rehearing/record return	14	1	1	2	18
Stayed or remanded	11	1	2	1	15
Total	281	35	19	12	347

Months

Table 1.06. Alaska Supreme Court — Time to Disposition, FY 2015

Appeals decided by opinion or memorandum opinion & judgment (MO&J)\*

Petitions, bar matters, original applications\*\*\*

· · · · · · · · · · · · · · · · · · ·	,				, <u> </u>	•	
	Percentile	Days	Months		Percentile	Days	Months
Pre-submission to Court				File open — file closed	50%	58	1.9
Notice of appeal to record certification	50% 75% 90%	41 58 98	1.4 1.9 3.3	*** This includes all petitic applications closed during			
Record certification to last brief	50% 75% 90%	217 280 368	7.2 9.3 12.3	order or dismissal, except thereafter went through th	those that we	ere grant	ed and
Last brief to submission**	50% 75% 90%	79 111 175	2.6 3.7 5.8				
<b>Subtotal:</b> Number of days/month before submission to the court	50% 75% 90%	350 471 560	11.7 15.7 18.7				
Submission to publication							
Submission to circulation of draft opinion or recommendation	50% 75% 90%	59 130 170	2.0 4.3 5.7				
Circulation of draft opinion or recommendation to publication	50% 75% 90%	43 61 121	1.4 2.0 4.0				
<b>Subtotal:</b> Number of days/months from submission to publication	50% 75% 90%	110 197 285	3.7 6.6 9.5				
Post-publication motions							
Publication to closing	50% 75% 90%	24 36 75	0.8 1.2 2.5				
Total time from open to close							
	50% 75% 90%	530 727 912	17.7 24.2 30.4				

<sup>\*</sup> This includes appeals closed during the FY that resulted in a published opinion or memorandum opinion & judgment; appeals that ended by dismissal or other closure are not included.

 $<sup>^{\</sup>star\star}$  "Submission" is usually the date of oral argument or conference on the case, but can be later in circumstances such as reassignment to a different chamber, or reconference by the court.

## **Alaska Court of Appeals**

Table 2.01. Alaska Court of Appeals — Case Filings & Dispositions, FY 2011–2015

		FY11	FY12	FY13	FY14	FY15
Filings						
Merit appeals	228	189	212	243	297	243
Sentence appeals	143	22	18	24	38	41
Petitions	48	32	31	30	47	36
Original applications	3	6	4	3	2	3
Total	422	249	265	300	384	323
Dispositions*						
Merit appeals	213	198	205	163	153	220
Sentence appeals	142	14	22	13	21	34
Petitions	53	34	27	28	39	41
Original applications	3	7	3	3	3	5
Total	411	253	257	207	216	300
Published						
Full opinions	77	45	47	30	26	41
Memorandum opinions	212	102	140	99	107	131
Total	700	147	187	129	133	172
Pending end-of-year						
Merit appeals	318	411	423	499	642	668
Sentence appeals	124	26	23	36	52	61
Petitions	10	6	10	11	19	13
Original applications	1	1	1	1	1	2
Total	453	444	457	547	714	744

Table 2.02. Alaska Court of Appeals — Motions and Petitions for Rehearing, FY 2011–2015

	<b>5</b> 7744	E)///0	E)///0	=>//	=>/4=
	FY11	FY12	FY13	FY14	FY15
Filings					
Petitions for rehearing	11	13	7	14	22
Full court motions	51	58	43	37	55
Individual judge motions	1,304	1,211	1,431	1,484	1,192
Routine (clerk) motions	677	667	734	753	1,036
Total	2,043	1,949	2,215	2,288	2,305
Dispositions					
Petitions for rehearing	11	13	8	14	14
Full court motions	52	57	47	31	53
Individual judge motions	1,275	1,209	1,386	1,213	1,170
Routine (clerk) motions	659	654	719	1,008	997
Total	1,997	1,933	2,160	2,266	2,234
Pending end-of-year					
Petitions for rehearing	1	1	0	0	8
Full court motions	4	6	1	2	5
Individual judge motions	42	22	23	25	64
Routine (clerk) motions	7	8	13	25	59
Total	54	37	37	52	136

Table 2.03. Alaska Court of Appeals — Caseload Summary, FY 2015

	Merit appeals	Sentence appeals	Petitions	Bail appeals/ original applications	Total
Pending beginning of year	642	52	19	1	714
Filings	243	41	36	3	323
Dispositions	220	34	41	5	300
Pending end of year	669	61	13	1	744

Table 2.04. Alaska Court of Appeals — Dispositions by Manner of Disposition, FY 2015

	Merit	Sentence		Bail appeals/ original	
	appeals	appeals	Petitions	applications	Total
Dispositions by published opinions					
Affirmed	39	1	0	0	40
Reversed or vacated	7	1	4	1	13
Affirmed in part/reversed in part	1	0	0	0	1
Other (remanded, dismissed, etc.)	1	0	0	0	1
Total	48	2	4	1	55
Summary dispositions on merits (memorandum opinions & summary orders)					
Affirmed	86	17	0	0	103
Reversed or vacated	13	2	4	1	20
Affirmed in part/Reversed in part	5	0	0	0	5
Other (remanded, etc.)	5	1	0	1	7
Total	109	20	4	2	135
Petitions/applications granted			4	0	4
Total dispositions on merits	157	22	12	3	194
Petition denials/orders not on merits	0	0	23	1	24
Dismissals					
Stipulated to or by appellant	45	12	1	0	58
On motion of appellee	0	0	0	0	0
Sua Sponte*	18	0	5	1	24
Total dispositions not on merits	63	12	29	2	106
Total dispositions	220	34	41	5	300

<sup>\*</sup> Sua Sponte means orders issued by the court without motion by a party.

Table 2.05. Alaska Court of Appeals — Status of Cases Pending End of Year, FY 2015

	Merit appeals	Sentence appeals	Petitions	Bail appeals/ original applications	Total
Filing pending	14	1	3	1	19
Awaiting records/transcript	22	4	0	0	26
Briefing stage	401	26	0	0	427
Awaiting argument/conference	21	3	0	1	25
Awaiting draft opinion	104	19	5	0	128
Draft opinion circulating	81	5	3	0	89
Awaiting petition response	0	0	1	0	1
Awaiting petition decision	0	0	1	0	1
Awaiting rehearing/record return	21	2	0	0	23
Stayed or remanded	4	1	0	0	5
Total	668	61	13	2	744



Tongass National Forest near Ketchikan (First Judicial District)



Fungi, Eagle Beach State Recreation Area (First Judicial District)

## **Statewide Trial Courts**

## **Trial Court Activity**

## **Filings**

During FY15, 135,324 cases were filed in the trial courts, an increase of 2.5 percent from 132,032 filings in FY14.

The FY15 Superior Court filings were 23,259, an increase of 3 percent from 22,523 filings in FY14. Felony filings remained consistent with FY14. The CINA caseload increased by 37 percent. The probate caseload increased by 6 percent. The delinquency caseload decreased by 3 percent, domestic relations filings decreased by 4 percent, and general civil filings in the Superior Courts decreased by 4 percent.

The FY15 District Court filings were 112,065 — an increase of 2 percent from 109,509 filings in FY14. The general civil caseload in the District Courts remained consistent with the FY14 caseload. Minor Offense filings increased by 7 percent, Small Claims filings increased by 6 percent and Civil Protective Order cases increased by 1 percent. Misdemeanor filings decreased by 8 percent.

## **Dispositions**

The trial courts disposed of 133,637 cases in FY15, an increase of 2 percent over the 131,352 dispositions reported in FY14. To avoid a backlog of cases awaiting disposition, courts aspire to have a clearance rate of 100 percent or higher, meaning that they have cleared (i.e., disposed of) at least as many cases as were filed during the period. The clearance rate for trial court cases was 99 percent in FY15.

#### **Explanatory Notes**

#### Felony Filings

Most felony cases are initiated in District Court and then transferred to Superior Court after indictment by a grand jury or the filing of an information. Since most of the activity in a felony case typically occurs in the Superior Court, felony cases are reported as Superior Court filings regardless of whether they were initiated in District Court or in the Superior Court. A table showing the number of felony cases initiated in the District Court is provided for informational purposes (page 136). To avoid double counting, these filings are not included in the District Court filing totals, but should be considered when evaluating the workload of a District Court.

## Criminal Case Categorization

Criminal cases are categorized based on the most serious charge at filing. For example, if a defendant is charged with a felony and two misdemeanors, the case is counted as a felony. If the felony charge is subsequently reduced to a misdemeanor, the case type does not change; the case is still categorized as a felony for reporting purposes.

## Reopened Cases

The criminal filing statistics in this report include only new case filings and do not include petitions to revoke probation or other proceedings that cause the court to reopen a criminal case. Likewise,

the domestic relations filing statistics include only new case filings and do not include post-judgment motions to modify custody, support or visitation. Because this post-judgment activity significantly impacts the trial court workload, tables showing this activity are provided for informational purposes. The number of petitions to revoke probation in felony and misdemeanor cases can be found on pages 102 and 137. The number of filings of motions to modify custody, support, or visitation can be found on page 110.

#### Civil Protective Order Cases

The Civil Protective Order case group includes petitions for domestic violence, stalking and sexual assault protective orders. These cases may be filed in either District or Superior Court, but District Courts handle the vast majority. Because readers and researchers often want to know the total number of civil protective order cases that were filed, domestic violence, stalking, and sexual assault protective order cases filed in the Superior Court are counted with the District Court cases.

#### **Note for Researchers**

Readers and researchers should be aware that occasional changes in the manner in which cases are reported or recorded by the Alaska Court System may account for some changes over time in case filing totals for specific courts or jurisdictions. While the court system attempts to make the data tables in the annual report as consistent as possible from year to year, care is necessary, especially when discerning trends or making comparisons between time periods.

## **Statewide Trial Courts**

**Table 3.01. Total Statewide Trial Court Case Filings** FY 15

			1				T.	
_	Super	ior Court		Distric	t Court		Т	otal
Court	Filings	% of Superior Court total	Non-minor offense filings	Minor offense filings	Total filings	% of District Court total	Filings	% of statewide total
Anchorage	10,921	47.0%	21,443	15,066	36,509	32.6%	47,430	35.1%
Angoon	4	0.0%	21	9	30	0.0%	34	0.0%
Aniak	89	0.4%	183	24	207	0.2%	296	0.2%
Barrow	295	1.3%	579	156	735	0.7%	1,030	0.8%
Bethel	752	3.2%	1,270	173	1,443	1.3%	2,195	1.6%
Chevak	2	0.0%	0	0	0	0.0%	2	0.0%
Cordova	35	0.2%	123	57	180	0.2%	215	0.2%
Craig	67	0.3%	424	572	996	0.9%	1,063	0.8%
Delta Junction	27	0.1%	127	1,108	1,235	1.1%	1,262	0.9%
Dillingham	179	0.8%	600	247	847	0.8%	1,026	0.8%
Emmonak	52	0.2%	217	6	223	0.2%	275	0.2%
Fairbanks	2,882	12.4%	5,779	6,967	12,746	11.4%	15,628	11.6%
Fort Yukon	21	0.1%	64	4	68	0.1%	89	0.1%
Galena	22	0.1%	77	13	90	0.1%	112	0.1%
Glennallen	66	0.3%	151	584	735	0.7%	801	0.6%
Haines	11	0.0%	110	134	244	0.2%	255	0.2%
Homer	307	1.3%	718	1,710	2,428	2.2%	2,735	2.0%
Hoonah	1	0.0%	67	46	113	0.1%	114	0.1%
Hooper Bay	57	0.2%	354	0	354	0.3%	411	0.3%
Juneau	1,158	5.0%	2,549	3,655	6,204	5.5%	7,362	5.4%
Kake	4	0.0%	24	24	48	0.0%	52	0.0%
Kenai	1,324	5.7%	2,643	6,727	9,370	8.4%	10,694	7.9%
Ketchikan	621	2.7%	1,179	898	2,077	1.8%	2,698	2.0%
Kodiak	308	1.3%	875	1,065	1,940	1.7%	2,248	1.7%
Kotzebue	404	1.7%	814	51	865	0.8%	1,269	0.9%
McGrath	1	0.0%	2	0	2	0.0%	3	0.0%
Naknek	71	0.3%	256	241	497	0.4%	568	0.4%
Nenana	39	0.2%	182	2,267	2,449	2.2%	2,488	1.8%
Nome	362	1.6%	967	399	1,366	1.2%	1,728	1.3%
Palmer	2,381	10.2%	5,472	16,411	21,883	19.5%	24,264	17.9%
Petersburg	83	0.4%	118	123	241	0.2%	324	0.2%
Sand Point	26	0.1%	95	10	105	0.1%	131	0.1%
Seward	140	0.6%	389	2,613	3,002	2.7%	3,142	2.3%
Sitka	242	1.0%	488	268	756	0.7%	998	0.7%
Skagway	1	0.0%	23	24	47	0.0%	48	0.0%
St. Marys	45	0.2%	194	21	215	0.2%	260	0.2%
St. Paul	9	0.0%	33	3	36	0.0%	45	0.0%
Tanana	1	0.0%	0	0	0	0.0%	1	0.0%
Tok	40	0.2%	106	473	579	0.5%	619	0.5%
Unalakleet	39	0.2%	145	4	149	0.1%	188	0.1%
Unalaska	52	0.2%	223	129	352	0.3%	404	0.3%
Valdez	85	0.4%	274	149	423	0.4%	508	0.4%
Wrangell	30	0.1%	131	37	168	0.1%	198	0.2%
Yakutat	3	0.0%	44	64	108	0.1%	111	0.1%
Total	23,259	100.0%	49,533	62,532	112,065	100.0%	135,324	100.0%
1st District	2,225	9.6%	5,178	5,854	11,032	9.8%	13,257	9.8%
2nd District	1,100	4.7%	2,505	610	3,115	2.8%	4,215	3.1%
3rd District	15,904	68.4%	33,295	45,012	78,307	69.9%	94,211	69.6%
4th District	4,030	17.3%	8,555	11,056	19,611	17.5%	23,641	17.5%



Elfin Cove (First Judicial District)



Steese National Conservation Area (Fourth Judicial District)



Marsh Fork, Canning River, North Slope Borough (Second Judicial District)

Table 4.01. Total Superior Court Case Filings FY 13 – FY 15

				Change	
				FY 13	FY 14
Court	FY 13	FY 14	FY 15	to FY 15	to FY 15
Anchorage	11,034	10,670	10,921	-1%	2%
Angoon	5	2	4	N/S	N/S
Aniak	48	45	89	85%	98%
Barrow	326	283	295	-10%	4%
Bethel	633	647	752	19%	16%
Chevak	21	3	2	N/S	N/S
Cordova	53	42	35	-34%	-17%
Craig	107	106	67	-37%	-37%
Delta Junction	36	18	27	-25%	50%
Dillingham	229	196	179	-22%	-9%
Emmonak	42	56	52	24%	-7%
Fairbanks	2,709	2,830	2,882	6%	2%
Fort Yukon	16	20	21	31%	5%
Galena	32	40	22	-31%	-45%
Glennallen	53	71	66	25%	-7%
Haines	10	5	11	N/S	N/S
Homer	348	315	307	-12%	-3%
Hoonah	6	1	1	N/S	N/S
Hooper Bay	36	45	57	58%	27%
Juneau	1,062	1,069	1,158	9%	8%
Kake	1	3	4	N/S	N/S
Kenai	1,155	1,130	1,324	15%	17%
Ketchikan	639	601	621	-3%	3%
Kodiak	312	313	308	-1%	-2%
Kotzebue	337	385	404	20%	5%
McGrath	4	7	1	N/S	N/S
Naknek	68	73	71	4%	-3%
Nenana	30	40	39	30%	-2%
Nome	378	375	362	-4%	-3%
Palmer	2,242	2,337	2,381	6%	2%
Petersburg	63	74	83	32%	12%
Sand Point	49	32	26	-47%	-19%
Seward	92	105	140	52%	33%
Sitka	228	218	242	6%	11%
Skagway	1	2	1	N/S	N/S
St. Mary's	50	64	45	-10%	-30%
St. Paul	21	17	9	N/S	N/S
Tanana	2	9	1	N/S	N/S
Tok	16	14	40	150%	186%
Unalakleet	14	34	39	179%	15%
Unalaska	64	83	52	-19%	-37%
Valdez	91	78	85	-7%	9%
Wrangell	71	58	30	-58%	-48%
Yakutat	6	7	3	N/S	N/S
Total	22,740	22,523	23,259	2%	3%
1st District	2,199	2,146	2,225	1%	4%
2nd District	1,055	1,077	1,100	4%	2%
3rd District	15,811	15,462	15,904	1%	3%
4th District	3,675	3,838	4,030	10%	5%

Table 4.02. Total Superior Court Case Dispositions FY 13 – FY 15

				Change		
				FY 13	FY 14	
ourt	FY 13	FY 14	FY 15	to FY 15	to FY 15	
Anchorage	10,574	10,252	10,229	-3%	0%	
Angoon	7	3	2	N/S	N/S	
Aniak	44	34	71	61%	109%	
Barrow	250	304	335	34%	10%	
Bethel	671	614	732	9%	19%	
Chevak	26	15	3	N/S	N/S	
Cordova	60	43	47	-22%	9%	
Craig	87	86	80	-8%	-7%	
Delta Junction	28	25	25	-11%	0%	
Dillingham	246	189	183	-26%	-3%	
Emmonak	65	38	51	-22%	34%	
Fairbanks	2,526	2,557	2,778	10%	9%	
Fort Yukon	17	22	16	-6%	-27%	
Galena	25	34	29	16%	-15%	
Glennallen	68	58	66	-3%	14%	
Haines	6	6	10	N/S	N/S	
Homer	312	290	282	-10%	-3%	
Hoonah	4	3	2	N/S	N/S	
Hooper Bay	24	29	53	121%	83%	
Juneau	925	1,052	1,105	19%	5%	
Kake	1	0	4	N/S	N/S	
Kenai	1,160	1,108	1,224	6%	10%	
Ketchikan	622	601	625	0%	4%	
Kodiak	257	268	322	25%	20%	
Kotzebue	350	365	359	3%	-2%	
McGrath	10	2	5	N/S	N/S	
Naknek	66	72	67	2%	-7%	
Nenana	31	29	34	10%	17%	
Nome	317	367	329	4%	-10%	
Palmer	2,143	2,062	2,111	-1%	2%	
Petersburg	70	72	71	1%	-1%	
Sand Point	39	43	32	-18%	-26%	
Seward	80	104	103	29%	-1%	
Sitka	214	229	248	16%	8%	
Skagway	2	1	1	N/S	N/S	
St. Mary's	40	50	61	53%	22%	
St. Paul	25	19	10	N/S	N/S	
Tanana	2	3	2	N/S	N/S	
Tok	23	15	29	26%	93%	
Unalakleet	15	21	45	200%	114%	
Unalaska	55	85	66	20%	-22%	
Valdez	70	97	88	26%	-9%	
Wrangell	58	57	48	-17%	-16%	
Yakutat	3	7	40	N/S	N/S	
Total	21,618	21,331	21,987	2%	3%	
1st District	1,999	2,117	2,200	10%	4%	
2nd District	932	1,057	1,068	15%	1%	
3rd District	15,155	14,690	14,830	-2%	1%	
4th District	3,532	3,467	3,889	10%	12%	

25,000 ■ Filings □ Dispositions 23,259 22,740 22,523 21,987 21,618 21,331 20,000 15,000 10,000 5,000 0 FY 13 FY 14 FY 15

Figure 4.01. Superior Court Filing and Disposition Trends FY 13 – FY 15

Table 4.03. Superior Court Clearance Rates FY 14 – FY 15

_	Fili	ngs	Dispo	sitions	Clearand	e rates	
		Change		Change			
Court	FY 15	from FY 14	FY 15	from FY 14	FY 14	FY 15	
-							
Anchorage	10,921	2%	10,229	0%	96%	94%	
Angoon	4	N/S	2	N/S	N/S	N/S	
Aniak	89	98%	71	109%	76%	80%	
Barrow	295	4%	335	10%	107%	114%	
Bethel	752	16%	732	19%	95%	97%	
Chevak	2	N/S	3	N/S	N/S	N/S	
Cordova	35	-17%	47	9%	102%	134%	
Craig	67	-37%	80	-7%	81%	119%	
Delta Junction	27	50%	25	0%	139%	93%	
Dillingham	179	-9%	183	-3%	96%	102%	
Emmonak	52	-7%	51	34%	68%	98%	
Fairbanks	2,882	2%	2,778	9%	90%	96%	
Fort Yukon	21	5%	16	-27%	110%	76%	
Galena	22	-45%	29	-15%	85%	132%	
Glennallen	66	-7%	66	14%	82%	100%	
Haines	11	N/S	10	N/S	N/S	N/S	
Homer	307	-3%	282	-3%	92%	92%	
Hoonah	1	N/S	2	N/S	N/S	N/S	
Hooper Bay	57	27%	53	83%	64%	93%	
Juneau	1,158	8%	1,105	5%	98%	95%	
Kake	4	N/S	4	N/S	N/S	N/S	
Kenai	1,324	17%	1,224	10%	98%	92%	
Ketchikan	621	3%	625	4%	100%	101%	
Kodiak	308	-2%	322	20%	86%	105%	
Kotzebue	404	5%	359	-2%	95%	89%	
McGrath	1	N/S	5	N/S	N/S	N/S	
Naknek	71	-3%	67	-7%	99%	94%	
Nenana	39	-2%	34	17%	73%	87%	
Nome	362	-3%	329	-10%	98%	91%	
Palmer	2,381	2%	2,111	2%	88%	89%	
Petersburg	83	12%	71	-1%	97%	86%	
Sand Point	26	-19%	32	-26%	134%	123%	
Seward	140	33%	103	-1%	99%	74%	
Sitka	242	11%	248	8%	105%	103%	
Skagway	1	N/S	1	N/S	N/S	N/S	
St. Mary's	45	-30%	61	22%	78%	136%	
St. Paul	9	N/S	10	N/S	112%	N/S	
Tanana	1	N/S	2	N/S	N/S	N/S	
Tok	40	186%	29	93%	107%	73%	
Unalakleet	39	15%	45	114%	62%	115%	
Unalaska	52	-37%	66	-22%	102%	127%	
Valdez	85	9%	88	-9%	124%	104%	
Wrangell	30	-48%	48	-16%	98%	160%	
Yakutat	3	N/S	4	N/S	N/S	N/S	
Total	23,259	3%	21,987	3%	95%	95%	
1st District	2,225	4%	2,200	4%	99%	99%	
2nd District	1,100	2%	1,068	1%	98%	97%	
3rd District	15,904	3%	14,830	1%	95%	93%	
4th District	4,030	5%	3,889	12%	90%	97%	

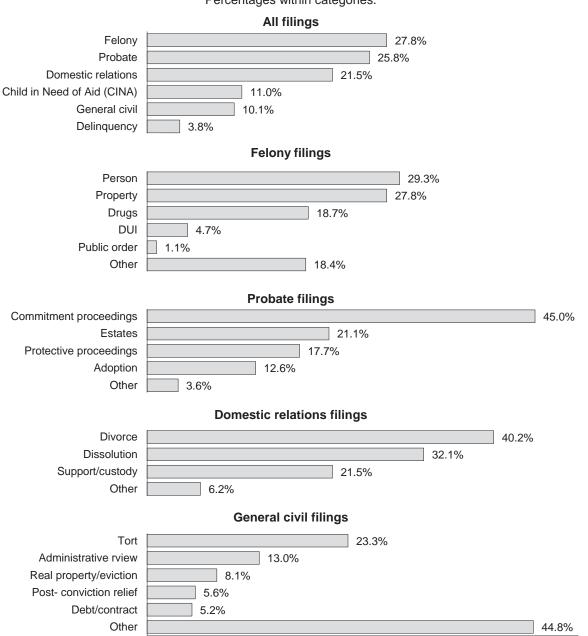
Clearance rate measures whether a court is keeping up with its incoming caseload. Courts aspire to clear (i.e., dispose of) at least as many cases as have been filed in a period by having a clearance rate of 100 percent or higher.

Table 4.04. Superior Court Filings by Case Type FY 15

Court	Felony	CINA	Delinguency	Domestic relations	General civil	Probate	Total
Anchorage	2,726 4	1,180 0	286 0	2,282 0	1,163 0	3,284 0	10,921 4
Angoon Aniak	53	21	14	1	0	0	89
Barrow	85	32	16	46	46	70	295
Bethel	205	88	82	132	86	159	752
Chevak	0	0	2	0	0	0	2
Cordova	10	8 5	1 8	2 15	5 7	9 5	35 67
Craig Delta Junction	27		1			5 1	
	11	0	16	14	0 18	32	27 179
Dillingham	76	9		28			52
Emmonak	29	22	1 64	0	0	0	
Fairbanks	691	335		777	270	745	2,882
Fort Yukon	17	0	4	0 2	0	0	21
Galena	16	0			0	0	22
Glennallen	26	8	2	20	2	8	66
Haines	11	0	0	0	0	0	11
Homer	79	42	9	59	44	74	307
Hoonah	1	0	0	0	0	0	1
Hooper Bay	50	6	1	0	0	0	57
Juneau	210	120	60	224	174	370	1,158
Kake	2	2	0	0	0	0	4
Kenai	498	103	52	278	123	270	1,324
Ketchikan	162	41	43	107	54	214	621
Kodiak	121	13	19	58	27	70	308
Kotzebue	187	44	45	65	16	47	404
McGrath	0	0	1	0	0	0	1
Naknek	22	14	3	14	5	13	71
Nenana	37	0	0	1	1	0	39
Nome	120	44	59	42	23	74	362
Palmer	668	367	58	654	229	405	2,381
Petersburg	13	12	8	25	4	21	83
Sand Point	21	3	1	0	0	1	26
Seward	72	13	1	28	11	15	140
Sitka	61	23	6	58	21	73	242
Skagway	1	0	0	0	0	0	1
St. Mary's	29	6	10	0	0	0	45
St. Paul	7	0	0	1	0	1	9
Tanana	0	0	1	0	0	0	1
Tok	15	2	0	5	5	13	40
Unalakleet	39	0	0	0	0	0	39
Unalaska	32	0	1	15	4	0	52
Valdez	18	8	4	30	7	18	85
Wrangell	2	0	0	8	5	15	30
Yakutat	3	0	0	0	0	0	3
Total	6,457	2,571	883	4,991	2,350	6,007	23,259
% of total	27.8	11.0	3.8	21.5	10.1	25.8	100.0
1st District	497	203	125	437	265	698	2,225
2nd District	431	120	120	153	85	191	1,100
3rd District	4,376	1,768	453	3,469	1,638	4,200	15,904
4th District	1,153	480	185	932	362	918	4,030

Figure 4.02. Composition of Superior Court Filings FY 15

Percentages within categories.



This chart analyzes the types of cases filed in Superior Court during FY15. Felony case filings are the major case filing type, comprising 27.8% of total case filings. Probate cases are second with 25.8% of the filings.

15%

20%

25%

30%

35%

40%

45%

50%

0%

5%

10%

Figure 4.03. Superior Court Filing Trends by Case Type FY 13 – FY 15

				FY 13 to FY 15	FY 14 to FY 15	
Filing Type	FY 13	FY 14	FY 15	change	change	
Felony	6,675	6,448	6,457	-3%	0%	
Probate	5,496	5,691	6,007	9%	6%	
Domestic relations	5,348	5,202	4,991	-7%	-4%	
General civil	2,487	2,449	2,350	-6%	-4%	
Child in Need of Aid	1,810	1,877	2,571	42%	37%	
Delinquency	924	856	883	-4%	3%	
Total	22.740	22.523	23.259	2%	3%	

Table 4.05. Superior Court Dispositions by Case Type FY 15

Court	Felony	CINA	Delingency	Domestic relations	General civil	Probate	Total
Anchorage	2,807	755	206	2,400	1,199	2,862	10,229
Angoon	2,007	0	0	2,400	0	0	2
Anjak	50	13	7	1	0	0	71
Barrow	116	17	17	43	50	92	335
Bethel	227	90	57	136	64	158	732
Chevak	1	0	2	0	0	0	3
Cordova	11	4	4	5	6	17	47
Craig	47	0	11	17	2	3	80
Delta Junction	9	0	2	12	0	2	25
Dillingham	88	1	17	26	19	32	183
Emmonak	34	9	6	1	0	1	51
Fairbanks	692	231	63	730	295	767	2,778
Fort Yukon	12	0	4	0	0	0	16
Galena	23	0	4	2	0	0	29
Glennallen	29	9	3	17	3	5	66
Haines	10	0	0	0	0	0	10
Homer	92	36	6	60	40	48	282
Hoonah	2	0	0	0	0	0	2
Hooper Bay	44	3	6	0	0	0	53
Juneau	173	84	70	242	181	355	1,105
Kake	4	0	0	0	0	0	4
Kenai	444	112	57	278	121	212	1,224
Ketchikan	155	25	39	121	57	228	625
Kodiak	138	18	14	55	32	65	322
Kotzebue			47				
McGrath	180 4	9	47 1	67 0	14 0	42 0	359
Naknek	25		0			11	5 67
	31	8	0	15 1	8 2	0	34
Nenana <b>Nome</b>	110	35	52	45	24	63	329
Palmer	669	204	63	604	214	357	2,111
Petersburg	11	5	12	25	4	14	71
Sand Point	26	1	1	1	2	1	32
Seward	60	1	0	26	6	10	103
Sitka	48	23	5	60	29	83	248
Skagway	1	0	0	0	0	0	1
St. Mary's	36	6	19	0	0	0	61
St. Paul	5	4	0	0	0	1	10
Tanana	1	0	1	0	0	0	2
Tok	11	2	0	3	5	8	29
Unalakleet	45	0	0	0	0	0	45
Unalaska	39	0	0	18	7	2	66
Valdez	26	0	2	29	11	20	88
Wrangell	11	0	5	16	4	12	48
Yakutat	4	0	0	0	0	0	4
Total	6,553	1,705	803	5,056	2,399		24 097
% of total	29.8	7.8	3.6	23.0	10.9	<b>5,471</b> 24.9	21,987
/o UI (U(a)	23.0	1.0	3.0	23.0	10.9	24.9	100.0
1st District	468	137	142	481	277	695	2,200
2nd District	451	61	116	155	88	197	1,068
3rd District	4,459	1,153	373	3,534	1,668	3,643	14,830
4th District	1,175	354	172	886	366	936	3,889

Table 4.06. Felony Case Filings FY 13 – FY 15

				Change		
				FY 13	FY 14	
Court	FY 13	FY 14	FY 15	to FY 15	to FY 15	
Anchorage	3,013	2,763	2,726	-10%	-1%	
Angoon	5	2	4	N/S	N/S	
Aniak	39	37	53	36%	43%	
Barrow	142	119	85	-40%	-29%	
Bethel	193	195	205	6%	5%	
Chevak	15	2	0	N/S	N/S	
Cordova	19	12	10	N/S	N/S	
Craig	42	48	27	-36%	-44%	
Delta Junction	18	9	11	-39%	N/S	
Dillingham	112	83	76	-32%	-8%	
Emmonak	27	39	29	7%	-26%	
Fairbanks	608	623	691	14%	11%	
Fort Yukon	13	13	17	31%	31%	
Galena	28	33	16	-43%	-52%	
Glennallen	11	19	26	136%	37%	
Haines	10	5	11	N/S	N/S	
Homer	135	117	79	-41%	-32%	
Hoonah	6	1	1	N/S	N/S	
Hooper Bay	25	33	50	100%	52%	
Juneau	218	187	210	-4%	12%	
Kake	1	3	2	N/S	N/S	
Kenai	427	404	498	17%	23%	
Ketchikan	169	176	162	-4%	-8%	
Kodiak	130	113	121	-7%	7%	
Kotzebue	145	177	187	29%	6%	
McGrath	4	6	0	N/S	N/S	
Naknek	38	34	22	-42%	-35%	
Nenana	28	29	37	32%	28%	
Nome	133	101	120	-10%	19%	
Palmer	635	743	668	5%	-10%	
Petersburg	11	19	13	18%	-32%	
Sand Point	35	22	21	-40%	-5%	
Seward	59	40	72	22%	80%	
Sitka	35	45	61	74%	36%	
Skagway	1	2	1	N/S	N/S	
St. Mary's	34	35	29	-15%	-17%	
St. Paul	14	7	7	N/S	N/S	
Tanana	0	8	0	N/S	N/S	
Tok	7	8	15	N/S	N/S	
Unalakleet	14	34	39	179%	15%	
Unalaska <b>Valdez</b>	30 24	57 26	32 18	7%	-44% 24%	
	16	26 12		-25% N/S	-31%	
Wrangell Yakutat	6	7	2	N/S	N/S N/S	
Total	6,675	6,448	6,457	-3%	0%	
1st District	520	507	497	-4%	-2%	
2nd District	434	431	431	-1%	0%	
3rd District	4,682	4,440	4,376	-7%	-1%	
4th District	1,039	1,070	1,153	11%	8%	

Table 4.07. Felony Filings by Case Type FY 15

Court	Person	Property	Drugs	Weapon	Public order	DUI	Reckless driving	Motor vehicle — other	Protective order violation	Fish & Game	Other	Total
Anchorage	799	732	448	59	26	118	0	47	0	0	497	2,726
Angoon	3	1	0	0	0	0	0	0	0	0	0	4
Aniak	34	10	2	1	0	3	0	0	0	0	3	53
Barrow	50	18	6	2	1	2	0	5	0	0	1	85
Bethel	112	42	7	3	11	9	0	6	0	0	15	205
Chevak	0	0	0	0	0	0	0	0	0	0	0	0
Cordova	2	4	1	1	0	1	0	0	0	0	1	10
Craig	8	5	10	1	0	2	0	0	0	0	1	27
Delta Junction	4	2	1	0	0	2	0	1	0	0	1	11
Dillingham	32	17	6	1	4	6	0	5	0	0	5	76
Emmonak	19	4	0	0	1	3	0	1	0	0	1	29
Fairbanks	165	199	106	16	3	34	0	28	0	0	140	691
Fort Yukon	8	4	1	1	0	0	0	0	0	0	3	17
Galena	10	3	0	0	0	0	0	0	0	0	3	16
Glennallen	14	7	3	0	0	2	0	0	0	0	0	26
Haines	3	3	0	2	0	1	0	0	0	0	2	11
Homer	13	26	16	6	0	6	0	4	0	0	8	79
Hoonah	0	0	0	0	0	0	0	1	0	0	0	1
Hooper Bay	38	3	0	1	1	3	0	1	0	0	3	50
Juneau	33	71	47	2	1	8	0	4	0	0	44	210
Kake	2	0	0	0	0	0	0	0	0	0	0	2
Kenai	83	190	128	14	0	20	0	16	0	0	47	498
Ketchikan	28	38	79	1	1	5	0	4	0	0	6	162
Kodiak	28	30	43	3	0	2	0	3	0	0	12	121
Kotzebue	98	43	11	2	11	4	0	1	0	0	17	187
McGrath	0	0	0	0	0	0	0	0	0	0	0	0
Naknek	13	6	1	0	0	2	0	0	0	0	0	22
Nenana	15	6	4	2	0	2	0	2	0	0	6	37
Nome	62	29	16	2	4	1	0	1	0	0	5	120
Palmer	114	202	210	18	3	51	0	28	0	0	42	668
Petersburg	1	7	3	0	0	2	0	0	0	0	0	13
Sand Point	7	11	2	0	0	0	0	1	0	0	0	21
Seward	19	25	14	3	0	5	0	0	0	0	6	72
Sitka	12	9	29	1	1	5	0	0	0	0	4	61
Skagway	1	0	0	0	0	0	0	0	0	0	0	1
St. Mary's	10	7	1	0	5	1	0	4	0	0	1	29
St. Paul	6	1	0	0	0	0	0	0	0	0	0	7
Tanana	0	0	0	0	0	0	0	0	0	0	0	0
Tok	8	4	2	0	0	0	0	1	0	0	0	15
Unalakleet	23	12	0	0	0	3	0	1	0	0	0	39
Unalaska	11	14	7	0	0	0	0	0	0	0	0	32
Valdez	4	4	4	1	0	3	0	0	0	0	2	18
Wrangell	0	1	0	0	0	0	0	0	0	0	1	2
Yakutat	0	2	0	0	0	0	0	0	0	0	1	3
Total	1,892	1,792	1,208	143	73	306	0	165	0	0	878	6,457
% of total	29.3	27.8	18.7	2.2	1.1	4.7	0.0	2.6	0.0	0.0	13.6	100.0
1st District	91	137	168	7	3	23	0	9	0	0	59	497
2nd District	233	102	33	6	16	10	0	8	0	0	23	431
3rd District		1,269	883	106	33	216	0	104	0	0	620	4,376
4th District	423	284	124	24	21	57	0	44	0	0	176	1,153

# Table 4.08. Felony Case Types FY 15

Person

Homicide

Assault

Reckless Endangerment

Kidnapping

Custodial Interference Human Trafficking Sex Offenses Robbery Extortion

**Property** 

Theft Burglary

Coercion

Criminal Trespass Vehicle Theft

Arson

Criminal Mischief

**Business and Commercial Offenses** 

**Drugs** 

Misconduct Involving a Controlled Substance Manufacture, Delivery or Possession of Imitation Controlled Substance

Weapons

Misconduct Involving Weapons Criminal Possession of Explosives Unlawful Furnishing of Explosives **Public Order** 

Riot

Disorderly Conduct Harassment

Indecent Viewing or Photography

Possess or Distribute Child Pornography

Cruelty to Animals
Recruiting Gang Members

Gambling

Alcohol Licensing Laws

**Motor Vehicle DUI** 

**Motor Vehicle Reckless Driving** 

**Motor Vehicle Other** 

**Protection Order Violation** 

**Fish and Game** 

Other

Offenses against Public Administration

Offenses against Family and

Vulnerable Adults

All other offenses, including cases in which a charging document was never filed

Criminal cases typically contain multiple charges. The Alaska Court System categorizes cases for reporting purposes based on the most serious charge.

In FY07 the Alaska Court System changed the way it categorizes criminal cases for annual reporting. The categories now conform to the National Center for State Courts' national model for caseload statistical reporting. This change is intended to make Alaska statistics easier to compile, understand, and compare to those of other jurisdictions.

Table 4.09. Felony Case Dispositions FY 13 - FY 15

				Change		
				FY 13	FY 14	
Court	FY 13	FY 14	FY 15	to FY 15	to FY 15	
Anchorage	2,780	2,745	2,807	1%	2%	
Angoon	7	3	2	N/S	N/S	
Aniak	36	27	50	39%	85%	
Barrow	112	138	116	4%	-16%	
Bethel	197	161	227	15%	41%	
Chevak	18	11	1	N/S	N/S	
Cordova	20	16	11	-45%	-31%	
Craig	32	31	47	47%	52%	
Delta Junction	15	11	9	N/S	N/S	
Dillingham	99	96	88	-11%	-8%	
Emmonak	33	31	34	3%	10%	
Fairbanks	628	516	692	10%	34%	
Fort Yukon	13	17	12	-8%	-29%	
Galena	21	27	23	10%	-15%	
Glennallen	13	14	29	123%	107%	
Haines	6	6	10	N/S	N/S	
Homer	101	127	92	-9%	-28%	
Hoonah	4	3	2	N/S	N/S	
Hooper Bay	22	26	44	100%	69%	
Juneau	181	188	173	-4%	-8%	
Kake	1	0	4	N/S	N/S	
Kenai	393	413	444	13%	8%	
Ketchikan	165	181	155	-6%	-14%	
Kodiak	138	103	138	0%	34%	
Kotzebue	174	164	180	3%	10%	
McGrath	4	2	4	N/S	N/S	
Naknek	33	39	25	-24%	-36%	
Nenana	24	28	31	29%	11%	
Nome	123	126	110	-11%	-13%	
Palmer	650	587	669	3%	14%	
Petersburg	12	21	11	-8%	-48%	
Sand Point	24	35	26	8%	-26%	
Seward	50	39	60	20%	54%	
Sitka	36	39	48	33%	23%	
Skagway	2	1	1	N/S	N/S	
St. Mary's	24	37	36	50%	-3%	
St. Paul	14	11	5	N/S	N/S	
Tanana	1	3	1	N/S	N/S	
Tok	10	7	11	N/S	N/S	
Unalakleet	15	21	45	200%	114%	
Unalaska	23	61	39	70%	-36%	
Valdez	18	23	26	44%	13%	
Wrangell	9	13	11	N/S	-15%	
Yakutat	3	7	4	N/S	N/S	
Total	6,284	6,155	6,553	4%	6%	
1st District	458	493	468	2%	-5%	
2nd District	446	475	495	11%	4%	
3rd District	4,356	4,309	4,459	2%	3%	
4th District	1,024	878	1,131	10%	29%	

Table 4.10. Felony Case Dispositions by Manner of Disposition FY 15

Stage of disposition

					•					
	At/be		Detween		امنسد اسم ع	0	4 4	lm.		
	arraigr		between	arraignmer	it and that	Cour	t trial	Jury		
Court	Dismiss	Pled guilty	Dismiss	Pled guilty	Other	Guilty	Not guilty	Guilty	Not guilty	Total
Anchorage	231	24	620	1,808	9	9	0	96	10	2,807
Angoon	0	0	0	2	0	0	0	0	0	2
Aniak	3	1	5	37	0	0	0	3	1	50
Barrow	0	0	30	84	0	1	0	1	0	116
Bethel	3	18	35	159	0	0	0	5	7	227
Chevak	0	0	0	1	0	0	0	0	0	1
Cordova	0	0	1	9	0	0	0	1	0	11
Craig	0	0	15	26	1	0	0	3	2	47
Delta Junction	1	0	2	5	0	0	0	1	0	9
Dillingham	3	0	17	67	0	0	0	1	0	88
Emmonak	0	1	8	25	0	0	0	0	0	34
Fairbanks	103	3	123	448	4	1	0	6	4	692
Fort Yukon	0	1	3	8	0	0	0	0	0	12
Galena	7	0	2	14	0	0	0	0	0	23
Glennallen	0	0	9	19	0	0	0	0	1	29
Haines	0	0	1	8	0	0	0	1	0	10
Homer	0	0	13	75	0	0	0	2	2	92
Hoonah	0	0	0	2	0	0	0	0	0	2
Hooper Bay	1	4	4	34	0	0	0	1	0	44
Juneau	0	0	28	135	1	0	0	7	2	173
Kake	0	0	0	4	0	0	0	0	0	4
Kenai	9	11	65	345	2	1	1	7	3	444
Ketchikan	0	1	28	122	0	0	0	3	1	155
Kodiak	0	0	39	97	0	0	0	1	1	138
Kotzebue	0	4	26	143	2	0	0	5	0	180
McGrath	0	0	0	4	0	0	0	0	0	4
Naknek	0	0	4	20	0	0	0	1	0	25
Nenana	6	0	6	19	0	0	0	0	0	31
Nome	2	1	18	85	0	0	0	4	0	110
Palmer	4	2	125	509	3	1	0	22	3	669
Petersburg	0	0	3	6	1	0	0	1	0	11
Sand Point	0	0	6	20	0	0	0	0	0	26
Seward	1	1	11	45	0	1	0	1	0	60
Sitka	0	0	5	40	0	0	0	2	1	48
Skagway	0	0	0	0	0	0	0	1	0	1
St. Mary's	0	0	9	27	0	0	0	0	0	36
St. Paul	0	1	1	3	0	0	0	0	0	5
Tanana	0	0	0	1	0	0	0	0	0	1
Tok	0	0	4	7	0	0	0	0	0	11
Unalakleet	0	0	3	42	0	0	0	0	0	45
Unalaska	0	1	12	26	0	0	0	0	0	39
Valdez	0	0	2	22	0	0	0	1	1	26
Wrangell	0	0	1	8	0	0	0	1	1	11
Yakutat		0	0	4	0	0	0	0	0	4
<b>Total</b> % of total	<b>374</b> 5.7	<b>74</b> 1.1	<b>1,284</b> 19.6	<b>4,565</b> 69.7	<b>23</b> 0.4	<b>14</b> 0.2	<b>1</b> 0.0	<b>178</b> 2.7	<b>40</b> 0.6	<b>6,553</b> 100.0
1st District	0	1	81	357	3	0	0	19	7	468
2nd District		5	77	354	2	1	0	10	0	451
3rd District	248	40	925	3,065	14	12	1	133	21	4,459
4th District	124	28	201	789	4	1	0	16	12	1,175

Table 4.11. Post-judgment Filings: Felony Petitions to Revoke Probation

FY 13 – FY 15

				Cha	nge
Court	FY 13	FY 14	FY 15	FY 13 to FY 15	FY 14 to FY 15
Anchorage	2,160	1,931	1,881	-13%	-3%
	2,100	5	0	-13% N/S	-3% N/S
Angoon Aniak	38	33	31	-18%	-6%
Barrow	46	48	60	30%	25%
Bethel	199	185	141	-29%	-24%
Chevak	33	18	8	N/S	N/S
Cordova	4	5	7	N/S	N/S
Craig	18	25	35	94%	40%
Delta Junction	3	6	8	N/S	N/S
Dillingham	93	64	81	-13%	27%
Emmonak	19	34	23	21%	-32%
Fairbanks	486	440	443	-9%	1%
Fort Yukon	2	5	11	N/S	N/S
Galena	15	12	12	-20%	0%
Glennallen	7	9	12	N/S	N/S
Haines	0	0	1	N/S	N/S
Homer	71	76	74	4%	-3%
Hoonah	0	2	1	N/S	N/S
Hooper Bay	2	10	21	N/S	N/S
Juneau	120	108	219	83%	103%
Kake	1	0	0	N/S	N/S
Kenai	391	353	427	9%	21%
Ketchikan	76	150	161	112%	7%
Kodiak	77	86	109	42%	27%
Kotzebue	102	103	112	10%	9%
McGrath	2	1 41	3	N/S	N/S
Naknek	23 11	18	27 15	17%	-34%
Nenana				36%	-17%
Nome	106 541	102 607	93 723	-12%	-9%
Palmer				34%	19%
Petersburg	8 7	8	7	N/S	N/S
Sand Point	36	18	13	N/S	-28%
Seward		38	31	-14%	-18%
Sitka	49	24	26	-47%	8%
Skagway	0	0	0	N/S	N/S
St. Mary's	25	23	22	-12%	-4%
St. Paul	4	3	3	N/S	N/S
Tanana	1	1	2	N/S	N/S
Tok	6	11	4	N/S	N/S
Unalakleet	9	7	16	N/S	N/S
Unalaska	19	13	12	-37%	-8%
Valdez	12	14	16	33%	14%
Wrangell	7	2	17	N/S	N/S
Yakutat	0	1	3	N/S	N/S
Total	4,832	4,640	4,911	2%	6%
1st District	282	325	470	67%	45%
2nd District	263	260	281	7%	8%
3rd District	3,445	3,258	3,416	-1%	5%
4th District	842	797	744	-12%	-7%

Table 4.12. Probate Case Filings FY 13 – FY 15

				Cha	nge
				FY 13	FY 14
Court	FY 13	FY 14	FY 15	to FY 15	to FY 15
Anchorage	3,049	3,131	3,284	8%	5%
Angoon	0	0	0	N/S	N/S
Aniak	0	0	0	N/S	N/S
Barrow	48	53	70	46%	32%
Bethel	157	170	159	1%	-6%
Chevak	0	0	0	N/S	N/S
Cordova	13	12	9	N/S	N/S
Craig	18	10	5	N/S	N/S
Delta Junction	0	1	1	N/S	N/S
Dillingham	36	42	32	-11%	-24%
Emmonak	0	1	0	N/S	N/S
Fairbanks	658	732	745	13%	2%
Fort Yukon	0	0	0	N/S	N/S
Galena	0	0	0	N/S	N/S
Glennallen	13	10	8	N/S	N/S
Haines	0	0	0	N/S	N/S
Homer	79	73	74	-6%	1%
Hoonah	0	0	0	N/S	N/S
Hooper Bay	0	0	0	N/S	N/S
Juneau	306	346	370	21%	7%
Kake	0	0	0	N/S	N/S
Kenai	181	213	270	49%	27%
Ketchikan	226	188	214	-5%	14%
Kodiak	53	57	70	32%	23%
Kotzebue	58	46	47	-19%	2%
McGrath	0	0	0	N/S	N/S
Naknek	14	6	13	-7%	N/S
Nenana	1	0	0	N/S	N/S
Nome	45	73	74	64%	1%
Palmer	372	368	405	9%	10%
Petersburg	22	20	21	-5% N/C	5%
Sand Point	7	1	1 15	N/S N/S	N/S
Seward <b>Sitka</b>	10 71	29 67	73	3%	-48% 9%
Skagway	0	0	0	N/S	9% N/S
St. Mary's	0	0	0	N/S	N/S
St. Paul	3	0	1	N/S	N/S
Tanana	0	0	0	N/S	N/S
Tok	4	0	13	N/S	N/S
Unalakleet	0	0	0	N/S	N/S
Unalaska	13	3	0	N/S	N/S
Valdez	13	16	18	38%	13%
Wrangell	26	23	15	-42%	-35%
Yakutat	0	0	0	N/S	N/S
Total	5,496	5,691	6,007	9%	6%
1st District	669	654	698	4%	7%
2nd District	151	172	191	26%	11%
3rd District	3,856	3,961	4,200	9%	6%
4th District	820	904	918	12%	2%

Table 4.13. Probate Filings by Case Type FY 15

Count	Adontions	Fatataa	Commitment		Minor	Other	Total
Court	Adoptions	Estates		proceedings <sup>1</sup>		Other	Total
Anchorage	323	605	1,743	474	96	43	3,284
Angoon	0	0	0	0	0	0	0
Aniak	0	0	0	0	0	0	0
Barrow	0	13	46	10	1	0	70
Bethel	3	12	84	38	22	0	159
Chevak	0	0	0	0	0	0	0
Cordova	1	1	1	6	0	0	9
Craig	1	1	1	2	0	0	5
Delta Junction	1	0	0	0	0	0	1
Dillingham	4	4	16	8	0	0	32
Emmonak	0	0	0	0	0	0	0
Fairbanks	146	201	235	138	14	11	745
Fort Yukon	0	0	0	0	0	0	0
Galena	0	0	0	0	0	0	0
Glennallen	2	2	1	3	0	0	8
Haines	0	0	0	0	0	0	0
Homer	12	27	19	15	1	0	74
Hoonah	0	0	0	0	0	0	0
Hooper Bay	0	0	0	0	0	0	0
Juneau	21	69	217	60	2	1	370
Kake	0	0	0	0	0	0	0
Kenai	52	103	45	67	3	0	270
Ketchikan	22	41	117	32	1	1	214
Kodiak	15	17	29	8	1	0	70
Kotzebue	7	5	24	11	0	0	47
McGrath	0	0	0	0	0	0	0
Naknek	3	1	5	4	0	0	13
Nenana	0	0	0	0	0	0	0
Nome	7	4	38	25	0	0	74
Palmer	109	115	39	130	12	0	405
Petersburg	1	10	7	2	0	1	21
Sand Point	0	0	1	0	0	0	1
Seward	5	1	5	3	1	0	15
Sitka	21	22	17	11	0	2	73
Skagway	0	0	0	0	0	0	0
St. Mary's	0	0	0	0	0	0	0
St. Paul	0	0	1	0	0	0	1
Tanana	0	0	0	0	0	0	0
Tok	0	3	2	8	0	0	13
Unalakleet	0	0	0	0	0	0	0
Unalaska	0	0	0	0	0	0	0
Valdez	3	6	5	4	0	0	18
Wrangell	0	6	4	5	0	0	15
Yakutat	0	0	0	0	0	0	0
Total % of total	<b>759</b> 12.6	<b>1,269</b> 21.1	<b>2,702</b> 45.0	<b>1,064</b> 17.7	<b>154</b> 2.6	<b>59</b> 1.0	<b>6,007</b> 100.0
1st District	66	149	363	112	3	5	698
2nd District	14	22	108	46	1	0	191
3rd District	529	882	1,910	722	114	43	4,200
4th District	150	216	321	184	36	11	918

<sup>1.</sup> Guardianships, conservatorships, etc.

<sup>2.</sup> Minor settlements, emancipations, etc.

Table 4.14. Probate Case Dispositions FY 13 - FY 15

				Cha	inge
				FY 13	FY 14
Court	FY 13	FY 14	FY 15	to FY 15	to FY 15
Anchorage	2,968	3,031	2,862	-4%	-6%
Angoon	0	0	0	N/S	N/S
Aniak	0	0	0	N/S	N/S
Barrow	41	59	92	124%	56%
Bethel	159	168	158	-1%	-6%
Chevak	0	0	0	N/S	N/S
Cordova	15	12	17	13%	42%
Craig	14	14	3	N/S	N/S
Delta Junction	0	0	2	N/S	N/S
Dillingham	56	34	32	-43%	-6%
Emmonak	0	0	1	N/S	N/S
Fairbanks	560	671	767	37%	14%
Fort Yukon	0	0	0	N/S	N/S
Galena	0	0	0	N/S	N/S
Glennallen	12	9	5	N/S	N/S
Haines	0	0	0	N/S	N/S
Homer	81	67	48	-41%	-28%
Hoonah	0	0	0	N/S	N/S
Hooper Bay	0	0	0	N/S	N/S
Juneau	270	329	355	31%	8%
	0	0	0	31% N/S	0% N/S
Kake <b>Kenai</b>	240	176	212		
Ketchikan	210	176	212	-12%	20%
		41		9%	19%
Kodiak	35		65	86%	59%
Kotzebue	50	42	42	-16%	0%
McGrath	0	0	0	N/S	N/S
Naknek	11	11	11	0%	0%
Nenana	2	0	0	N/S	N/S
Nome	41	63	63	54%	0%
Palmer	325	300	357	10%	19%
Petersburg	18	24	14	-22%	-42%
Sand Point	7	1	1	N/S	N/S
Seward	4	36	10	N/S	N/S
Sitka	49	69	83	69%	20%
Skagway	0	0	0	N/S	N/S
St. Mary's	0	0	0	N/S	N/S
St. Paul	2	0	1	N/S	N/S
Tanana	0	0	0	N/S	N/S
Tok	4	0	8	N/S	N/S
Unalakleet	0	0	0	N/S	N/S
Unalaska	11	3	2	N/S	N/S
Valdez	7	27	20	N/S	-26%
Wrangell	24	24	12	-50%	-50%
Yakutat	0	0	0	N/S	N/S
Total	5,216	5,402	5,471	5%	1%
1st District	585	651	695	19%	7%
2nd District	132	164	197	49%	20%
3rd District	3,774	3,748	3,643	-3%	-3%
4th District	725	839	936	29%	12%

Table 4.15. Domestic Relations Case Filings FY 13 – FY 15

				Cha	inge
				FY 13	FY 14
Court	FY 13	FY 14	FY 15	to FY 15	to FY 15
Anchorage	2,543	2,491	2,282	-10%	-8%
Angoon	0	0	0	N/S	N/S
Aniak	0	0	1	N/S	N/S
Barrow	31	41	46	48%	12%
Bethel	80	103	132	65%	28%
Chevak	0	0	0	N/S	N/S
Cordova	12	10	2	N/S	N/S
Craig	32	29	15	-53%	-48%
Delta Junction	12	5	14	17%	N/S
Dillingham	29	25	28	-3%	12%
Emmonak	0	1	0	N/S	N/S
Fairbanks	850	850	777	-9%	-9%
Fort Yukon	0	0	0	N/S	N/S
Galena	1	0	2	N/S	N/S
Glennallen	17	17	20	18%	18%
Haines	0	0	0	N/S	N/S
Homer	65	52	59	-9%	13%
Hoonah	0	0	0	N/S	N/S
	0	0	0	N/S	N/S
Hooper Bay Juneau	243	227	224	-8%	-1%
Kake	0	0 261	0 278	N/S	N/S
Kenai	298			-7%	7%
Ketchikan	136	126	107	-21%	-15%
Kodiak	77	68	58	-25%	-15%
Kotzebue	55	56	65	18%	16%
McGrath	0	0	0	N/S	N/S
Naknek	8	9	14	N/S	N/S
Nenana	1	1	1	N/S	N/S
Nome	49	48	42	-14%	-12%
Palmer	659	629	654	-1%	4%
Petersburg	13	21	25	92%	19%
Sand Point	1	1	0	N/S	N/S
Seward	14	23	28	100%	22%
Sitka	58	55	58	0%	5%
Skagway	0	0	0	N/S	N/S
St. Mary's	0	0	0	N/S	N/S
St. Paul	0	1	1	N/S	N/S
Tanana	0	0	0	N/S	N/S
Tok	5	3	5	N/S	N/S
Unalakleet	0	0	0	N/S	N/S
Unalaska	15	16	15	0%	-6%
Valdez	29	19	30	3%	58%
Wrangell	15	14	8	N/S	N/S
Yakutat	0	0	0	N/S	N/S
Total	5,348	5,202	4,991	-7%	-4%
1st District	497	472	437	-12%	-7%
2nd District	135	145	153	13%	6%
3rd District	3,767	3,622	3,469	-8%	-4%
4th District	949	963	932	-2%	-3%

Table 4.16. Domestic Relations Filings by Case Type FY 15

Table 4.17. Domestic Relations Case Dispositions FY 13 – FY 15

				Cha	ınge
				FY 13	FY 14
Court	FY 13	FY 14	FY 15	to FY 15	to FY 15
Anchorage	2,580	2,341	2,400	-7%	3%
Angoon	0	0	0	N/S	N/S
Aniak	0	0	1	N/S	N/S
Barrow	20	45	43	115%	-4%
Bethel	79	73	136	72%	86%
Chevak	0	0	0	N/S	N/S
Cordova	14	8	5	N/S	N/S
Craig	32	28	17	-47%	-39%
Delta Junction	11	8	12	9%	N/S
Dillingham	33	22	26	-21%	18%
Emmonak	0	0	1	N/S	N/S
Fairbanks	807	784	730	-10%	-7%
Fort Yukon	0	0	0	N/S	N/S
Galena	1	0	2	N/S	N/S
Glennallen	17	17	17	0%	0%
Haines	0	0	0	N/S	N/S
Homer	69	45	60	-13%	33%
Hoonah	0	0	0	N/S	N/S
Hooper Bay	0	0	0	N/S	N/S
Juneau	224	234	242	8%	3%
Kake	0	0	0	N/S	N/S
Kenai	303	270	278	-8%	3%
Ketchikan	124	136	121	-2%	-11%
Kodiak	56	66	55	-2%	-17%
Kotzebue	61	50	67	10%	34%
McGrath	0	0	0	N/S	N/S
Naknek	3	10	15	N/S	N/S
Nenana	3	0	15	N/S	N/S
	42	46	45	7%	-2%
Nome		641	604		
Palmer	636			-5%	-6%
Petersburg	18	13	25	39%	92%
Sand Point	0	0	1	N/S	N/S
Seward	19	17	26	37%	53%
Sitka	64	55	60	-6%	9%
Skagway	0	0	0	N/S	N/S
St. Mary's	1	0	0	N/S	N/S
St. Paul	0	1	0	N/S	N/S
Tanana	0	0	0	N/S	N/S
Tok	8	7	3	N/S	N/S
Unalakleet	0	0	0	N/S	N/S
Unalaska	16	17	18	13%	6%
Valdez	26	25	29	12%	16%
Wrangell	11	10	16	45%	N/S
Yakutat	0	0	0	N/S	N/S
Total	5,278	4,969	5,056	-4%	2%
1st District	473	476	481	2%	1%
2nd District	123	141	155	26%	10%
3rd District	3,772	3,480	3,534	-6%	2%
4th District	910	872	886	-3%	2%

Table 4.18. Domestic Relations Case Dispositions by Manner of Disposition FY 15

Stage of disposition

Court	Dismissed	Dissolution/ divorce hearing	Trial	Other	Total
Anchorage	455	1,342	345	258	2,400
Angoon	0	0	0	0	2,400
Aniak	0	1	0	0	1
Barrow	5	11	3	24	43
Bethel	24	52	3	57	136
Chevak	0	0	0	0	0
Cordova	0	3	1	1	5
Craig	2	10	4	1	17
Delta Junction	0	12	0	0	12
Dillingham	4	7	4	11	26
Emmonak	0	1	0	0	1
Fairbanks	121	489	58	62	730
Fort Yukon	0	0	0	0	0
Galena	0	2	0	0	2
Glennallen	2	6	1	8	17
Haines	0	0	0	0	0
Homer	8	44	4	4	60
Hoonah	0	0	0	0	0
Hooper Bay	0	0	0	0	0
Juneau	34	151	25	32	242
Kake	0	0	0	0	0
Kenai	51	172	33	22	278
Ketchikan	18	58	25	20	121
Kodiak	5	35	10	5	55
Kotzebue	14	11	8	34	67
McGrath Naknek	0	0 10	0	0	0 15
Nenana	0	10	0	0	15
Nome	9	22	2	12	45
Palmer	102	397	45	60	604
Petersburg	3	17	2	3	25
Sand Point	0	1	0	0	1
Seward	4	16	0	6	26
Sitka	5	39	10	6	60
Skagway	0	0	0	0	0
St. Mary's	0	0	0	0	0
St. Paul	0	0	0	0	0
Tanana	0	0	0	0	0
Tok	0	2	0	1	3
Unalakleet	0	0	0	0	0
Unalaska	4	11	3	0	18
Valdez	6	18	3	2	29
Wrangell	0	10	4	2	16
Yakutat	0	0	0	0	0
<b>Total</b> % of total	<b>879</b> 17.4	<b>2,951</b> 58.4	<b>594</b> 11.7	<b>632</b> 12.5	<b>5,056</b> 100.0
1st District	62	285	70	64	481
2nd District	28	44	13	70	155
3rd District	644	2,062	450	378	3,534
4th District	145	560	61	120	886

Table 4.19. Post-judgment Filings: Motions to Modify Custody, Support or Visitation FY 13 – FY 15

				Cha	inge
				FY 13	FY 14
Court	FY 13	FY 14	FY 15	to FY 15	to FY 15
Anchorage	1,044	1,073	942	-10%	-12%
Angoon	0	0	0	N/S	N/S
Aniak	0	0	0	N/S	N/S
Barrow	8	7	10	N/S	N/S
Bethel	15	15	12	-20%	-20%
Chevak	0	0	0	N/S	N/S
Cordova	4	3	2	N/S	N/S
Craig	12	7	4	N/S	N/S
Delta Junction	2	0	0	N/S	N/S
Dillingham	2	2	1	N/S	N/S
Emmonak	0	0	0	N/S	N/S
Fairbanks	286	258	267	-7%	3%
Fort Yukon	0	0	0	N/S	N/S
Galena	0	0	0	N/S	N/S
Glennallen	1	6	8	N/S	N/S
Haines	0	0	0	N/S	N/S
Homer	9	28	18	N/S	-36%
Hoonah	0	0	0	N/S	N/S
Hooper Bay	0	0	0	N/S	N/S
	67	72	68	1%	-6%
Juneau					
Kake	0	0	0	N/S	N/S
Kenai	132	125	140	6%	12%
Ketchikan	80	89	69	-14%	-22%
Kodiak	10	22	30	N/S	36%
Kotzebue	19	9	17	-11%	N/S
McGrath	0	0	0	N/S	N/S
Naknek	5	2	2	N/S	N/S
Nenana	0	1	0	N/S	N/S
Nome	20	13	15	-25%	15%
Palmer	238	288	305	28%	6%
Petersburg	7	4	0	N/S	N/S
Sand Point	0	0	1	N/S	N/S
Seward	4	2	2	N/S	N/S
Sitka	26	29	25	-4%	-14%
Skagway	0	0	0	N/S	N/S
St. Mary's	0	0	0	N/S	N/S
St. Paul	0	0	0	N/S	N/S
Tanana	0	0	0	N/S	N/S
Tok	2	3	2	N/S	N/S
Unalakleet	0	0	0	N/S	N/S
Unalaska	0	1	0	N/S	N/S
Valdez	6	12	11	N/S	-8%
Wrangell	7	0	8	N/S	N/S
Yakutat	0	0	0	N/S	N/S
Total	2,006	2,071	1,959	-2%	-5%
1st District	199	201	174	-13%	-13%
2nd District	47	29	42	-11%	45%
3rd District	1,455	1,564	1,462	0%	-7%
4th District	305	277	281	-8%	1%
Tan Diotriot	500			0,0	1 /0

Table 4.20. Superior Court General Civil Case Filings FY 13 – FY 15

				Cha	inge
Count	FY 13	FY 14	FY 15	FY 13 to FY 15	FY 14 to FY 15
Court					
Anchorage	1,271	1,240	1,163	-8%	-6%
Angoon	0	0	0	N/S	N/S
Aniak	0	0	0	N/S	N/S
Barrow	68	31	46	-32%	48%
Bethel	77	59	86	12%	46%
Chevak	0	0	0	N/S	N/S
Cordova	2	6	5	N/S	N/S
Craig	7	3	7	N/S	N/S
Delta Junction	1	2	0	N/S	N/S
Dillingham	25	28	18	-28%	-36%
Emmonak	0	0	0	N/S	N/S
Fairbanks	295	322	270	-8%	-16%
Fort Yukon	1	0	0	N/S	N/S
Galena	0	2	0	N/S	N/S
Glennallen	4	5	2	N/S	N/S
Haines	0	0	0	N/S	N/S
Homer	43	44	44	2%	0%
Hoonah	0	0	0	N/S	N/S
Hooper Bay	0	0	0	N/S	N/S
Juneau	142	142	174	23%	23%
Kake	0	0	0	N/S	N/S
Kenai	113	113	123	9%	9%
Ketchikan	46	48	54	17%	13%
Kodiak	26	43	27	4%	-37%
Kotzebue	15	20	16	7%	-20%
McGrath	0	0	0	N/S	N/S
Naknek	5	6	5	N/S	N/S
Nenana	0	10	1	N/S	N/S
Nome	38	27	23	-39%	-15%
Palmer	226	224	229	1%	2%
Petersburg	10	8	4	N/S	N/S
Sand Point	1	1	0	N/S	N/S
Seward	9	12	11	N/S	-8%
Sitka	36	33	21	-42%	-36%
Skagway	0	0	0	N/S	-30 / <sub>0</sub>
St. Mary's	0	0	0	N/S	N/S
St. Paul	0	0	0	N/S	N/S
Tanana	1	0	0	N/S	N/S
	0		5		
Tok		2		N/S	N/S
Unalakleet Unalaska	0 5	0 5	0 4	N/S	N/S N/S
			7	N/S	
Valdez	13	11		N/S	N/S
Wrangell	7	2	5	N/S	N/S
Yakutat	0	0	0	N/S	N/S
Total	2,487	2,449	2,350	-6%	-4%
1st District	248	236	265	7%	12%
2nd District	121	78	85	-30%	9%
3rd District	1,743	1,738	1,638	-6%	-6%
4th District	375	397	362	-3%	-9%

Table 4.21. Superior Court General Civil Filings by Case Type FY 15

Court	Adminis- trative review	Debt/ contract	Tort	Real property/ eviction	Post- conviction relief	Other	Total
Anchorage	134	69	321	78	58	503	1,163
Angoon	0	0	0	0	0	0	0
Aniak	0	0	0	0	0	0	0
Barrow	3	2	4	0	3	34	46
Bethel	9	0	24	4	8	41	86
Chevak	0	0	0	0	0	0	0
Cordova	0	0	1	0	0	4	5
Craig	0	2	3	0	1	1	7
Delta Junction	0	0	0	0	0	0	0
Dillingham	0	0	3	1	4	10	18
Emmonak	0	0	0	0	0	0	0
Fairbanks	33	9	56	32	13	127	270
Fort Yukon	0	0	0	0	0	0	0
Galena	0	0	0	0	0	0	0
Glennallen	0	0	1	1	0	0	2
Haines	0	0	0	0	0	0	0
Homer	4	2	8	8	1	21	44
Hoonah	0	0	0	0	0	0	0
Hooper Bay	0	0	0	0	0	0	0
Juneau	62	12	17	14	9	60	174
Kake	0	0	0	0	0	0	0
Kenai	13	6	41	8	5	50	123
Ketchikan	4	5	9	7	2	27	54
Kodiak	2	3	5	2	2	13	27
Kotzebue	0	0	4	0	4	8	16
McGrath	0	0	0	0	0	0	0
Naknek	0	2	0	0	2	1	5
Nenana	0	0	0	0	0	1	1
Nome	1	2	2	5	1	12	23
Palmer	36	3	44	22	17	107	229
Petersburg	0	0	0	1	0	3	4
Sand Point	0	0	0	0	0	0	0
Seward	2	0	2	0	0	7	11
Sitka	1	1	1	6	1	11	21
Skagway	0	0	0	0	0	0	0
St. Mary's	0	0	0	0	0	0	0
St. Paul	0	0	0	0	0	0	0
Tanana	0	0	0	0	0	0	0
Tok	0	0	0	0	0	5	5
Unalakleet	0	0	0	0	0	0	0
Unalaska	0	0	0	1	0	3	4
Valdez	1	2	1	0	1	2	7
Wrangell	1	2	0	0	1	1	5
Yakutat	0	0	0	0	0	0	0
<b>Total</b> % of total	<b>306</b> 13.0	<b>122</b> 5.2	<b>547</b> 23.3	<b>190</b> 8.1	<b>133</b> 5.6	<b>1,052</b> 44.8	<b>2,350</b> 100.0
1st District	68	22	30	28	14	103	265
2nd District	4	4	10	5	8	54	85
3rd District	192	87	427	121	90	721	1,638
4th District	42	9	80	36	21	174	362

# Table 4.22. Superior Court General Civil Case Types FY 15

## **Administrative Review**

Administrative Appeal Appeal from District Court Petition for Review

#### Debt/Contract

Debt — General Other Contract

#### Tort

Personal Injury — Auto Personal Injury — Other

Wrongful Death

Property Damage — Auto Property Damage — Other

Medical Malpractice Legal Malpractice

Other Malpractice

## **Eviction/Real Property**

Foreclosure Quiet Title Condemnation

Forcible Entry and Detainer

Real Estate Matter

## **Application for Post-conviction Relief**

## Other

Change of Name

Election Contest or Recount Appeal

Injunctive Relief Habeas Corpus

Registration of Foreign Judgment

Coroner

Order to Show Cause

Contempt Other

Table 4.23. Superior Court General Civil Case Dispositions FY 13 - FY 15

				Cha	nge
Court	FY 13	FY 14	FY 15	FY 13 to FY 15	FY 14 to FY 15
Anchorage	1,271	1,244	1,199	-6%	-4%
Angoon	0	0	0	N/S	N/S
Aniak	0	0	0	N/S	N/S
Barrow	61	26	50	-18%	92%
Bethel	93	78	64	-31%	-18%
Chevak	0	0	0	N/S	N/S
Cordova	4	5	6	N/S	N/S
Craig	3	5	2	N/S	N/S
Delta Junction	1	1	0	N/S	N/S
Dillingham	29	24	19	-34%	-21%
Emmonak	0	0	0	N/S	N/S
Fairbanks	293	325	295	1%	-9%
Fort Yukon	2	0	0	N/S	N/S
Galena	0	3	0	N/S	N/S
Glennallen	4	5	3	N/S	N/S
Haines	0	0	0	N/S	N/S
Homer	38	33	40	5%	21%
Hoonah	0	0	0	N/S	N/S
Hooper Bay	0	0	0	N/S	N/S
Juneau	127	140	181	43%	29%
Kake	0	0	0	N/S	N/S
Kenai	107	122	121	13%	-1%
Ketchikan	49	45	57	16%	27%
Kodiak	10	36	32	N/S	-11%
Kotzebue	16	22	14	-12%	-36%
McGrath	0	0	0	N/S	N/S
Naknek	6	5	8	N/S	N/S
Nenana	1	1	2	N/S	N/S
Nome	35	33	24	-31%	-27%
Palmer	225	195	214	-5%	10%
Petersburg	14	8	4	N/S	N/S
Sand Point	0	0	2	N/S	N/S
Seward	7	12	6	N/S	N/S
Sitka	37	36	29	-22%	-19%
Skagway	0	0	0	N/S	N/S
St. Mary's	0	0	0	N/S	N/S
St. Paul	0	0	0	N/S	N/S
Tanana	1	0	0	N/S	N/S
Tok	1	0	5	N/S	N/S
Unalakleet	0	0	0	N/S	N/S
Unalaska	5	3	7	N/S	N/S
Valdez	12	11	11	-8%	0%
Wrangell	7	3	4	N/S	N/S
Yakutat	0	0	0	N/S	N/S
Total	2,459	2,421	2,399	-2%	-1%
			· ·		
1st District	237	237	277	17%	17%
2nd District	112	81	88	-21%	9%
3rd District	1,718	1,695	1,668	-3%	-2%
4th District	392	408	366	-7%	-10%

Table 4.24. Superior Court General Civil Case Dispositions by Manner of Disposition

FY 15

Stage of disposition

=			Stage of di	sposition			
Court	Dismiss/ settle	Default judgment	Summary judgment	Court trial	Jury trial	Other	Total
Anchorage	654	24	81	10	18	412	1,199
Angoon	034	0	0	0	0	0	0
Anjak	0	0	0	0	0	0	0
Barrow	11	0	16	0	0	23	50
Bethel	24	1	3	0	0	36	64
Chevak	0	0	0	0	0	0	0
Cordova	4	0	0	0	0	2	6
Craig	1	0	0	0	0	1	2
Delta Junction	0	0	0	0	0	0	0
Dillingham	12	0	1	1	0	5	19
Emmonak	0	0	0	0	0	0	0
Fairbanks	133	12	32	5	0	113	295
Fort Yukon	0	0	0	0	0	0	0
Galena	0	0	0	0	0	0	0
Glennallen	1	1	0	0	0	1	3
Haines	0	0	0	0	0	0	0
Homer	14	2	5	1	1	17	40
Hoonah	0	0	0	0	0	0	0
Hooper Bay	0	0	0	0	0	0	0
Juneau	81	5	13	1	0	81	181
Kake	0	0	0	0	0	0	0
Kenai	64	5	4	1	0	47	121
Ketchikan	19	4	2	3	1	28	57
Kodiak	14	1	1	0	0	16	32
Kotzebue	6	0	0	0	0	8	14
McGrath	0	0	0	0	0	0	0
Naknek	5	1	0	0	0	2	8
Nenana	1	0	0	0	0	1	2
Nome	7	2	2	1	0	12	24
Palmer	93	8	11	3	1	98	214
Petersburg	1	0	1	0	0	2	4
Sand Point	2	0	0	0	0	0	2
Seward <b>Sitka</b>	2 7	0	1	0	0	3 16	6 29
Skagway		0					
St. Mary's	0	0	0	0	0	0	0
St. Mary's	0	0	0	0	0	0	0
Tanana	0	0	0	0	0	0	0
Tok	0	0	1	0	0	4	5
Unalakleet	0	0	0	0	0	0	0
Unalaska	1	0	2	0	0	4	7
Valdez	6	0	2	0	0	3	11
Wrangell	2	0	1	0	0	1	4
Yakutat	0	0	0	0	0	0	0
<b>Total</b> % of total	<b>1,165</b> 48.6	<b>66</b> 2.8	<b>183</b> 7.6	<b>27</b> 1.1	<b>22</b> 0.9	<b>936</b> 39.0	<b>2,399</b> 100.0
1st District	111	9	21	5	2	129	277
2nd District	24	2	18	1	0	43	88
3rd District	872	42	108	16	20	610	1,668
4th District	158	13	36	5	0	154	366

Table 4.25. CINA Case Filings FY 13 – FY 15

				Cha	nge
Court	FY 13	FY 14	FY 15	FY 13 to FY 15	FY 14 to FY 15
Anchorage	827	763	1,180	43%	55%
Angoon	0	0	0	43 / <sub>0</sub>	N/S
Angoon	6	5	21	N/S	N/S
Barrow	22	18	32	45%	78%
Bethel	85	81	88	4%	9%
Chevak	0	0	0	N/S	N/S
Cordova	2	0	8	N/S	N/S
Craig	5	5	5	N/S	N/S
Delta Junction	0	0	0	N/S	N/S
Della Junction	10	6	9	N/S	N/S
Emmonak	9	8	22	N/S	N/S
Fairbanks	227	254	335	48%	32%
Fort Yukon	0	0	0	46% N/S	N/S
	0	0	0	N/S	N/S
Galena Glennallen		14	8		N/S
Haines	8	0	0	N/S	
				N/S	N/S
Homer	17	21	42	147%	100%
Hoonah	0	0	0	N/S	N/S
Hooper Bay	9	1	6	N/S	N/S
Juneau	78	94	120	54%	28%
Kake	0	0	2	N/S	N/S
Kenai	85	88	103	21%	17%
Ketchikan	38	46	41	8%	-11%
Kodiak	12	21	13	8%	-38%
Kotzebue	29	35	44	52%	26%
McGrath	0	0	0	N/S	N/S
Naknek	0	16	14	N/S	-12%
Nenana	0	0	0	N/S	N/S
Nome	43	78	44	2%	-44%
Palmer	272	286	367	35%	28%
Petersburg	1	4	12	N/S	N/S
Sand Point	2	2	3	N/S	N/S
Seward	0	1	13	N/S	N/S
Sitka	12	8	23	92%	N/S
Skagway	0	0	0	N/S	N/S
St. Mary's	0	8	6	N/S	N/S
St. Paul	3	9	0	N/S	N/S
Tanana	0	0	0	N/S	N/S
Tok	0	0	2	N/S	N/S
Unalakleet	0	0	0	N/S	N/S
Unalaska	0	2	0	N/S	N/S
Valdez	6	3	8	N/S	N/S
Wrangell	2	0	0	N/S	N/S
Yakutat	0	0	0	N/S	N/S
Total	1,810	1,877	2,571	42%	37%
1st District	136	157	203	49%	29%
2nd District	94	131	120	28%	-8%
3rd District	1,244	1,232	1,768	42%	44%
4th District	336	357	480	43%	34%

Table 4.26. Delinquency Case Filings FY 13 – FY 15

				Cha	inge
				FY 13	FY 14
Court	FY 13	FY 14	FY 15	to FY 15	to FY 15
Anchorage	331	282	286	-14%	1%
Angoon	0	0	0	N/S	N/S
Aniak	3	3	14	N/S	N/S
Barrow	15	21	16	7%	-24%
Bethel	41	39	82	100%	110%
Chevak	6	1	2	N/S	N/S
Cordova	5	2	1	N/S	N/S
Craig	3	11	8	N/S	N/S
Delta Junction	5	1	1	N/S	N/S
Dillingham	17	12	16	-6%	33%
Emmonak	6	7	1	N/S	N/S
Fairbanks	71	49	64	-10%	31%
Fort Yukon	2	7	4	N/S	N/S
Galena	3	5	4	N/S	N/S
Glennallen	0	6	2	N/S	N/S
Haines	0	0	0	N/S	N/S
Homer	9	8	9	N/S	N/S
Hoonah	0	0	0	N/S	N/S
Hooper Bay	2	11	1	N/S	N/S
Juneau	75	73	60	-20%	-18%
Kake	0	0	0	N/S	N/S
Kenai	51	51	52	2%	2%
Ketchikan	24	17	43	79%	153%
Kodiak	14	11	19	36%	73%
Kotzebue	35	51	45	29%	-12%
McGrath	0	1	1	N/S	N/S
Naknek	3	2	3	N/S	N/S
Nenana	0	0	0	N/S	N/S
Nome	70	48	59	-16%	23%
Palmer	78	87	58	-26%	-33%
Petersburg	6	2	8	N/S	N/S
Sand Point	3	5	1	N/S	N/S
Seward	0	0	1	N/S	N/S
Sitka	16	10	6	N/S	N/S
Skagway	0	0	0	N/S	N/S
St. Mary's	16	21	10	N/S	N/S
St. Paul	1	0	0	N/S	N/S
Tanana	1	1	1	N/S	N/S
Tok	0	1	0	N/S	N/S
Unalakleet	0	0	0	N/S	N/S
Unalaska	1	0	1	N/S	N/S
Valdez	6	3	4	N/S	N/S
Wrangell	5	7	0	N/S	N/S
Yakutat	0	0	0	N/S	N/S
Total	924	856	883	-4%	3%
1st District	129	120	125	-3%	4%
2nd District	120	120	120	0%	0%
3rd District	519	469	453	-13%	-3%
4th District	156	147	185	19%	26%

Table 4.27. CINA and Delinquency Filings by Case Type FY 15

Court	Child in Need of Aid	Petitions to terminate parental rights	Total	Delinquency	Petitions to revoke	Total
				223		286
Anchorage Angoon	853 0	327 0	1,180 0	0	63 0	286
Angoon	21	0	21	9	5	14
Barrow	22	10	32	13	3	16
Bethel	88	0	88	75	7	82
Chevak	0	0	0	0	2	2
Cordova	8	0	8	1	0	1
Craig	3	2	5	4	4	8
Delta Junction	0	0	0	1	0	1
Dillingham	9	0	9	8	8	16
Emmonak	22	0	22	1	0	1
Fairbanks	200	135	335	48	16	64
Fort Yukon	0	0	0	2	2	4
Galena	0	0	0	4	0	4
Glennallen	4	4	8	2	0	2
Haines	0	0	0	0	0	0
Homer	30	12	42	9	0	9
Hoonah	0	0	0	0	0	0
Hooper Bay	6	0	6	1	0	1
Juneau	80	40	120	54	6	60
Kake	2	0	2	0	0	0
Kenai	72	31	103	38	14	52
Ketchikan	29	12	41	24	19	43
Kodiak	11	2	13	18	1	19
Kotzebue	43	1	44	29	16	45
McGrath	0	0	0	0	1	1
Naknek	12	2	14	3	0	3
Nenana	0	0	0	0	0	0
Nome	19	25	44	37	22	59
Palmer	278	89	367	48	10	58
Petersburg	12	0	12	6	2	8
Sand Point	1	2	3	1	0	1
Seward	13	0	13	1	0	1
Sitka	21	2	23	6	0	6
Skagway	0	0	0	0	0	0
St. Mary's	6	0	6	9	1	10
St. Paul	0	0	0	0	0	0
Tanana	0	0	0	0	1	1
Tok	2	0	2	0	0	0
Unalakleet	0	0	0	0	0	0
Unalaska	0	0	0	1	0	1
Valdez	6	2	8	2	2	4
Wrangell	0	0	0	0	0	0
Yakutat	0	0	0	0	0	0
Total	1,873	698	2,571	678	205	883
% of total	72.9	27.1	100.0	76.8	23.2	100.0
1st District	147	56	203	94	31	125
2nd District	84	36	120	79	41	120
3rd District	1,297	471	1,768	355	98	453
4th District		135	480	150	35	185



Willow ptarmigan near Toolik Field Station, Brooks Range (Second Judicial District)



Broad Pass (Third Judicial District)

Table 5.01. Total District Court Case Filings FY 13 – FY 15

				Cha	inge
				FY 13	FY 14
Court	FY 13	FY 14	FY 15	to FY 15	to FY 15
Anchorage	42,987	37,392	36,509	-15%	-2%
Angoon	33	24	30	-9%	25%
Aniak	158	164	207	31%	26%
Barrow	1,098	836	735	-33%	-12%
Bethel	1,689	1,356	1,443	-15%	6%
Chevak	161	21	0	N/S	N/S
Cordova	225	169	180	-20%	7%
Craig	660	916	996	51%	9%
Delta Junction	1,434	1,213	1.235	-14%	2%
Dillingham	745	904	847	14%	-6%
Emmonak	313	190	223	-29%	17%
Fairbanks	14,750	13,688	12,746	-14%	-7%
Fort Yukon	108	47	68	-37%	45%
Galena	129	116	90	-30%	-22%
Glennallen	1,707	963	735	-57%	-24%
Haines	261	209	244	-7%	17%
Homer	1,998	2,025	2,428	22%	20%
Hoonah	72	132	113	57%	-14%
Hooper Bay	176	301	354	101%	18%
Juneau	6,657	5,659	6,204	-7%	10%
Kake	50	64	48	-4%	-25%
Kenai	7,907	8,638	9,370	19%	8%
Ketchikan	2,034	2,240	2,077	2%	-7%
Kodiak	1,719	1,754	1,940	13%	11%
Kotzebue	911	1,014	865	-5%	-15%
McGrath	18	28	2	N/S	N/S
Naknek	389	354	497	28%	40%
Nenana	2,569	3,077	2,449	-5%	-20%
Nome	1,535	1,472	1,366	-11%	-7%
Palmer	16,546	18,030	21,883	32%	21%
Petersburg	211	224	241	14%	8%
Sand Point	147	152	105	-29%	-31%
Seward	2,974	3,163	3,002	1%	-5%
Sitka	1,047	835	756	-28%	-9%
Skagway	57	35	47	-18%	34%
St. Mary's	201	174	215	7%	24%
St. Paul	62	79	36	-42%	-54%
Tanana	13	14	0	N/S	N/S
Tok	667	590	579	-13%	-2%
Unalakleet	113	190	149	32%	-22%
Unalaska	492	391	352	-28%	-10%
Valdez	764	439	423	-45%	-4%
Wrangell	179	125	168	-6%	34%
Yakutat	76	102	108	42%	6%
Total	116,042	109,509	112,065	-3%	2%
1st District	11,337	10,565	11,032	-3%	4%
2nd District	3,657	3,512	3,115	-15%	-11%
3rd District	78,662	74,453	78,307	0%	5%
4th District	22,386	20,979	19,611	-12%	-7%

Table 5.02. Total District Court Case Dispositions FY 13 - FY 15

				Cha	inge
				FY 13	FY 14
Court	FY 13	FY 14	FY 15	to FY 15	to FY 15
Anchorage	42,996	38,839	35,534	-17%	-9%
Angoon	37	26	35	-5%	35%
Aniak	150	154	199	33%	29%
Barrow	1,033	897	764	-26%	-15%
Bethel	1,750	1,418	1,444	-17%	2%
Chevak	160	31	3	N/S	N/S
Cordova	249	196	168	-33%	-14%
Craig	673	906	976	45%	8%
Delta Junction	1,436	1,309	1,206	-16%	-8%
Dillingham	664	1,138	902	36%	-21%
Emmonak	296	199	211	-29%	6%
Fairbanks	15,055	13,333	13,252	-12%	-1%
Fort Yukon	127	65	72	-43%	11%
Galena	114	117	93	-18%	-21%
Glennallen	1,769	1,086	688	-61%	-37%
Haines	255	215	245	-4%	14%
Homer	2,167	2,021	2,328	7%	15%
Hoonah	67	118	108	61%	-8%
Hooper Bay	157	290	339	116%	17%
Juneau	7,016	5,419	6,130	-13%	13%
Kake	40	46	39	-2%	-15%
Kenai	7,906	8,556	9,211	17%	8%
Ketchikan	2,284	2,270	2,007	-12%	-12%
Kodiak	1,668	1,795	1,853	11%	3%
Kotzebue	1,050	1,023	868	-17%	-15%
McGrath	21	22	8	N/S	N/S
Naknek	402	339	478	19%	41%
Nenana	2,706	3,101	2,454	-9%	-21%
Nome	1,542	1,434	1,368	-11%	-5%
Palmer	16,625	17,061	22,207	34%	30%
Petersburg	220	228	233	6%	2%
Sand Point	145	147	126	-13%	-14%
Seward	2,922	3,123	3,189	9%	2%
Sitka	1,174	899	713	-39%	-21%
Skagway	70	35	50	-29%	43%
St. Mary's	199	160	228	15%	43%
St. Paul	60	78	40	-33%	-49%
Tanana	13	12	5	N/S	N/S
Tok	640	561	637	0%	14%
Unalakleet	122	148	168	38%	14%
Unalaska	498	400	381	-23%	-5%
Valdez	680	565	425	-37%	-25%
Wrangell	170	139	154	-9%	11%
Yakutat	83	102	111	34%	9%
Total	117,411	110,021	111,650	-5%	1%
1st District	12,089	10,403	10,801	-11%	4%
2nd District	3,747	3,502	3,168	-15%	-10%
3rd District	78,751	75,344	77,530	-2%	3%
4th District	22,824	20,772	20,151	-12%	-3%

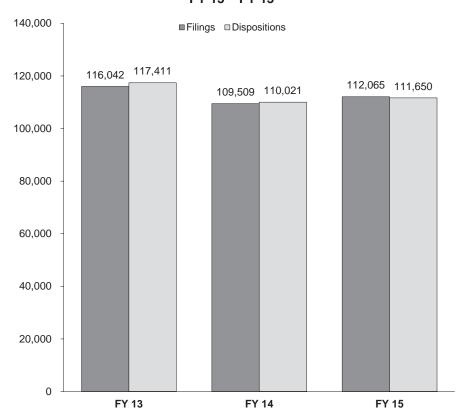


Figure 5.01. District Court Filing and Disposition Trends FY 13 – FY 15

Table 5.03. District Court Clearance Rates FY 14 – FY 15

	fili	ings	Minor off	ense filings	Total	filings	Clearan	ce rates
Court	FY 15	Change from FY 14	FY 15	Change from FY 14	FY 15	Change from FY 14	FY 14	FY 15
Anchorage	21,443	-1%	15,066	-5%	36,509	-2%	104%	97%
Angoon	21	50%	9	N/S	30	25%	108%	117%
Aniak	183	37%	24	-20%	207	26%	94%	96%
Barrow	579	-9%	156	-22%	735	-12%	107%	104%
Bethel	1,270	5%	173	19%	1,443	6%	105%	100%
Chevak	0	N/S	0	N/S	0	N/S	148%	N/S
Cordova	123	54%	57	-36%	180	7%	116%	93%
Craig	424	-5%	572	21%	996	9%	99%	98%
Delta Junction	127	-10%	1,108	3%	1,235	2%	108%	98%
Dillingham	600	1%	247	-20%	847	-6%	126%	106%
Emmonak	217	20%	6	N/S	223	17%	105%	95%
Fairbanks	5,779	-4%	6,967	-9%	12,746	-7%	97%	104%
Fort Yukon	64	36%	4	N/S	68	45%	138%	106%
Galena	77	-25%	13	-7%	90	-22%	101%	103%
Glennallen	151	-24%	584	-23%	735	-24%	113%	94%
Haines	110	31%	134	7%	244	17%	103%	100%
Homer	718	-3%	1.710	33%	2,428	20%	100%	96%
Hoonah	67	3%	46	-31%	113	-14%	89%	96%
Hooper Bay	354	18%	0	N/S	354	18%	96%	96%
Juneau	2,549	6%	3,655	12%	6,204	10%	96%	99%
Kake	24	-23%	24	-27%	48	-25%	72%	81%
Kenai	2,643	0%	6,727	12%	9,370	8%	99%	98%
Ketchikan	1,179	-10%	898	-3%	2,077	-7%	101%	97%
Kodiak	875	-6%	1,065	29%	1,940	11%	102%	96%
Kotzebue	814	-7%	51	-62%	865	-15%	101%	100%
McGrath	2	N/S	0	N/S	2	N/S	79%	N/S
Naknek	256	-3%	241	168%	497	40%	96%	96%
Nenana	182	-24%	2,267	-20%	2,449	-20%	101%	100%
Nome	967	-18%	399	35%	1,366	-7%	97%	100%
Palmer	5,472	-10%	16,411	37%	21,883	21%	95%	100%
Petersburg	118	-29%	123	112%	21,003	8%	102%	97%
Sand Point	95	-26%	10	N/S	105	-31%	97%	120%
Seward	389	-17%	2,613	-3%	3,002	-5%	99%	106%
Sitka	488	-17%	268	-20%	756	-9%	108%	94%
	23	-12%	200	-20 / <sub>8</sub> N/S	47	34%	100%	106%
Skagway St. Mary's		32%	21	-22%				
,	194			-22% N/S	215	24%	92%	106% 111%
St. Paul	33	-55% N/S	3	N/S	36	-54%	99%	
Tanana	106		472		0 570	N/S	86%	N/S
Tok	106	-39%	473	14%	579	-2%	95%	110%
Unalakleet	145	1%	4	N/S	149	-22%	78%	113%
Unalaska	223	1%	129	-25%	352	-10%	102%	108%
Valdez	274	-6%	149	1%	423	-4%	129%	100%
Wrangell	131	41%	37	16%	168	34%	111%	92%
Yakutat <b>Total</b>	44 <b>49,533</b>	-15% <b>-3%</b>	64 <b>62,532</b>	28% <b>7%</b>	108 <b>112,065</b>	6% <b>2%</b>	100% <b>100%</b>	103% <b>100%</b>
1st District	5,178	0%	5,854	9%	11,032	4%	98%	98%
2nd District	2,505	-12%	610	-10%	3,115	-11%	100%	102%
3rd District	33,295	-3%	45,012	12%	78,307	5%	101%	99%
4th District	8,555	-2%	11,056	-10%	19,611	-7%	99%	103%

Clearance rate measures whether a court is keeping up with its incoming caseload. Courts aspire to clear (i.e., dispose of) at least as many cases as have been filed in a period by having a clearance rate of 100 percent or higher.

Table 5.04. District Court Filings by Case Type FY 15

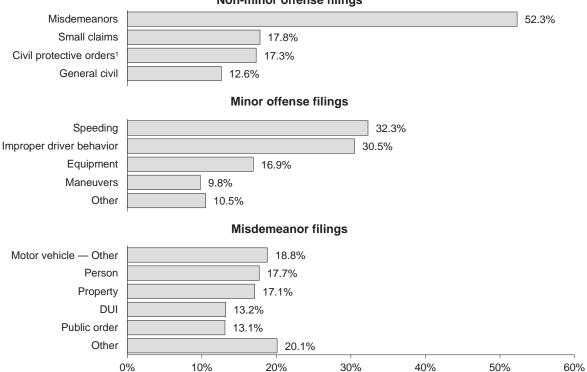
				Civil		
Court	Misde- meanor	Minor offense	Small claims	Civil protective orders <sup>1</sup>	General civil	Total
Anchorage	9,164	15,066	4,772	3,909	3,598	36,509
Angoon	17	9	1	3	0	30
Aniak	143	24	2	38	0	207
Barrow	393	156	41	130	15	735
Bethel	780	173	63	378	49	1,443
Chevak	0	0	0	0	0	0
Cordova	67	57	41	8	7	180
Craig	327	572	20	61	16	996
Delta Junction	65	1,108	21	29	12	1,235
Dillingham	472	247	21	95	12	847
Emmonak	176	6	1	40	0	223
Fairbanks	2,773	6,967	1,251	978	777	12,746
Fort Yukon	44	4	0	20	0	68
Galena	54	13	7	13	3	90
Glennallen	123	584	11	16	1	735
Haines	49	134	17	35	9	244
Homer	467	1,710	81	103	67	2,428
Hoonah	30	46	35	2	0	113
Hooper Bay	320	0	5	29	0	354
Juneau	1,253	3,655	727	403	166	6,204
Kake	18	24	0	6	0	48
Kenai	1,601	6,727	338	441	263	9,370
Ketchikan	653	898	183	221	122	2,077
Kodiak	647	1,065	57	115	56	1,940
Kotzebue	665	51	27	110	12	865
McGrath	2	0	0	0	0	2
Naknek	221	241	11	13	11	497
Nenana	153	2,267	12	13	4	2,449
Nome	662	399	54	222	29	1,366
Palmer	2,924	16,411	817	848	883	21,883
Petersburg	62	123	29	21	6	21,003
Sand Point	85	10	3	4	3	105
Seward	310	2,613	21	36	22	3,002
Sitka	323	268	32	88	45	756
Skagway	8	24	4	10	1	47
St. Mary's	162	21	7	24	1	215
St. Paul	29	3	2	24	0	36
Tanana	0	0	0	0	0	0
Tok	67	473	6	31	2	579
Unalakleet	137	4/3	1	6	1	149
Unalaska	200	129	10	8	5	352
Valdez	158	149	37	54	25	423
Wrangell		37	24	30	12	168
Yakutat	65 18	64	19	5	2	108
Total	25,887	62,532	8,811	8,598	6,237	112,065
% of total	23.1	55.8	7.8	7.7	5.6	100.0
1st District	2,823	5,854	1,091	885	379	11,032
2nd District	1,857	610	123	468	57	3,115
3rd District	16,468	45,012	6,222	5,652	4,953	78,307
4th District	4,739	11,056	1,375	1,593	848	19,611

<sup>1.</sup> The Civil Protective Order case group includes petitions for domestic violence, stalking, and sexual assault protective orders.

Figure 5.02. Composition of District Court Case Filings FY 15

Percentages within categories.

## Non-minor offense filings



This chart analyzes the composition of cases filed in District Court during FY15. Misdemeanor cases represent approximately 52.3% of the non-minor offense caseload. Approximately 32.6% of all misdemeanor cases involve driving while intoxicated or another criminal traffic violation (for example, driving with suspended license).

1. The Civil Protective Order case group includes petitions for domestic violence, stalking and sexual assault protective orders.

■Misdemeanor ■Minor offense ■Small claims □Civil protective orders 1 □General civil 70,000 60,000 50,000 Number of filings 40,000 30,000 20,000 10,000 0 FY 13 **FY 14 FY 15** FY 13 to FY 14 to FY 15 FY 15 Filing Type FY 13 FY 14 FY 15 change change Misdemeanor 29,562 28,009 25,887 -12% -8% Minor offense 62,848 58,458 62,532 -1% 7% Small claims 8,590 8,338 8,811 3% 6% Civil protective orders <sup>1</sup> 8,811 8,487 8,598 -2% 1% General civil 6,231 6,217 6,237 0% 0% Total 116,042 109,509 112,065 -3% 2%

Figure 5.03. District Court Filing Trends by Case Type FY 13 – FY 15

<sup>1.</sup> The Civil Protective Order case group includes petitions for domestic violence, stalking, and sexual assault protective orders.

Table 5.05. District Court Dispositions by Case Type FY 15

				Civil		
Court	Misde- meanor	Minor offense	Small claims	Civil protective orders <sup>1</sup>	General civil	Total
Anchorage	9,335	14,978	3,975	3,857	3,389	35,534
Angoon	21	10	1	3	0	35
Aniak	133	25	4	36	1	199
Barrow	405	185	35	131	8	764
Bethel	827	176	32	368	41	1,444
Chevak	1	0	2	0	0	3
Cordova	62	60	38	5	3	168
Craig	319	569	21	55	12	976
Delta Junction	61	1,091	19	28	7	1,206
Dillingham	479	289	18	99	17	902
Emmonak	163	7	1	40	0	211
Fairbanks	3,042	7,639	984	934	653	13,252
Fort Yukon	49	1,000	1	20	1	72
Galena	65	14	1	13	0	93
Glennallen	131	528	14	14	1	688
Haines	51	139	11	38	6	245
Homer	510	1,550	119	94	55	2,328
Hoonah	36	1,550	17	3	0	108
			5			339
Hooper Bay	305	0		29	0	
Juneau	1,301	3,574	688	413	154	6,130
Kake	18	16	0	4	1	39
Kenai	1,683	6,659	230	438	201	9,211
Ketchikan	662	852	156	219	118	2,007
Kodiak	715	926	45	102	65	1,853
Kotzebue	661	60	27	113	7	868
McGrath	6	1	1	0	0	8
Naknek	250	197	9	11	11	478
Nenana	176	2,247	12	14	5	2,454
Nome	658	393	79	221	17	1,368
Palmer	2,874	16,819	725	836	953	22,207
Petersburg	61	121	28	19	4	233
Sand Point	103	14	3	3	3	126
Seward	319	2,800	18	35	17	3,189
Sitka	320	247	17	83	46	713
Skagway	13	23	3	10	1	50
St. Mary's	162	29	9	26	2	228
St. Paul	32	3	3	2	0	40
Tanana	5	0	0	0	0	5
Tok	84	514	6	27	6	637
Unalakleet	128	4	28	6	2	168
Unalaska	193	164	8	10	6	381
Valdez	155	157	38	55	20	425
Wrangell	64	37	15	30	8	154
Yakutat	20	59	24	5	3	111
<b>Total</b> % of total	<b>26,658</b> 23.9	<b>63,229</b> 56.6	<b>7,470</b> 6.7	<b>8,449</b> 7.6	<b>5,844</b> 5.2	<b>111,650</b> 100.0
1st District	2,886	5,699	981	882	353	10,801
2nd District	1,852	642	169	471	34	3,168
3rd District	16,841	45,144	5,243	5,561	4,741	77,530
4th District	5,079	11,744	1,077	1,535	716	20,151

<sup>1.</sup> The Civil Protective Order case group includes petitions for domestic violence, stalking, and sexual assault protective orders.

Table 5.06. District Court Non-Minor Offense Case Filings FY 13 – FY 15

				Cha	nge
				FY 13	FY 14
Court	FY 13	FY 14	FY 15	to FY 15	to FY 15
Anchorage	24,087	21,610	21,443	-11%	-1%
Angoon	24	14	21	-12%	50%
Aniak	138	134	183	33%	37%
Barrow	723	637	579	-20%	-9%
Bethel	1,516	1,211	1,270	-16%	5%
Chevak	160	20	0	N/S	N/S
Cordova	129	80	123	-5%	54%
Craig	396	444	424	7%	-5%
Delta Junction	222	141	127	-43%	-10%
Dillingham	494	595	600	21%	1%
Emmonak	261	181	217	-17%	20%
Fairbanks	5,703	6,012	5,779	1%	-4%
Fort Yukon	100	47	64	-36%	36%
Galena	121	102	77	-36%	-25%
Glennallen	223	200	151	-32%	-24%
Haines	131	84	110	-16%	31%
Homer	695	740	718	3%	-3%
Hoonah	52	65	67	29%	3%
Hooper Bay	173	300	354	105%	18%
Juneau	2,330	2,397	2,549	9%	6%
Kake	30	31	24	-20%	-23%
Kenai	2,837	2,640	2,643	-7%	0%
Ketchikan	1,462	1,310	1,179	-19%	-10%
Kodiak	834	926	875	5%	-6%
Kotzebue	830	880	814	-2%	-7%
McGrath	10	25	2	N/S	N/S
Naknek	282	264	256	-9%	-3%
Nenana	261	239	182	-30%	-24%
Nome	1,188	1,176	967	-19%	-18%
Palmer	5,188	6,052	5,472	5%	-10%
Petersburg	157	166	118	-25%	-29%
Sand Point	128	128	95	-26%	-26%
Seward	479	468	389	-19%	-17%
Sitka	540	500	488	-10%	-2%
Skagway	23	26	23	0%	-12%
St. Mary's	183	147	194	6%	32%
St. Paul	59	73	33	-44%	-55%
Tanana	11	11	0	N/S	N/S
Tok	148	175	106	-28%	-39%
Unalakleet	91	143	145	59%	1%
Unalaska	225	220	223	-1%	1%
Valdez	351	292	274	-22%	-6%
Wrangell	142	93	131	-8%	41%
Yakutat	57	52	44	-23%	-15%
Total	53,194	51,051	49,533	-7%	-3%
1st District	5,344	5,182	5,178	-3%	0%
2nd District	2,832	2,836	2,505	-12%	-12%
3rd District	36,011	34,288	33,295	-8%	-3%
4th District	9,007	8,745	8,555	-5%	-2%

Table 5.07. District Court Non-Minor Offense Case
Dispositions
FY 13 - FY 15

				Cha	nge
				FY 13	FY 14
Court	FY 13	FY 14	FY 15	to FY 15	to FY 15
Anchorage	23,821	22,379	20,556	-14%	-8%
Angoon	29	17	25	-14%	47%
Aniak	128	128	174	36%	36%
Barrow	655	683	579	-12%	-15%
Bethel	1,561	1,242	1,268	-19%	2%
Chevak	160	29	3	N/S	N/S
Cordova	156	100	108	-31%	8%
Craig	401	448	407	1%	-9%
Delta Junction	229	145	115	-50%	-21%
Dillingham	418	683	613	47%	-10%
Emmonak	246	189	204	-17%	8%
Fairbanks	5,756	5,850	5,613	-2%	-4%
Fort Yukon	125	46	71	-43%	54%
Galena	106	103	79	-25%	-23%
Glennallen	235	208	160	-32%	-23%
Haines	136	87	106	-22%	22%
Homer	720	696	778	8%	12%
Hoonah	49	64	56	14%	-12%
Hooper Bay	155	288	339	119%	18%
Juneau	2,516	2,336	2,556	2%	9%
Kake	27	26	23	-15%	-12%
Kenai	2,762	2,696	2,552	-8%	-5%
Ketchikan	1,580	1,395	1,155	-27%	-17%
Kodiak	772	957	927	20%	-3%
Kotzebue	914	895	808	-12%	-10%
McGrath	13	20	7	N/S	N/S
Naknek	286	248	281	-2%	13%
Nenana	236	225	207	-12%	-8%
Nome	1,133	1,153	975	-14%	-15%
Palmer	5,278	5,487	5,388	2%	-2%
Petersburg	165	175	112	-32%	-36%
Sand Point	130	121	112	-14%	-7%
Seward	414	521	389	-6%	-25%
Sitka	563	550	466	-17%	-15%
Skagway	25	22	27	8%	23%
St. Mary's	181	139	199	10%	43%
St. Paul	58	74	37	-36%	-50%
Tanana	11	9	5	N/S	N/S
Tok	156	169	123	-21%	-27%
Unalakleet	104	92	164	58%	78%
Unalaska	213	224	217	2%	-3%
Valdez	304	330	268	-12%	-19%
Wrangell	135	106	117	-13%	10%
Yakutat	68	47	52	-24%	11%
Total	53,130	51,402	48,421	-9%	-6%
1st District	5,694	5,273	5,102	-10%	-3%
2nd District	2,806	2,823	2,526	-10%	-11%
3rd District	35,567	34,724	32,386	-9%	-7%
4th District	9,063	8,582	8,407	-7%	-2%

**Table 5.08. Misdemeanor Case Filings** FY 13 – FY 15

Court         FY 13         FY 14         FY 15         to FY 15         to FY 15         to FY 15           Anchorage         11,281         9,785         9,164         -19%         -6%           Angoon         16         9         17         6%         N/S           Aniak         1111         118         143         29%         -21%           Barrow         534         495         393         -26%         -21%           Bethel         1,067         854         780         -27%         -9%           Chevak         134         18         0         N/S         N/S           Cordova         103         57         67         -35%         18%         7%           Cordova         103         57         67         -35%         18%         7%           Delta Junction         135         96         65         -52%         -32%           Dillingham         402         465         472         17%         2%           Emmonak         194         410         176         -9%         26%           Fairbanks         3,063         3,296         2,773         -9%         -16%					Cha	inge
Anchorage         11,281         9,785         9,164         -19%         -6%           Angoon         16         9         17         6%         N/S           Aniak         111         118         143         29%         21%           Berrow         534         495         393         -26%         -21%           Bethel         1,067         854         780         -27%         -9%           Chevak         134         18         0         N/S         N/S           Cordova         103         57         67         -35%         18%           Cordova         103         506         65         -52%         -32%           Dillingham         402         465         472         17%         2%           Dillingham         402         465         472         17%         2%           Emmonak         30         26         472 <t< th=""><th></th><th></th><th></th><th></th><th>FY 13</th><th>FY 14</th></t<>					FY 13	FY 14
Angoon         16         9         17         6%         N/S           Aniak         111         118         143         29%         21%           Barrow         534         495         393         -26%         -21%           Bethel         1,067         854         780         -27%         -9%           Chevak         134         18         0         N/S         N/S           Cordova         103         57         67         -35%         18%           Carigi         276         306         327         18%         7%           Delta Junction         135         96         65         5-22%         -32%           Dillingham         402         465         472         17%         2%           Bair         194         440         176         -9%         26%           Fairbanks         3,063         3,296         2,773 <t< th=""><th>Court</th><th>FY 13</th><th>FY 14</th><th>FY 15</th><th>to FY 15</th><th>to FY 15</th></t<>	Court	FY 13	FY 14	FY 15	to FY 15	to FY 15
Angoon         16         9         17         6%         N/S           Aniak         111         118         143         29%         21%           Barrow         534         495         393         -26%         -21%           Bethel         1,067         854         780         -27%         -9%           Chevak         134         18         0         N/S         N/S           Cordova         103         57         67         -35%         18%           Carigi         276         306         327         18%         7%           Delta Junction         135         96         65         5-22%         -32%           Dillingham         402         465         472         17%         2%           Bair         194         440         176         -9%         26%           Fairbanks         3,063         3,296         2,773 <t< td=""><td>Anchorage</td><td>11,281</td><td>9,785</td><td>9,164</td><td>-19%</td><td>-6%</td></t<>	Anchorage	11,281	9,785	9,164	-19%	-6%
Aniak         111         118         143         29%         21%           Barrow         534         495         393         26%         -21%           Bethel         1,067         854         780         -27%         -91%           Chevak         134         18         0         N/S         N/S           Chevak         134         18         0         N/S         N/S           Cordova         103         57         67         -35%         18%           Cordova         103         57         67         -35%         18%           Delta Junction         135         96         65         -52%         -32%           Delta Junction         135         96         65         -52%         -32%           Emmonak         194         140         176         -9%         26%           Emmonak         194         140         176         -9%         26%           Fairbanks         3,063         3,296         2,773         -9%         -16%           Fairbanks         3,063         3,296         2,773         -9%         -16%           Galena         98         84 <th< td=""><td></td><td></td><td>•</td><td></td><td></td><td></td></th<>			•			
Barrow         534         495         393         -26%         -21%           Bethel         1,067         854         780         -27%         -9%           Chevak         134         18         0         N/S         N/S           Chevak         134         18         0         N/S         N/S           Cordova         103         57         67         -35%         18%           Cordova         103         57         67         -35%         18%           Cordova         276         306         327         18%         7%           Delta Junction         135         96         65         -52%         -32%           Billingham         402         465         472         17%         2%           Emmonak         194         140         176         -9%         26%           Fairbanks         3,063         3,296         2,773         -9%         -16%           Fort Yukon         87         36         44         -49%         22%           Galena         98         84         54         -45%         -36%           Glennallen         186         152         123 <td>U</td> <td>111</td> <td>118</td> <td>143</td> <td></td> <td></td>	U	111	118	143		
Bethel         1,067         854         780         -27%         -9%           Chewak         134         18         0         N/S         N/S           Cordova         103         57         67         -35%         18%           Cordova         103         57         67         -35%         18%           Cordova         276         306         327         18%         7%           Delta Junction         135         96         65         -52%         -32%           Dillingham         402         465         472         17%         2%           Emmonak         194         140         176         -9%         26%           Emmonak         194         140         176         -9%         -16%           Fairbanks         3,063         3,296         2,773         -9%         -16%           Fort Yukon         87         36         44         -49%         22%           Galena         98         84         54         -45%         -36%           Glennallen         186         152         123         34%         5%           Homer         467         482         467 <td></td> <td>534</td> <td></td> <td></td> <td>-26%</td> <td></td>		534			-26%	
Chevak         134         18         0         N/S         N/S           Cordova         103         57         67         -35%         18%           Craig         276         306         327         18%         7%           Della Junction         135         96         65         -52%         -32%           Dillingham         402         465         472         17%         2%           Emmonak         194         140         176         -9%         26%           Fairbanks         3,063         3,296         2,773         -9%         -16%           Fort Yukon         87         36         44         -49%         -22%           Galena         98         84         54         -45%         -36%           Glennallen         186         152         123         -34%         -19%           Homer         467         482         467         0%         -3%           Homer         467         482         467         0%         -3%           Homer         467         482         467         0%         -3%           Homer         467         482         467		1.067	854			
Cordova         103         57         67         -35%         18%           Craig         276         306         327         18%         7%           Delta Junction         135         96         65         -52%         -32%           Dillingham         402         465         472         17%         2%           Emmonak         194         140         176         -9%         26%           Fairbanks         3,063         3,296         2,773         -9%         -16%           Fort Yukon         87         36         44         -49%         22%           Galena         98         84         54         -45%         -36%           Glennallen         186         152         123         -34%         -19%           Haines         71         49         49         -31%         0%           Honder         467         482         467         0%         -3%           Hooper Bay         148         266         320         116%         20%           Juneau         1,202         1,192         1,253         4%         5%           Kake         26         23         18 <td>Chevak</td> <td></td> <td>18</td> <td>0</td> <td>N/S</td> <td></td>	Chevak		18	0	N/S	
Craig         276         306         327         18%         7%           Delta Junction         135         96         65         -52%         -32%           Dillingham         402         465         472         117%         2%           Emmonak         194         140         176         -9%         26%           Fairbanks         3,063         3,296         2,773         -9%         -16%           Fort Yukon         87         36         44         -49%         22%           Galena         98         84         54         -45%         -36%           Glennallen         186         152         123         -34%         -19%           Haines         71         49         49         -31%         0%           Homer         467         482         467         0%         -3%           Hoonah         40         57         30         -25%         -47%           Homer         467         482         467         0%         -3%           Juneau         1,202         1,192         1,253         4%         5%           Kake         26         23         18	Cordova	103	57	67		
Delta Junction         135         96         65         -52%         -32%           Dillingham         402         465         472         17%         2%           Emmonak         194         140         176         -9%         26%           Fairbanks         3,063         3,296         2,773         -9%         -16%           Fort Yukon         87         36         44         -49%         22%           Galena         98         84         54         -45%         -36%           Glennallen         186         152         123         -34%         -19%           Haines         71         49         49         -31%         0%           Homer         467         482         467         0%         -3%           Hooper Bay         148         266         320         116%         20%           Juneau         1,202         1,192         1,253         4%         5%           Kake         26         23         18         -31%         -22%           Kenai         1,713         1,628         1,601         -7%         -2%           Ketchikan         822         741		276	306	327		7%
Dillingham         402         465         472         17%         2%           Emmonak         194         140         176         -9%         26%           Fairbanks         3,063         3,296         2,773         -9%         -16%           Fort Yukon         87         36         44         -49%         22%           Galena         98         84         54         -45%         -36%           Glennallen         186         152         123         -34%         -19%           Haines         71         49         49         -31%         0%           Homer         467         482         467         0%         -3%           Hoonah         40         57         30         -25%         -47%           Hooper Bay         148         266         320         116%         20%           Juneau         1,202         1,192         1,253         4%         5%           Kake         26         23         18         -31%         -22%           Kenai         1,713         1,628         1,601         -7%         -2%           Ketchikan         822         741         653<	Ū	135	96	65		-32%
Emmonak         194         140         176         -9%         26%           Fairbanks         3,063         3,296         2,773         -9%         -16%           Fort Yukon         87         36         44         -49%         22%           Galena         98         84         54         -45%         -36%           Glennallen         186         152         123         -34%         -19%           Haines         71         49         49         -31%         0%           Homer         467         482         467         0%         -3%           Hoonah         40         57         30         -25%         -47%           Hooper Bay         148         266         320         116%         20%           Juneau         1,202         1,192         1,253         4%         5%           Kake         26         23         18         -31%         -22%           Kenai         1,713         1,628         1,601         -7%         -2%           Ketchikan         822         741         653         -21%         -12%           Kodzak         595         694         647 </td <td></td> <td>402</td> <td>465</td> <td>472</td> <td></td> <td></td>		402	465	472		
Fort Yukon 87 36 44 -49% 22% Galena 98 84 54 -45% -36% Glennallen 186 152 123 -34% -19% Haines 71 49 49 -31% 0% Homer 467 482 467 0% -3% Hoonah 40 57 30 -25% -47% Hooper Bay 148 266 320 116% 20% Juneau 1,202 1,192 1,253 4% 5% Ketchikan 822 741 653 -21% -12% Kodiak 595 694 647 9% -7% Kotzebue 637 714 665 4% -7% Nenana 233 213 153 -34% -28% Petersburg 113 123 62 -45% -50% Sand Point 113 116 85 -25% -27% Seward 407 383 310 -24% -19% Sitka 338 326 323 -4% -1% St. Paul 57 71 29 -49% -59% Tanana 9 11 0 N/S N/S N/S N/S N/S St. Mary's 141 117 162 15% 38% Unalaska 182 184 200 10% 9% Valdez 247 188 158 -36% -16% Wrangell 113 76 65 -42% -14% Yakutat 33 33 18 -45% -45% Total 29,562 28,009 25,887 -12% -8% Total 29,562 28,009 25,887 -12% -8% Total District 18,819 17,573 16,468 -12% -6%	•	194	140	176	-9%	26%
Fort Yukon 87 36 44 -49% 22% Galena 98 84 54 -45% -36% Glennallen 186 152 123 -34% -19% Haines 71 49 49 -31% 0% Homer 467 482 467 0% -3% Hoonah 40 57 30 -25% -47% Hooper Bay 148 266 320 116% 20% Juneau 1,202 1,192 1,253 4% 5% Ketchikan 822 741 653 -21% -12% Kodiak 595 694 647 9% -7% Kotzebue 637 714 665 4% -7% Nenana 233 213 153 -34% -28% Petersburg 113 123 62 -45% -50% Sand Point 113 116 85 -25% -27% Seward 407 383 310 -24% -19% Sitka 338 326 323 -4% -1% St. Paul 57 71 29 -49% -59% Tanana 9 11 0 N/S N/S N/S N/S N/S St. Mary's 141 117 162 15% 38% Unalaska 182 184 200 10% 9% Valdez 247 188 158 -36% -16% Wrangell 113 76 65 -42% -14% Yakutat 33 33 18 -45% -45% Total 29,562 28,009 25,887 -12% -8% Total 29,562 28,009 25,887 -12% -8% Total District 18,819 17,573 16,468 -12% -6%	Fairbanks	3,063	3,296	2,773	-9%	-16%
Galena         98         84         54         -45%         -36%           Glennallen         186         152         123         -34%         -19%           Haines         71         49         49         -31%         0%           Homer         467         482         467         0%         -3%           Hoonah         40         57         30         -25%         -47%           Hooper Bay         148         266         320         116%         20%           Juneau         1,202         1,192         1,253         4%         5%           Kake         26         23         18         -31%         -22%           Kenai         1,713         1,628         1,601         -7%         -2%           Ketchikan         822         741         663         -21%         -12%           Kodiak         595         694         647         9%         -7%           Kotzebue         637         714         665         4%         -7%           McGrath         8         22         2         N/S         N/S           Nakenek         246         244         221	Fort Yukon		•	44		
Glennallen         186         152         123         -34%         -19%           Haines         71         49         49         -31%         0%           Homer         467         482         467         0%         -3%           Hoonah         40         57         30         -25%         -47%           Hooper Bay         148         266         320         116%         20%           Juneau         1,202         1,192         1,253         4%         5%           Kake         26         23         18         -31%         -22%           Kenai         1,713         1,628         1,601         -7%         -2%           Ketchikan         822         741         663         -21%         -12%           Kodiak         595         694         647         9%         -7%           Kotzebue         637         714         665         4%         -7%           McGrath         8         22         2         N/S         N/S           Naknek         246         244         221         -10%         -9%           Nemana         233         213         153 <td< td=""><td>Galena</td><td>98</td><td>84</td><td>54</td><td></td><td></td></td<>	Galena	98	84	54		
Haines 71 49 49 -31% 0% Homer 467 482 467 0% -3% Hoonah 40 57 30 -25% -47% Hooper Bay 148 266 320 116% 20% Juneau 1,202 1,192 1,253 4% 5% Kake 26 23 18 -31% -22% Kenai 1,713 1,628 1,601 -7% -2% Ketchikan 822 741 653 -21% -12% Kodiak 595 694 647 9% -7% Kotzebue 637 714 665 4% -7% McGrath 8 22 2 N/S N/S Naknek 246 244 221 -10% -9% Nenana 233 213 153 -34% -28% Nome 912 799 662 -27% -17% Palmer 2,820 3,124 2,924 4% -6% Petersburg 113 123 62 -45% -50% Sand Point 113 116 85 -25% -27% Seward 407 383 310 -24% -19% Sitka 338 326 323 -4% -1% Skagway 20 18 8 N/S N/S St. Mary's 141 117 162 15% 38% St. Paul 57 71 29 -49% -59% Tanana 9 11 0 N/S N/S Tok 77 100 67 -13% -33% Unalakleet 85 104 137 61% -33% Unalakleet 85 104 137 61% -33% Valdez 247 188 158 -36% -16%		186	152	123		
Homer         467         482         467         0%         -3%           Hoonah         40         57         30         -25%         -47%           Hooper Bay         148         266         320         116%         20%           Juneau         1,202         1,192         1,253         4%         5%           Kake         26         23         18         -31%         -22%           Kenai         1,713         1,628         1,601         -7%         -2%           Ketchikan         822         741         653         -21%         -12%           Kodiak         595         694         647         9%         -7%           Kotzebue         637         714         665         4%         -7%           McGrath         8         22         2         N/S         N/S           Name         246         244         221         -10%         -9%           Nome         912         799         662         -27%         -17%           Palmer         2,820         3,124         2,924         4%         -6%           Petersburg         113         116         85						
Hoonah   40   57   30   -25%   -47%   Hooper Bay   148   266   320   116%   20%   Juneau   1,202   1,192   1,253   4%   5%   Kake   26   23   18   -31%   -22%   Kenai   1,713   1,628   1,601   -7%   -2%   Ketchikan   822   741   653   -21%   -12%   Kodiak   595   694   647   9%   -7%   Kotzebue   637   714   665   4%   -7%   McGrath   8   22   2   N/S   N/S   Naknek   246   244   221   -10%   -9%   Nenana   233   213   153   -34%   -28%   Nome   912   799   662   -27%   -17%   Palmer   2,820   3,124   2,924   4%   -6%   -6%   Sand Point   113   116   85   -25%   -27%   Seward   407   383   310   -24%   -19%   Sitka   338   326   323   -4%   -1%   Skagway   20   18   8   N/S   N/S   St. Mary's   141   117   162   15%   38%   St. Paul   57   71   29   -49%   -59%   Tanana   9   11   0   N/S   N/S   Tok   77   100   67   -13%   -33%   Unalaska   182   184   200   10%   9%   Valdez   247   188   158   -36%   -16%   Valdet   33   33   18   -45%   -45%   Total   29,562   28,009   25,887   -12%   -6%   -12%   3rd District   18,819   17,573   16,468   -12%   -6%		467		467		
Hooper Bay						
Juneau         1,202         1,192         1,253         4%         5%           Kake         26         23         18         -31%         -22%           Kenai         1,713         1,628         1,601         -7%         -2%           Ketchikan         822         741         653         -21%         -12%           Kodiak         595         694         647         9%         -7%           Kotzebue         637         714         665         4%         -7%           McGrath         8         22         2         N/S         N/S           Naknek         246         2244         221         -10%         -9%           Nenana         233         213         153         -34%         -28%           Nome         912         799         662         -27%         -17%           Palmer         2,820         3,124         2,924         4%         -6%           Petersburg         113         123         62         -45%         -50%           Sand Point         113         116         85         -25%         -27%           Seward         407         383         310 <td></td> <td></td> <td></td> <td></td> <td></td> <td></td>						
Kake         26         23         18         -31%         -22%           Kenai         1,713         1,628         1,601         -7%         -2%           Ketchikan         822         741         653         -21%         -12%           Kodiak         595         694         647         9%         -7%           Kotzebue         637         714         665         4%         -7%           McGrath         8         22         2         N/S         N/S           Naknek         246         244         221         -10%         -9%           Namana         233         213         153         -34%         -28%           Nome         912         799         662         -27%         -17%           Palmer         2,820         3,124         2,924         4%         -6%           Petersburg         113         116         85         -25%         -27%           Sand Point         113         116         85         -25%         -27%           Seward         407         383         310         -24%         -19%           Sitka         338         326         323	. ,					
Kenai         1,713         1,628         1,601         -7%         -2%           Ketchikan         822         741         653         -21%         -12%           Kodiak         595         694         647         9%         -7%           Kotzebue         637         714         665         4%         -7%           McGrath         8         22         2         N/S         N/S           Naknek         246         244         221         -10%         -9%           Nenana         233         213         153         -34%         -28%           Nome         912         799         662         -27%         -17%           Palmer         2,820         3,124         2,924         4%         -6%           Petersburg         113         123         62         -45%         -50%           Sand Point         113         116         85         -25%         -27%           Seward         407         383         310         -24%         -19%           Sitka         338         326         323         -4%         -1%           Skagway         20         18         8		•				
Ketchikan         822         741         653         -21%         -12%           Kodiak         595         694         647         9%         -7%           Kotzebue         637         714         665         4%         -7%           McGrath         8         22         2         N/S         N/S           Naknek         246         244         221         -10%         -9%           Nenana         233         213         153         -34%         -28%           Nome         912         799         662         -27%         -17%           Palmer         2,820         3,124         2,924         4%         -6%           Petersburg         113         123         62         -45%         -50%           Sand Point         113         116         85         -25%         -27%           Seward         407         383         310         -24%         -19%           Sitka         338         326         323         -4%         -1%           Skagway         20         18         8         N/S         N/S           St. Mary's         141         117         162						
Kodiak         595         694         647         9%         -7%           Kotzebue         637         714         665         4%         -7%           McGrath         8         22         2         N/S         N/S           Naknek         246         244         221         -10%         -9%           Nenana         233         213         153         -34%         -28%           Nome         912         799         662         -27%         -17%           Palmer         2,820         3,124         2,924         4%         -6%           Petersburg         113         123         62         -45%         -50%           Sand Point         113         116         85         -25%         -27%           Sitka         338         326		,	•	•		
Kotzebue         637         714         665         4%         -7%           McGrath         8         22         2         N/S         N/S           Naknek         246         244         221         -10%         -9%           Nenana         233         213         153         -34%         -28%           Nome         912         799         662         -27%         -17%           Palmer         2,820         3,124         2,924         4%         -6%           Petersburg         113         123         62         -45%         -50%           Sand Point         113         116         85         -25%         -27%           Seward         407         383         310         -24%         -19%           Seward         407         383         326         323         -4%         -19%           Skagway         20         18         8         N/S         N/S           St. Mary's         141         117         162         15%         38%           St. Paul         57         71         29         -49%         -59%           Tanana         9         11						
McGrath         8         22         2         N/S         N/S           Naknek         246         244         221         -10%         -9%           Nenana         233         213         153         -34%         -28%           Nome         912         799         662         -27%         -17%           Palmer         2,820         3,124         2,924         4%         -6%           Petersburg         113         123         62         -45%         -50%           Sand Point         113         116         85         -25%         -27%           Seward         407         383         310         -24%         -19%           Seward         407         383         310         -24%         -19%           Sitka         338         326         323         -4%         -1%           Skagway         20         18         8         N/S         N/S           St. Mary's         141         117         162         15%         38%           St. Paul         57         71         29         -49%         -59%           Tanana         9         11         0 <t< td=""><td></td><td></td><td></td><td></td><td></td><td></td></t<>						
Naknek         246         244         221         -10%         -9%           Nenana         233         213         153         -34%         -28%           Nome         912         799         662         -27%         -17%           Palmer         2,820         3,124         2,924         4%         -6%           Petersburg         113         123         62         -45%         -50%           Sand Point         113         116         85         -25%         -27%           Sand Point         113         116         85         -25%         -27%           Seward         407         383         310         -24%         -19%           Seward         407         383         310         -24%         -19%           Seward         407         383         310         -24%         -19%           Seward         407         383         326         323         -4%         -19%           Sitka         338         326         323         -4%         -1%           Skagway         20         18         8         N/S         N/S           St. Mary's         141         117						
Nenana         233         213         153         -34%         -28%           Nome         912         799         662         -27%         -17%           Palmer         2,820         3,124         2,924         4%         -6%           Petersburg         113         123         62         -45%         -50%           Sand Point         113         116         85         -25%         -27%           Seward         407         383         310         -24%         -19%           Seward         407         383         310         -24%         -19%           Seward         407         383         310         -24%         -19%           Seward         407         383         326         323         -4%         -19%           Sitka         338         326         323         -4%         -1%           Skagway         20         18         8         N/S         N/S           St. Mary's         141         117         162         15%         38%           St. Paul         57         71         29         -49%         -59%           Tok         77         100						
Nome         912         799         662         -27%         -17%           Palmer         2,820         3,124         2,924         4%         -6%           Petersburg         113         123         62         -45%         -50%           Sand Point         113         116         85         -25%         -27%           Sand Point         113         116         85         -25%         -27%           Sand Point         113         116         85         -25%         -27%           Seward         407         383         310         -24%         -19%           Seward         407         383         310         -24%         -19%           Sitka         338         326         323         -4%         -19%           Skagway         20         18         8         N/S         N/S           St. Mary's         141         117         162         15%         38%           St. Paul         57         71         29         -49%         -59%           Tanana         9         11         0         N/S         N/S           Tok         77         100         67						
Palmer         2,820         3,124         2,924         4%         -6%           Petersburg         113         123         62         -45%         -50%           Sand Point         113         116         85         -25%         -27%           Seward         407         383         310         -24%         -19%           Sitka         338         326         323         -4%         -1%           Skagway         20         18         8         N/S         N/S           St. Mary's         141         117         162         15%         38%           St. Paul         57         71         29         -49%         -59%           Tanana         9         11         0         N/S         N/S           Tok         77         100         67         -13%         -33%           Unalakleet         85         104         137         61%         32%           Unalaska         182         184         200         10%         9%           Valdez         247         188         158         -36%         -16%           Wrangell         113         76         65				662		
Petersburg         113         123         62         -45%         -50%           Sand Point         113         116         85         -25%         -27%           Seward         407         383         310         -24%         -19%           Sitka         338         326         323         -4%         -1%           Skagway         20         18         8         N/S         N/S           St. Mary's         141         117         162         15%         38%           St. Paul         57         71         29         -49%         -59%           Tanana         9         11         0         N/S         N/S           Tok         77         100         67         -13%         -33%           Unalakleet         85         104         137         61%         32%           Unalaska         182         184         200         10%         9%           Valdez         247         188         158         -36%         -16%           Wrangell         113         76         65         -42%         -14%           Yakutat         33         33         18         -		2.820	3.124	2.924		
Sand Point         113         116         85         -25%         -27%           Seward         407         383         310         -24%         -19%           Sitka         338         326         323         -4%         -1%           Skagway         20         18         8         N/S         N/S           St. Mary's         141         117         162         15%         38%           St. Paul         57         71         29         -49%         -59%           Tanana         9         11         0         N/S         N/S           Tok         77         100         67         -13%         -33%           Unalakleet         85         104         137         61%         32%           Unalaska         182         184         200         10%         9%           Valdez         247         188         158         -36%         -16%           Wrangell         113         76         65         -42%         -14%           Yakutat         33         33         18         -45%         -45%           Total         29,562         28,009         25,887		•	•	,		
Seward         407         383         310         -24%         -19%           Sitka         338         326         323         -4%         -1%           Skagway         20         18         8         N/S         N/S           St. Mary's         141         117         162         15%         38%           St. Paul         57         71         29         -49%         -59%           Tanana         9         11         0         N/S         N/S           Tok         77         100         67         -13%         -33%           Unalakleet         85         104         137         61%         32%           Unalaska         182         184         200         10%         9%           Valdez         247         188         158         -36%         -16%           Wrangell         113         76         65         -42%         -14%           Yakutat         33         33         18         -45%         -45%           Total         29,562         28,009         25,887         -12%         -8%           1st District         2,168         2,112         1,857	Ū					
Sitka         338         326         323         -4%         -1%           Skagway         20         18         8         N/S         N/S           St. Mary's         141         117         162         15%         38%           St. Paul         57         71         29         -49%         -59%           Tanana         9         11         0         N/S         N/S           Tok         77         100         67         -13%         -33%           Unalakleet         85         104         137         61%         32%           Unalaska         182         184         200         10%         9%           Valdez         247         188         158         -36%         -16%           Wrangell         113         76         65         -42%         -14%           Yakutat         33         33         18         -45%         -45%           Total         29,562         28,009         25,887         -12%         -8%           1st District         3,070         2,953         2,823         -8%         -4%           2nd District         2,168         2,112         1						
Skagway         20         18         8         N/S         N/S           St. Mary's         141         117         162         15%         38%           St. Paul         57         71         29         -49%         -59%           Tanana         9         11         0         N/S         N/S           Tok         77         100         67         -13%         -33%           Unalakleet         85         104         137         61%         32%           Unalaska         182         184         200         10%         9%           Valdez         247         188         158         -36%         -16%           Wrangell         113         76         65         -42%         -14%           Yakutat         33         33         18         -45%         -45%           Total         29,562         28,009         25,887         -12%         -8%           1st District         3,070         2,953         2,823         -8%         -4%           2nd District         2,168         2,112         1,857         -14%         -12%           3rd District         18,819         17,573 </td <td></td> <td></td> <td></td> <td></td> <td></td> <td></td>						
St. Mary's         141         117         162         15%         38%           St. Paul         57         71         29         -49%         -59%           Tanana         9         11         0         N/S         N/S           Tok         77         100         67         -13%         -33%           Unalakleet         85         104         137         61%         32%           Unalaska         182         184         200         10%         9%           Valdez         247         188         158         -36%         -16%           Wrangell         113         76         65         -42%         -14%           Yakutat         33         33         18         -45%         -45%           Total         29,562         28,009         25,887         -12%         -8%           1st District         3,070         2,953         2,823         -8%         -4%           2nd District         2,168         2,112         1,857         -14%         -12%           3rd District         18,819         17,573         16,468         -12%         -6%						
St. Paul         57         71         29         -49%         -59%           Tanana         9         11         0         N/S         N/S           Tok         77         100         67         -13%         -33%           Unalakleet         85         104         137         61%         32%           Unalaska         182         184         200         10%         9%           Valdez         247         188         158         -36%         -16%           Wrangell         113         76         65         -42%         -14%           Yakutat         33         33         18         -45%         -45%           Total         29,562         28,009         25,887         -12%         -8%           1st District         3,070         2,953         2,823         -8%         -4%           2nd District         2,168         2,112         1,857         -14%         -12%           3rd District         18,819         17,573         16,468         -12%         -6%						
Tanana         9         11         0         N/S         N/S           Tok         77         100         67         -13%         -33%           Unalakleet         85         104         137         61%         32%           Unalaska         182         184         200         10%         9%           Valdez         247         188         158         -36%         -16%           Wrangell         113         76         65         -42%         -14%           Yakutat         33         33         18         -45%         -45%           Total         29,562         28,009         25,887         -12%         -8%           1st District         3,070         2,953         2,823         -8%         -4%           2nd District         2,168         2,112         1,857         -14%         -12%           3rd District         18,819         17,573         16,468         -12%         -6%	•			29		
Tok 77 100 67 -13% -33% Unalakleet 85 104 137 61% 32% Unalaska 182 184 200 10% 9%  Valdez 247 188 158 -36% -16%  Wrangell 113 76 65 -42% -14%  Yakutat 33 33 18 -45% -45%  Total 29,562 28,009 25,887 -12% -8%  1st District 3,070 2,953 2,823 -8% -4% 2nd District 2,168 2,112 1,857 -14% -12% 3rd District 18,819 17,573 16,468 -12% -6%						
Unalakleet         85         104         137         61%         32%           Unalaska         182         184         200         10%         9%           Valdez         247         188         158         -36%         -16%           Wrangell         113         76         65         -42%         -14%           Yakutat         33         33         18         -45%         -45%           Total         29,562         28,009         25,887         -12%         -8%           1st District         3,070         2,953         2,823         -8%         -4%           2nd District         2,168         2,112         1,857         -14%         -12%           3rd District         18,819         17,573         16,468         -12%         -6%						
Unalaska         182         184         200         10%         9%           Valdez         247         188         158         -36%         -16%           Wrangell         113         76         65         -42%         -14%           Yakutat         33         33         18         -45%         -45%           Total         29,562         28,009         25,887         -12%         -8%           1st District         3,070         2,953         2,823         -8%         -4%           2nd District         2,168         2,112         1,857         -14%         -12%           3rd District         18,819         17,573         16,468         -12%         -6%						
Valdez         247         188         158         -36%         -16%           Wrangell         113         76         65         -42%         -14%           Yakutat         33         33         18         -45%         -45%           Total         29,562         28,009         25,887         -12%         -8%           1st District         3,070         2,953         2,823         -8%         -4%           2nd District         2,168         2,112         1,857         -14%         -12%           3rd District         18,819         17,573         16,468         -12%         -6%						
Wrangell         113         76         65         -42%         -14%           Yakutat         33         33         18         -45%         -45%           Total         29,562         28,009         25,887         -12%         -8%           1st District         3,070         2,953         2,823         -8%         -4%           2nd District         2,168         2,112         1,857         -14%         -12%           3rd District         18,819         17,573         16,468         -12%         -6%						
Yakutat         33         33         18         -45%         -45%           Total         29,562         28,009         25,887         -12%         -8%           1st District         3,070         2,953         2,823         -8%         -4%           2nd District         2,168         2,112         1,857         -14%         -12%           3rd District         18,819         17,573         16,468         -12%         -6%						
Total         29,562         28,009         25,887         -12%         -8%           1st District         3,070         2,953         2,823         -8%         -4%           2nd District         2,168         2,112         1,857         -14%         -12%           3rd District         18,819         17,573         16,468         -12%         -6%						
2nd District 2,168 2,112 1,857 -14% -12% 3rd District 18,819 17,573 16,468 -12% -6%	Total	29,562	28,009	25,887		-8%
2nd District 2,168 2,112 1,857 -14% -12% 3rd District 18,819 17,573 16,468 -12% -6%	1st District	3.070	2,953	2,823	-8%	-4%
3rd District 18,819 17,573 16,468 -12% -6%		•				
4th District 5,505 5,371 4,739 -14% -12%	4th District	5,505	5,371	4,739	-14%	-12%

Table 5.09. Misdemeanor Filings by Case Type FY 15

Court	Person	Property	Drugs	Weapon	Public order	DUI	Reckless driving	Motor vehicle — other	Protective order violation	Fish & Game	Other	Total
Anchorage	1,562	1,991	140	94	1,198	1,154	46	1,778	28	9	1,164	9,164
Angoon	6	4	0	0	1	0	0	3	0	0	3	17
Aniak	60	14	0	2	8	18	1	6	1	9	24	143
Barrow	118	20	13	3	91	30	4	18	9	9	78	393
Bethel	265	99	6	7	170	95	2	33	9	9	85	780
Chevak	0	0	0	0	0	0	0	0	0	0	0	0
Cordova	10	13	3	0	11	7	1	11	1	3	7	67
Craig	40	26	7	2	33	30	3	68	2	9	107	327
Delta Junction	8	1	1	0	2	12	0	17	0	11	13	65
Dillingham	87	62	5	2	98	36	1	44	9	52	76	472
Emmonak	77	11	0	3	40	24	0	2	1	0	18	176
Fairbanks	387	500	38	24	289	423	19	463	51	20	559	2,773
Fort Yukon	16	1	0	1	4	11	0	1	1	3	6	44
Galena	18	11	1	0	4	5	2	1	0	1	11	54
Glennallen	22	8	3	4	22	18	5	23	0	7	11	123
Haines	6	6	0	0	2	5	2	9	3	12	4	49
Homer	38	77	11	5	30	77	1	147	6	36	39	467
Hoonah	9	2	0	0	5	4	0	2	0	1	7	30
Hooper Bay	149	21	0	2	69	39	1	3	10	0	26	320
Juneau	257	287	16	7	240	152	9	58	44	14	169	1,253
Kake	7	3	0	0	1	4	0	2	1	0	0	18
Kenai	170	208	67	13	118	247	6	472	35	72	193	1,601
Ketchikan	80	111	19	3	144	63	0	94	11	13	115	653
Kodiak	90	112	4	2	125	61	2	125	10	23	93	647
Kotzebue	237	122	0	2	143	41	2	26	20	6	66	665
McGrath	2	0	0	0	0	0	0	0	0	0	0	2
Naknek	16	3	9	0	12	20	0	10	0	140	11	221
Nenana	23	7	26	1	8	28	0	39	0	6	15	153
Nome	179	76	4	6	146	44	3	61	12	4	127	662
Palmer	323	458	105	22	182	484	28	1,063	38	35	186	2,924
Petersburg	15	10	1	1	11	6	0	5	0	5	8	62
Sand Point	20	8	3	0	9	16	2	20	0	1	6	85
Seward	32	25	29	2	35	64	3	82	2	14	22	310
Sitka	29	38	12	1	26	53	0	73	5	23	63	323
Skagway	2	0	0	0	0	1	0	5	0	0	0	8
St. Mary's	84	11	0	0	28	24	0	0	1	2	12	162
St. Paul	12	3	0	0	5	3	1	0	0	0	5	29
Tanana	0	0	0	0	0	0	0	0	0	0	0	0
Tok	7	11	0	2	3	7	1	24	3	3	6	67
Unalakleet	66	15	0	5	17	12	1	1	0	3	17	137
Unalaska	21	38	1	0	24	40	4	26	1	18	27	200
Valdez	26	10	0	2	32	46	0	24	1	2	15	158
Wrangell	9	8	4	1	16	40	0	10	1	1	11	65
Yakutat	0	0	0	0	1	6	1	6	0	2	2	18
Total		4,431	528	219	3,403	3,414	151	4,855	316	578	3,407	25,887
% of total	17.7	17.1	2.0	0.9	13.1	13.2	0.6	18.8	1.2	2.2	13.2	100.0
1st District	460	495	59	15	480	328	15	335	67	80	489	2,823
2nd District	600	233	17	16	397	127	10	106	41	22	288	1,857
3rd District	2,429	3,016	380	146	1,901	2,273	100	3,825	131	412	1,855	16,468
4th District	1,096	687	72	42	625	686	26	589	77	64	775	4,739

## Table 5.10. Misdemeanor Case Types FY 15

Person

Homicide

Assault

Reckless Endangerment

Kidnapping

Custodial Interference Human Trafficking Sex Offenses Robbery Extortion

**Property** 

Theft Burglary

Coercion

Criminal Trespass Vehicle Theft Arson

Criminal Mischief

**Business and Commercial Offenses** 

**Drugs** 

Misconduct Involving a Controlled Substance Manufacture, Delivery or Possession of Imitation Controlled Substance

Weapons

Misconduct Involving Weapons Criminal Possession of Explosives Unlawful Furnishing of Explosives **Public Order** 

Riot

Disorderly Conduct Harassment

Indecent Viewing or Photography

Possess or Distribute Child Pornography

Cruelty to Animals
Recruiting Gang Members

Gambling

Alcohol Licensing Laws

**Motor Vehicle DUI** 

**Motor Vehicle Reckless Driving** 

**Motor Vehicle Other** 

**Protection Order Violation** 

**Fish and Game** 

Other

Offenses against Public Administration

Offenses against Family and

Vulnerable Adults

All other offenses, including cases in which a charging document was never filed

Criminal cases typically contain multiple charges. The Alaska Court System categorizes cases for reporting purposes based on the most serious charge.

In FY07 the Alaska Court System changed the way it categorizes criminal cases for annual reporting. The categories now conform to the National Center for State Courts' national model for caseload statistical reporting. This change is intended to make Alaska statistics easier to compile, understand, and compare to those of other jurisdictions.

Table 5.11. Misdemeanor Case Dispositions FY 13 - FY 15

				Change		
				FY 13	FY 14	
ourt	FY 13	FY 14	FY 15	to FY 15	to FY 15	
Anchorage	11,519	10,065	9,335	-19%	-7%	
Angoon	21	9	21	0%	N/S	
Aniak	102	113	133	30%	18%	
Barrow	472	527	405	-14%	-23%	
Bethel	1,120	857	827	-26%	-4%	
Chevak	131	27	1	N/S	N/S	
Cordova	130	79	62	-52%	-22%	
Craig	253	307	319	26%	4%	
Delta Junction	131	97	61	-53%	-37%	
Dillingham	337	494	479	42%	-3%	
Emmonak	184	145	163	-11%	12%	
Fairbanks	3,068	3,184	3,042	-1%	-4%	
Fort Yukon	97	37	49	-49%	32%	
Galena	91	85	65	-29%	-24%	
Glennallen	178	164	131	-26%	-20%	
Haines	72	52	51	-29%	-2%	
Homer	483	483	510	6%	6%	
Hoonah	36	60	36	0%	-40%	
Hooper Bay	131	258	305	133%	18%	
Juneau	1,252	1,191	1.301	4%	9%	
Kake	26	21	18	-31%	-14%	
Kenai	1,607	1,666	1,683	5%	1%	
Ketchikan	972	738	662	-32%	-10%	
Kodiak	580	677	715	23%	6%	
Kotzebue	711	718	661	-7%	-8%	
McGrath	9	18	6	N/S	N/S	
Naknek	251	225	250	0%	11%	
Nenana	213	199	176	-17%	-12%	
Nome	860	816	658	-23%	-19%	
Palmer	2,774	2,863	2,874	4%	0%	
Petersburg	114	136	61	-46%	-55%	
Sand Point	114	112	103	-10%	-8%	
Seward	349	423	319	-9%	-25%	
Sitka	350	351	320	-9%	-9%	
Skagway	18	14	13	-28%	-7%	
St. Mary's	138	113	162	17%	43%	
St. Paul	55	72	32	-42%	-56%	
Tanana	8	9	5	N/S	N/S	
Tok	86	90	84	-2%	-7%	
Unalakleet	98	86	128	31%	49%	
Unalaska	174	182	193	11%	6%	
Valdez	234	206	155	-34%	-25%	
Wrangell	104	86	64	-38%	-26%	
Yakutat	39	33	20	-49%	-39%	
Total	29,692	28,088	26,658	-10%	-5%	
1st District	3,257	2,998	2,886	-11%	-4%	
2nd District	2,141	2,147	1,852	-13%	-14%	
3rd District	18,785	17,711	16,841	-10%	-5%	
טום בוסנווטנ	5,509	5,232	5,079	-8%	-3%	

Table 5.12. Misdemeanor Case Dispositions by Manner of Disposition FY 15

Stage of disposition

_	At/before arraignment		Between	Between arraignment and trial			Court trial		Jury trial	
Court	Dismiss	Pled guilty	Dismiss	Pled guilty	Other	Guilty	Not guilty	Guilty	Not guilty	Total
Anchorage	802	1,875	2,319	4,271	3	5	0	42	18	9,335
Angoon	0	2	6	13	0	0	0	0	0	21
Aniak	0	52	25	55	0	0	0	0	1	133
Barrow	1	10	248	145	0	0	0	0	1	405
Bethel	0	392	213	216	1	2	0	2	1	827
Chevak	0	0	1	0	0	0	0	0	0	1
Cordova	1	25	12	21	2	0	0	1	0	62
Craig	0	45	103	161	0	0	0	5	5	319
Delta Junction	0	14	23	24	0	0	0	0	0	61
Dillingham	1	138	149	187	0	0	0	0	4	479
Emmonak	0	50	43	70	0	0	0	0	0	163
Fairbanks	151	649	1,057	1,162	8	0	0	11	4	3,042
Fort Yukon	1	2	23	23	0	0	0	0	0	49
Galena	3	5	24	33	0	0	0	0	0	65
Glennallen	0	22	37	70	1	0	0	1	0	131
Haines	0	6	16	29	0	0	0	0	0	51
Homer	0	154	143	207	0	1	0	1	4	510
Hoonah	0	7	8	20	0	0	0	1	0	36
Hooper Bay	1	136	73	95	0	0	0	0	0	305
Juneau	0	29	451	804	5	0	0	9	3	1,301
Kake	0	2	5	9	0	0	0	1	1	18
Kenai	0	430	529	702	8	2	2	7	3	1,683
Ketchikan	1	95	240	312	3	1	1	5	4	662
Kodiak	0	177	308	224	0	0	0	3	3	715
Kotzebue	0	97	146	416	2	0	0	0	0	661
McGrath	0	1	3	2	0	0	0	0	0	6
Naknek	0	59	65	126	0	0	0	0	0	250
Nenana	14	23	79	60	0	0	0	0	0	176
Nome	10	86	267	291	0	0	0	3	1	658
Palmer	3	231	1,042	1,546	10	4	2	24	12	2,874
Petersburg	0	17	19	24	0	1	0	0	0	61
Sand Point	0	19	40	44	0	0	0	0	0	103
Seward	0	76	77	166	0	0	0	0	0	319
Sitka	0	42	88	188	0	0	0	1	1	320
Skagway	0	3	4	5	0	0	0	1	0	13
St. Mary's	0	70	46	43	0	0	0	1	2	162
St. Paul	0	4	15	13	0	0	0	0	0	32 5
Tanana	0	0	3	2	0	0	0	0	0	U
Tok		21	33	28	0	0	0	0	1	420
Unalakleet		26	38	64	0	0	0	0	0	128
Unalaska	0	54	85	54 74	0	0	0	0	0	193
Valdez	0	47	33	74	0	0	0	1	0	155
Wrangell	0	21	9	34 11	0	0	0	0	0	64
Yakutat	0	3	5	11	0	1	0	0	0	20
<b>Total</b> % of total		<b>5,217</b> 19.6	<b>8,153</b> 30.6	<b>12,044</b> 45.2	<b>43</b> 0.2	<b>17</b> 0.0	<b>5</b> 0.0	<b>120</b> 0.4	<b>69</b> 0.3	<b>26,658</b> 100.0
1st District	1	272	954	1,610	8	3	1	23	14	2,886
2nd District		212	699	916		0	0	3	2	1,852
3rd District	807	3,311	4,854	7,705	2 24	12	4	80	44	16,841
4th District		1,415	1,646	1,813	9	2	0	14	9	5,079

Table 5.13. Felony Filings in District Court<sup>1</sup> FY 13 – FY 15

				Change		
				FY 13	FY 14	
Court	FY 13	FY 14	FY 15	to FY 15	to FY 15	
Anchorage	2,982	2,727	2,655	-11%	-3%	
Angoon	2	2	4	N/S	N/S	
Aniak	32	29	39	22%	34%	
Barrow	133	100	83	-38%	-17%	
Bethel	147	155	181	23%	17%	
Chevak	12	2	0	N/S	N/S	
Cordova	18	12	10	N/S	N/S	
Craig	27	31	17	-37%	-45%	
Delta Junction	13	6	10	N/S	N/S	
Dillingham	98	80	69	-30%	-14%	
Emmonak	24	36	29	21%	-19%	
Fairbanks	453	430	450	-1%	5%	
Fort Yukon	11	11	13	18%	18%	
Galena	26	26	15	-42%	-42%	
Glennallen	11	17	22	100%	29%	
Haines	8	5	11	N/S	N/S	
Homer	132	111	71	-46%	-36%	
Hoonah	4	1	1	N/S	N/S	
Hooper Bay	22	31	41	86%	32%	
Juneau	141	147	142	1%	-3%	
Kake	1	3	2	N/S	N/S	
Kenai	379	367	448	18%	22%	
Ketchikan	136	154	145	7%	-6%	
Kodiak	95	94	105	11%	12%	
Kotzebue	142	161	171	20%	6%	
McGrath	4	3	0	N/S	N/S	
Naknek	32	32	20	-37%	-37%	
Nenana	24	24	27	13%	13%	
Nome	116	90	113	-3%	26%	
Palmer	532	568	525	-1%	-8%	
Petersburg	10	17	13	N/S	-24%	
Sand Point	35	22	21	-40%	-5%	
Seward	57	38	62	9%	63%	
Sitka	26	36	50	92%	39%	
Skagway	1	2	1	N/S	N/S	
St. Mary's	27	32	22	-19%	-31%	
St. Paul	14	6	7	N/S	N/S	
Tanana	0	5	0	N/S	N/S	
Tok	4	8	14	N/S	N/S	
Unalakleet	14	34	38	171%	12%	
Unalaska	29	56	32	10%	-43%	
Valdez	16	17	16	0%	-6%	
Wrangell	8	8	2	N/S	N/S	
Yakutat	6	7	3	N/S	N/S	
Total	6,004	5,743	5,700	-5%	-1%	
1st District	370	413	391	6%	-5%	
2nd District	405	385	405	0%	5%	
3rd District	4,430	4,147	4,063	-8%	-2%	
4th District	799	798	841	5%	5%	

This chart is for information purposes only. The totals are not included in the District Court totals. Felony cases are reported as Superior Court cases, regardless of where the case was initiated.

Table 5.14. Post-judgment Filings:
Misdemeanor Petitions to Revoke Probation
FY 13 – FY 15

				Change		
				FY 13	FY 14	
Court	FY 13	FY 14	FY 15	to FY 15	to FY 15	
Anchorage	2,113	1,338	1,237	-41%	-8%	
Angoon	4	0	0	N/S	N/S	
Aniak	35	35	33	-6%	-6%	
Barrow	41	23	5	N/S	N/S	
Bethel	215	234	163	-24%	-30%	
Chevak	109	70	25	-77%	-64%	
Cordova	4	4	0	N/S	N/S	
Craig	16	10	20	25%	N/S	
Delta Junction	16	12	14	-12%	17%	
Dillingham	100	131	174	74%	33%	
Emmonak	70	77	34	-51%	-56%	
Fairbanks	1,021	839	845	-17%	1%	
Fort Yukon	21	2	4	N/S	N/S	
Galena	40	19	31	-22%	63%	
Glennallen	2	8	19	N/S	N/S	
Haines	8	13	4	N/S	N/S	
Homer	87	64	65	-25%	2%	
Hoonah	3	2	2	N/S	N/S	
Hooper Bay	20	92	106	430%	15%	
Juneau	398	476	464	17%	-3%	
Kake	0	0	0	N/S	N/S	
Kenai	512	455	421	-18%	-7%	
Ketchikan	168	150	69	-59%	-54%	
Kodiak	100	144	112	12%	-22%	
Kotzebue	161	215	243	51%	13%	
McGrath	1	2	1	N/S	N/S	
Naknek	12	22	30	150%	36%	
Nenana	19	19	20	5%	5%	
Nome	248	235	197	-21%	-16%	
Palmer	512	617	395	-23%	-36%	
Petersburg	4	10	8	N/S	N/S	
Sand Point	13	11	18	38%	64%	
Seward	51	80	87	71%	9%	
Sitka	83	50	49	-41%	-2%	
Skagway	0	0	0	N/S	N/S	
St. Mary's	46	54	37	-20%	-31%	
St. Paul	1	2	1	N/S	N/S	
Tanana	3	4	1	N/S	N/S	
Tok	25	15	14	-44%	-7%	
Unalakleet	22	19	19	-14%	0%	
Unalaska	7	1	6	N/S	N/S	
Valdez	12	20	24	100%	20%	
Wrangell	32	13	24	-25%	85%	
Yakutat	3	4	0	N/S	N/S	
Total	6,358	5,591	5,021	-21%	-10%	
1st District	719	728	640	-11%	-12%	
2nd District	472	492	464	-2%	-6%	
3rd District	3,526	2,897	2,589	-27%	-11%	
4th District	1,641	1,474	1,328	-19%	-10%	

Table 5.15. Small Claims Case Filings FY 13 – FY 15

				Cha	inge
				FY 13	FY 14
Court	FY 13	FY 14	FY 15	to FY 15	to FY 15
Anchorage	5,297	4,918	4,772	-10%	-3%
Angoon	3	0	1	N/S	N/S
Aniak	7	4	2	N/S	N/S
Barrow	29	32	41	41%	28%
Bethel	35	40	63	80%	58%
Chevak	2	2	0	N/S	N/S
Cordova	9	12	41	N/S	242%
Craig	15	13	20	33%	54%
Delta Junction	23	8	21	-9%	N/S
Dillingham	18	16	21	17%	31%
Emmonak	25	7	1	N/S	N/S
Fairbanks	797	904	1,251	57%	38%
Fort Yukon	5	6	0	N/S	N/S
Galena	3	0	7	N/S	N/S
Glennallen	12	10	11	-8%	N/S
Haines	11	6	17	55%	N/S
Homer	55	110	81	47%	-26%
Hoonah	4	1	35	N/S	N/S
Hooper Bay	2	2	5	N/S	N/S
Juneau	543	612	727		19%
Juneau Kake	1	0		34% N/S	
	333	296	0 338		N/S
Kenai Ketchikan	199	169	183	2%	14%
				-8%	8%
Kodiak	56	40	57	2%	43%
Kotzebue	31	24	27	-13%	13%
McGrath	0	1	0	N/S	N/S
Naknek	13	2	11	-15%	N/S
Nenana	9	10	12	N/S	N/S
Nome	74	157	54	-27%	-66%
Palmer	801	741	817	2%	10%
Petersburg	11	15	29	164%	93%
Sand Point	0	1	3	N/S	N/S
Seward	29	27	21	-28%	-22%
Sitka	41	33	32	-22%	-3%
Skagway	0	3	4	N/S	N/S
St. Mary's	6	8	7	N/S	N/S
St. Paul	0	1	2	N/S	N/S
Tanana	0	0	0	N/S	N/S
Tok	11	9	6	N/S	N/S
Unalakleet	2	33	1	N/S	N/S
Unalaska	14	13	10	N/S	N/S
Valdez	43	37	37	-14%	0%
Wrangell	2	3	24	N/S	N/S
Yakutat	19	12	19	0%	58%
Total	8,590	8,338	8,811	3%	6%
1st District	849	867	1,091	29%	26%
2nd District	136	246	123	-10%	-50%
3rd District	6,680	6,224	6,222	-7%	0%
4th District	925	1,001	1,375	49%	37%

Table 5.16. Small Claims Case Dispositions FY 13 - FY 15

				Change	
				FY 13	FY 14
Court	FY 13	FY 14	FY 15	to FY 15	to FY 15
Anchorage	4,840	5,398	3,975	-18%	-26%
Angoon	0	2	1	N/S	N/S
Aniak	9	1	4	N/S	N/S
Barrow	31	31	35	13%	13%
Bethel	35	39	32	-9%	-18%
Chevak	5	1	2	N/S	N/S
Cordova	8	11	38	N/S	245%
Craig	33	11	21	-36%	91%
Delta Junction	28	6	19	-32%	N/S
Dillingham	13	64	18	38%	-72%
Emmonak	21	11	1	N/S	N/S
Fairbanks	730	891	984	35%	10%
Fort Yukon	18	6	1	N/S	N/S
Galena	2	2	1	N/S	N/S
Glennallen	18	6	14	-22%	N/S
Haines	12	8	11	-8%	N/S
Homer	57	70	119	109%	70%
Hoonah	5	0	17	N/S	N/S
Hooper Bay	1	3	5	N/S	N/S
Juneau	652	537	688	6%	28%
Kake	0	0	0	N/S	N/S
Kenai	324	311	230	-29%	-26%
Ketchikan	181	185	156	-14%	-16%
Kodiak	26	94	45	73%	-52%
Kotzebue	38	30	27	-29%	-10%
McGrath	2	0	1	N/S	N/S
Naknek	16	1	9	N/S	N/S
Nenana	9	8	12	N/S	N/S
Nome	73	118	79	8%	-33%
Palmer	769	729	725	-6%	-1%
Petersburg	12	11	28	133%	155%
Sand Point	0	0	3	N/S	N/S
Seward	16	38	18	13%	-53%
Sitka	39	57	17	-56%	-70%
Skagway	1	2	3	N/S	N/S
St. Mary's	7	5	9	N/S	N/S
St. Paul	1	0	3	N/S	N/S
Tanana	1	0	0	N/S	N/S
Tok	9	12	6	N/S	N/S
Unalakleet	2	1	28	N/S	N/S
Unalaska	9	11	8	N/S	N/S
Valdez	22	52	38	73%	-27%
Wrangell	4	2	15	N/S	N/S
Yakutat	23	6	24	4%	N/S
Total	8,102	8,771	7,470	-8%	-15%
1st District	962	821	981	2%	19%
2nd District	144	180	169	17%	-6%
3rd District	6,119	6,785	5,243	-14%	-23%
4th District	877	985	1,077	23%	9%

3rd District

4th District

1,857

2,589

5,243

1,077

Table 5.17. Small Claims Case Dispositions by Manner of Disposition FY 15

Table 5.18. Civil Protective Order<sup>1</sup> Case Filings FY 13 – FY 15

				Cha	inge
				FY 13	FY 14
Court	FY 13	FY 14	FY 15	to FY 15	to FY 15
Anchorage	3,922	3,729	3,909	0%	5%
Angoon	5	5	3	N/S	N/S
Aniak	18	12	38	111%	217%
Barrow	127	104	130	2%	25%
Bethel	370	281	378	2%	35%
Chevak	20	0	0	N/S	N/S
Cordova	13	5	8	N/S	N/S
Craig	95	112	61	-36%	-46%
Delta Junction	48	29	29	-40%	0%
Dillingham	54	100	95	76%	-5%
Emmonak	38	34	40	5%	18%
Fairbanks	1,003	1,017	978	-2%	-4%
Fort Yukon	8	5	20	N/S	N/S
Galena	20	17	13	-35%	-24%
Glennallen	16	35	16	0%	-54%
Haines	38	26	35	-8%	35%
Homer	114	97	103	-10%	6%
Hoonah	6	3	2	N/S	N/S
Hooper Bay	23	32	29	26%	-9%
Juneau	400	445	403	1%	-9%
Kake	2	6	6	N/S	N/S
Kenai	542	497	441	-19%	-11%
Ketchikan	314	291	221	-30%	-24%
Kodiak	127	141	115	-9%	-18%
Kotzebue	145	135	110	-24%	-19%
McGrath	2	2	0	N/S	N/S
Naknek	12	10	13	8%	N/S
Nenana	13	11	13	0%	18%
Nome	174	195	222	28%	14%
Palmer	812	793	848	4%	7%
Petersburg	20	22	21	5%	-5%
Sand Point	8	8	4	N/S	N/S
Seward	27	37	36	33%	-3%
Sitka	113	103	88	-22%	-15%
Skagway	1	3	10	N/S	N/S
St. Mary's	34	21	24	-29%	14%
St. Paul	1	1	2	N/S	N/S
Tanana	2	0	0	N/S	N/S
Tok	53	59	31	-42%	-47%
Unalakleet	4	6	6	N/S	N/S
Unalaska	13	11	8	N/S	N/S
Valdez	41	33	54	32%	64%
Wrangell	13	12	30	131%	150%
Yakutat	0	2	5	N/S	N/S
Total	8,811	8,487	8,598	-2%	1%
1st District	1,007	1,030	885	-12%	-14%
2nd District	450	440	468	4%	6%
3rd District	5,702	5,497	5,652	-1%	3%
4th District	1,652	1,520	1,593	-4%	5%
	, -	•	,		

The Civil Protective Order case group includes petitions for domestic violence, stalking, and sexual assault protective orders.

Table 5.19. Civil Protective Order<sup>1</sup> Case Dispositions FY 13 – FY 15

				Cha	nge
Court	FY 13	FY 14	FY 15	FY 13 to FY 15	FY 14 to FY 15
Anchorage	3,857	3,692	3,857	0%	4%
Angoon	7	5	3	N/S	N/S
Aniak	16	13	36	125%	177%
Barrow	125	108	131	5%	21%
Bethel	361	286	368	2%	29%
Chevak	21	0	0	N/S	N/S
Cordova	13	4	5	N/S	N/S
Craig	99	114	55	-44%	-52%
Delta Junction	50	29	28	-44%	-3%
Dillingham	41	93	99	141%	6%
Emmonak	38	32	40	5%	25%
Fairbanks	1,010	995	934	-8%	-6%
Fort Yukon	. 8	3	20	N/S	N/S
Galena	13	15	13	0%	-13%
Glennallen	20	35	14	-30%	-60%
Haines	41	23	38	-7%	65%
Homer	112	94	94	-16%	0%
Hoonah	5	2	3	N/S	N/S
Hooper Bay	23	27	29	26%	7%
Juneau	414	432	413	0%	-4%
Kake	1	3	4	N/S	N/S
Kenai	536	508	438	-18%	-14%
Ketchikan	320	289	219	-32%	-24%
Kodiak	123	141	102	-17%	-28%
Kotzebue	145	137	113	-22%	-18%
McGrath	2	2	0	N/S	N/S
Naknek	10	12	11	N/S	-8%
Nenana	10	14	14	N/S	0%
Nome	174	193	221	27%	15%
Palmer	791	781	836	6%	7%
Petersburg	23	21	19	-17%	-10%
Sand Point	8	8	3	N/S	N/S
Seward	28	37	35	25%	-5%
Sitka	109	105	83	-24%	-21%
Skagway	1	3	10	N/S	N/S
St. Mary's	33	20	26	-21%	30%
St. Paul	0	2	2	N/S	N/S
Tanana	2	0	0	N/S	N/S
Tok	56	60	27	-52%	-55%
Unalakleet	4	5	6	-32% N/S	-55% N/S
Unalaska	10	11	10	N/S	N/S
Valdez	38	32	55	45%	72%
Wrangell	11	14	30	45% 173%	114%
Yakutat	0	2	5	N/S	N/S
Total	8,709	8,402	8,449	-3%	1%
		·	,		
1st District	1,031	1,013	882	-14%	-13%
2nd District	448	443	471	5%	6%
3rd District	5,587	5,450	5,561	0%	2%
4th District	1,643	1,496	1,535	-7%	3%

The Civil Protective Order case group includes petitions for domestic violence, stalking, and sexual assault protective orders.

Table 5.20. District Court General Civil Case Filings FY 13 - FY 15

Court         FY 13         FY 14         FY 15         to FY 15         to FY 15         to FY 15           Anchorage         3,587         3,178         3,598         0%         13%           Angoon         0         0         0         N/S         N/S           Aniak         2         0         0         N/S         N/S           Batrow         33         6         15         -55%         N/S           Bethel         44         36         49         11%         36%           Chevak         4         0         0         N/S         N/S           Cordova         4         6         7         N/S         N/S           Cordova         4         6         7         N/S         N/S           Delta Junction         16         8         12         -225%         N/S           Delta Junction         16         8         12         -25%         N/S           Delta Junction         16         8         12         -25%         N/S           Bethallocition         16         8         12         -25%         N/S           Fort Yukon         0         0         <					Change	
Anchorage         3,587         3,178         3,598         0%         13%           Angoon         0         0         0         N/S         N/S           Aniak         2         0         0         N/S         N/S           Barrow         33         6         15         55%         N/S           Bethel         44         36         49         11%         36%           Chevak         4         0         0         N/S         N/S           Cordova         4         6         7         N/S         N/S           Craig         10         13         16         N/S         N/S           Dillingham         20         14         12         -40%         -14%           Emmonak         4         0         0         N/S         N/S           Billingham         20         14         12         -40%         -14%		EV 40	EV 4.4	EV 45		
Angeon 0 0 0 N/S N/S N/S Barrow 33 6 15 55% N/S Berhel 44 36 49 11% 36% Chevak 4 0 0 N/S N/S N/S Cordova 4 6 7 N/S N/S Craig 10 13 16 N/S 23% Delta Junction 16 8 12 -25% N/S Dillingham 20 14 12 -40% -14% Emmonak 4 0 0 N/S N/S Fairbanks 840 795 777 -7% -2% Fort Yukon 0 0 N/S N/S N/S Glennallen 9 3 1 N/S N/S N/S Homer 59 51 67 14% 31% Hoonah 2 4 0 N/S N/S N/S Hooper Bay 0 0 0 N/S N/S Juneau 185 148 166 -10% 12% Kake 1 2 0 N/S N/S Kenai 249 219 263 6% 20% Ketchikan 127 109 122 -4% 12% Kodiak 56 51 56 0% 10% N/S	Court	FY 13	FY 14	FY 15	to FY 15	to FY 15
Aniak   2   0   0   N/S   N/S   Barrow   33   6   15   -55%   N/S   Bethel   44   36   49   111%   36%   Chevak   4   0   0   0   N/S   N/S   Cordova   4   6   7   N/S   N/S   N/S   Dillingham   20   14   12   -40%   -14%   Emmonak   4   0   0   N/S   N/S   N/S   Fairbanks   840   795   777   -7%   -2%   Fort Yukon   0   0   0   0   N/S   N/S   N/S   Galena   0   1   3   N/S   N/S   N/S   Galena   0   1   3   N/S   N/S   N/S   Galena   0   1   3   N/S   N/S   N/S   Homer   59   51   67   14%   31%   Hooper Bay   0   0   0   N/S   N/S   N/S   Hooper Bay   0   0   0   N/S   N/S   N/S   Menai   249   219   263   6%   20%   Extension   249   219   263   6%   20%   Extension   27   109   122   -4%   12%   Kodiak   56   51   56   0%   10%   Kotzebue   17   7   12   -29%   N/S   N	Anchorage	3,587	3,178	3,598		
Barrow         33         6         15         -55%         N/S           Bethel         44         36         49         11%         36%           Chevak         4         0         0         N/S         N/S           Cordova         4         6         7         N/S         N/S           Cordova         4         6         7         N/S         N/S           Cordova         4         6         7         N/S         N/S           Carig         10         13         16         N/S         23%           Dillingham         20         14         12         -40%         -14%           Emmonak         4         0         0         N/S         N/S           Fairbanks         840         795         777         -7%         -2%           Fort Yukon         0         0         0         N/S         N/S           Galena         0         1         3         N/S         N/S           Glennallen         9         3         1         N/S         N/S           Homer         59         51         67         14%         31%	Angoon		0	0		N/S
Bethel         44         36         49         11%         36%           Chevak         4         0         0         N/S         N/S           Cordova         4         6         7         N/S         N/S           Cordova         4         6         7         N/S         N/S           Delta Junction         16         8         12         -25%         N/S           Dillingham         20         14         12         -40%         -14%           Emmonak         4         0         0         N/S         N/S           Fairbanks         840         795         777         -7%         -2%           Fort Yukon         0         0         0         N/S         N/S           Galena         0         1         3         N/S         N/S           Galena         0         1         3         N/S         N/S           Haines         11         3         9         N/S         N/S           Homer         59         51         67         14%         31%           Homer         59         51         67         14%         31%	Aniak					
Chevak         4         0         0         N/S         N/S           Cordova         4         6         7         N/S         N/S           Craig         10         13         16         N/S         23%           Delta Junction         16         8         12         -25%         N/S           Fort Yukon         0         0         0         N/S         N/S           Fairbanks         840         795         777         -7%         -2%           Fort Yukon         0         0         0         N/S         N/S           Galena         0         1         3         N/S         N/S           Haines         11         3         9         N/S         N/S           Homer         59         51         67         14%         <	Barrow					
Cordova 4 6 7 N/S N/S Craig 10 13 16 N/S 23%  Delta Junction 16 8 12 -25% N/S  Dillingham 20 14 12 -40% -14%  Emmonak 4 0 0 N/S N/S  Fairbanks 840 795 777 -7% -2%  Fort Yukon 0 0 0 N/S N/S  Galena 0 1 3 N/S N/S  Glennallen 9 3 1 N/S N/S  Homer 59 51 67 14% 31%  Hoonah 2 4 0 N/S N/S  Hooper Bay 0 0 0 N/S N/S  Kake 1 2 0 N/S N/S  Kenai 249 219 263 6% 20%  Ketchikan 127 109 122 -4% 12%  Kodiak 56 51 56 0% 10%  Kotzebue 17 7 12 -29%  NGGrath 0 0 0 N/S N/S  Naknek 11 8 11 0% N/S  Naknek 11 8 11 0% N/S  Nanana 6 5 4 N/S  Nome 28 25 29 4% 16%  Palmer 755 1,394 883 17% -37%  Petersburg 13 6 6 N/S N/S  Sand Point 7 3 3 N/S N/S  Seward 16 21 22 38% 55%  Sitka 48 38 45 -6% 18%  Skagway 2 2 1 N/S  St. Paul 1 0 0 N/S N/S  St. Paul 1 0 N/S N/S  Unalakleet 0 0 1 N/S N/S  Tok 7 7 2 N/S  Unalakleet 0 0 1 N/S N/S  Unalakleet 0 0 0 N/S N/S  Valdez 20 34 25 25% -26%  Wrangell 14 2 12 -14% N/S  Valdez 20 34 25 25% -26%  Wrangell 14 2 12 -14% N/S  Valdez 20 34 25 25% -26%  Wrangell 14 2 12 -14% N/S  Valdez 20 34 25 25% -26%  Wrangell 14 2 12 -14% N/S  Valdez 20 34 25 25% -26%  Wrangell 14 2 12 -14% N/S  Valdez 20 34 25 25% -26%  Wrangell 14 2 12 -14% N/S  Valdez 20 34 25 25% -26%  Wrangell 14 2 12 -14% N/S  Valdez 20 34 25 25% -26%  Wrangell 14 2 12 -14% N/S  Valdez 20 34 25 25% -26%  Wrangell 14 2 12 -14% N/S  Valdez 20 34 25 25% -26%  Wrangell 14 2 12 -14% N/S  Valdez 20 34 25 25% -26%  Wrangell 14 2 12 -14% N/S  Valdez 20 34 25 25% -26%  Wrangell 14 2 12 -14% N/S  Valdez 20 34 25 25% -26%  Wrangell 14 2 12 -14% N/S  Valdez 20 34 25 25% -26%  Wrangell 14 2 12 -14% N/S  Valdez 20 34 25 25% -26%  Wrangell 14 2 12 -14% N/S  Valdez 20 34 25 25% -26%  Wrangell 14 2 12 -14% N/S  Valdez 20 34 25 25% -26%  Wrangell 36 6,217 6,237 0% 0%						
Craig         10         13         16         N/S         23%           Delta Junction         16         8         12         -25%         N/S           Dillingham         20         14         12         -40%         -14%           Emmonak         4         0         0         N/S         N/S           Fairbanks         840         795         777         -7%         -2%           Fort Yukon         0         0         0         N/S         N/S           Galena         0         1         3         N/S         N/S           Glennallen         9         3         1         N/S         N/S           Haines         11         3         9         N/S         N/S           Haines         11         3         9         N/S         N/S           Homer         59         51         67         14%         31%           Homer         59         51         67         14%         31%           Homer         59         51         67         14%         31%           Homer         59         51         67         14%         31%         12%<		-				
Delta Junction		-		-		
Dillingham         20         14         12         -40%         -14%           Emmonak         4         0         0         N/S         N/S           Fairbanks         840         795         777         -7%         -2%           Fort Yukon         0         0         0         N/S         N/S           Galena         0         1         3         N/S         N/S           Galena         0         1         3         N/S         N/S           Haines         11         3         9         N/S         N/S           Homer         59         51         67         14%         31%           Hoonah         2         4         0         N/S         N/S           Hooper Bay         0         0         0         N/S         N/S           Hooper Bay         0         0         0         N/S         N/S           Juneau         185         148         166         -10%         12%           Kake         1         2         0         N/S         N/S           Ketchikan         127         109         122         -4%         12%						
Emmonak         4         0         0         N/S         N/S           Fairbanks         840         795         777         -7%         -2%           Fort Yukon         0         0         0         N/S         N/S           Galena         0         1         3         N/S         N/S           Glennallen         9         3         1         N/S         N/S           Haines         11         3         9         N/S         N/S           Homer         59         51         67         14%         31%           Hooper Bay         0         0         0         N/S         N/S           Hooper Bay         0         0         0         N/S         N/S           Juneau         185         148         166         -10%         12%           Kake         1         2         0         N/S         N/S           Juneau         185         148         166         -10%         12%           Kake         1         2         0         N/S         N/S           Ketchikan         127         109         122         -4%         12%						
Fairbanks         840         795         777         -7%         -2%           Fort Yukon         0         0         0         N/S         N/S           Galena         0         1         3         N/S         N/S           Glennallen         9         3         1         N/S         N/S           Haines         11         3         9         N/S         N/S           Homer         59         51         67         14%         31%           Hoonah         2         4         0         N/S         N/S           Hooper Bay         0         0         0         N/S         N/S           Hooper Bay         0         0         0         N/S         N/S           Juneau         185         148         166         -10%         12%           Kake         1         2         0         N/S         N/S           Kenai         249         219         263         6%         20%           Ketchikan         127         109         122         -4%         12%           Kodak         56         51         56         0%         10%	_					
Fort Yukon 0 0 0 N/S N/S Galena 0 1 3 N/S N/S Galena 0 1 3 N/S N/S N/S Glennallen 9 3 1 N/S N/S N/S N/S Haines 11 3 9 N/S N/S Homer 59 51 67 14% 31% Hoonah 2 4 0 N/S N/S N/S Juneau 185 148 166 -10% 12% Kake 1 2 0 N/S N/S Kenai 249 219 263 6% 20% Ketchikan 127 109 122 -4% 12% Kodiak 56 51 56 0% 10% Kotzebue 17 7 12 -29% N/S						
Galena         0         1         3         N/S         N/S           Glennallen         9         3         1         N/S         N/S           Haines         11         3         9         N/S         N/S           Homer         59         51         67         14%         31%           Hoonah         2         4         0         N/S         N/S           Hooper Bay         0         0         0         N/S         N/S           Hooper Bay         0         0         0         N/S         N/S           Juneau         185         148         166         -10%         12%           Kake         1         2         0         N/S         N/S           Kenai         249         219         263         6%         20%           Ketchikan         127         109         122         -4%         12%           Kodiak         56         51         56         0%         10%           Kotzebue         17         7         12         -29%         N/S           McGrath         0         0         0         N/S         N/S						
Glennallen         9         3         1         N/S         N/S           Haines         11         3         9         N/S         N/S           Homer         59         51         67         14%         31%           Hooper         59         51         67         14%         31%           Hooper         9         0         0         N/S         N/S           Hooper Bay         0         0         0         N/S         N/S           Juneau         185         148         166         -10%         12%           Kake         1         2         0         N/S         N/S           Kenai         249         219         263         6%         20%           Ketchikan         127         109         122         -4%         12%           Kodiak         56         51         56         0%         10%           Kotchikan         127         7         12         -29%         N/S           McGrath         0         0         0         N/S         N/S           Naknek         11         8         11         0%         N/S						
Haines 11 3 9 N/S N/S Homer 59 51 67 14% 31% Hoonah 2 4 0 N/S N/S Hooper Bay 0 0 0 0 N/S N/S Juneau 185 148 166 -10% 12% Kake 1 2 0 N/S N/S Kenai 249 219 263 6% 20% Ketchikan 127 109 122 -4% 12% Kodiak 56 51 56 0% 10% Kotzebue 17 7 12 -29% N/S McGrath 0 0 0 N/S N/S Naknek 11 8 11 0% N/S Nanna 6 5 4 N/S N/S Nome 28 25 29 4% 16% Palmer 755 1,394 883 17% -37% Petersburg 13 6 6 N/S N/S Sand Point 7 3 3 3 N/S N/S Seward 16 21 22 38% 5% Sitka 48 38 45 -6% 18% Skagway 2 2 1 N/S N/S St. Mary's 2 1 1 N/S N/S St. Mary's 2 1 1 N/S N/S St. Paul 1 0 0 N/S N/S Tanana 0 0 0 N/S N/S Tanana 0 0 0 N/S N/S Unalakleet 0 0 1 N/S N/S Unalakleet 0 0 1 N/S N/S Valdez 20 34 25 25% -26% Wrangell 14 2 12 -14% N/S Yakutat 5 5 2 N/S N/S Total 6,231 6,217 6,237 0% 0%  1st District 418 332 379 -9% 14% 2nd District 4,810 4,994 4,953 3% -1%						
Homer   59						
Hoonah   2						
Hooper Bay						
Juneau         185         148         166         -10%         12%           Kake         1         2         0         N/S         N/S           Kenai         249         219         263         6%         20%           Ketchikan         127         109         122         -4%         12%           Kodiak         56         51         56         0%         10%           Kotzebue         17         7         12         -29%         N/S           McGrath         0         0         0         N/S         N/S           Naknek         11         8         11         0%         N/S           Nenana         6         5         4         N/S         N/S           Nome         28         25         29         4%         16%           Palmer         755         1,394         883         17%         -37%           Petersburg         13         6         6         N/S         N/S           Sand Point         7         3         3         N/S         N/S           Seward         16         21         22         38%         5%			-			
Kake         1         2         0         N/S         N/S           Kenai         249         219         263         6%         20%           Ketchikan         127         109         122         -4%         12%           Kodiak         56         51         56         0%         10%           Kotzebue         17         7         12         -29%         N/S           McGrath         0         0         0         N/S         N/S           Maknek         11         8         11         0%         N/S           Nahanek         11         8         11         0%         N/S           Nenana         6         5         4         N/S         N/S           Nome         28         25         29         4%         16%           Palmer         755         1,394         883         17%         -37%           Petersburg         13         6         6         N/S         N/S           Sand Point         7         3         3         N/S         N/S           Seward         16         21         22         38%         5%	Hooper Bay	0	0		N/S	
Kenai         249         219         263         6%         20%           Ketchikan         127         109         122         -4%         12%           Kodiak         56         51         56         0%         10%           Kotzebue         17         7         12         -29%         N/S           McGrath         0         0         0         N/S         N/S           Naknek         11         8         11         0%         N/S           Nenana         6         5         4         N/S         N/S           Nenana         6         5         4         N/S         N/S           Nome         28         25         29         4%         16%           Palmer         755         1,394         883         17%         -37%           Petersburg         13         6         6         N/S         N/S           Sand Point         7         3         3         N/S         N/S           Seward         16         21         22         38%         5%           Sitka         48         38         45         -6%         18%	Juneau	185	148	166	-10%	12%
Ketchikan         127         109         122         -4%         12%           Kodiak         56         51         56         0%         10%           Kotzebue         17         7         12         -29%         N/S           McGrath         0         0         0         N/S         N/S           Maknek         11         8         11         0%         N/S           Nenana         6         5         4         N/S         N/S           Nome         28         25         29         4%         16%           Palmer         755         1,394         883         17%         -37%           Petersburg         13         6         6         N/S         N/S           Sand Point         7         3         3         N/S         N/S           Sand Point         7         3         3         N/S         N/S           Sand Point         7         3         3         N/S         N/S           Seward         16         21         22         38%         5%           Sitka         48         38         45         -6%         18%	Kake					N/S
Kodiak         56         51         56         0%         10%           Kotzebue         17         7         12         -29%         N/S           McGrath         0         0         0         N/S         N/S           Maknek         11         8         11         0%         N/S           Nenana         6         5         4         N/S         N/S           Nome         28         25         29         4%         16%           Palmer         755         1,394         883         17%         -37%           Petersburg         13         6         6         N/S         N/S           Sand Point         7         3         3         N/S         N/S           Seward         16         21         22         38%         5%           Sitka         48         38         45         -6%         18%           Skagway         2         2         1         N/S         N/S           St. Mary's         2         1         1         N/S         N/S           St. Paul         1         0         0         N/S         N/S           <	Kenai	249		263	6%	20%
Kotzebue         17         7         12         -29%         N/S           McGrath         0         0         0         N/S         N/S           Naknek         11         8         11         0%         N/S           Nenana         6         5         4         N/S         N/S           Nome         28         25         29         4%         16%           Palmer         755         1,394         883         17%         -37%           Petersburg         13         6         6         N/S         N/S           Sand Point         7         3         3         N/S         N/S           Seward         16         21         22         38%         5%           Seward         16         21         22         38%         5%           Sitka         48         38         45         -6%         18%           Skagway         2         2         1         N/S         N/S           St. Mary's         2         1         1         N/S         N/S           Tanana         0         0         0         N/S         N/S <td< td=""><td>Ketchikan</td><td>127</td><td></td><td></td><td>-4%</td><td>12%</td></td<>	Ketchikan	127			-4%	12%
McGrath         0         0         N/S         N/S           Naknek         11         8         11         0%         N/S           Nenana         6         5         4         N/S         N/S           Nome         28         25         29         4%         16%           Palmer         755         1,394         883         17%         -37%           Petersburg         13         6         6         N/S         N/S           Sand Point         7         3         3         N/S         N/S           Seward         16         21         22         38%         5%           Seward         16         21         22         38%         5%           Sitka         48         38         45         -6%         18%           Skagway         2         2         1         N/S         N/S           St. Mary's         2         1         1         N/S         N/S           St. Paul         1         0         0         N/S         N/S           Tok         7         7         2         N/S         N/S           Unalakleet	Kodiak	56	51	56	0%	10%
Naknek         11         8         11         0%         N/S           Nenana         6         5         4         N/S         N/S           Nome         28         25         29         4%         16%           Palmer         755         1,394         883         17%         -37%           Petersburg         13         6         6         N/S         N/S           Sand Point         7         3         3         N/S         N/S           Sand Point         7         3         3         N/S         N/S           Sand Point         7         3         3         N/S         N/S           Seward         16         21         22         38%         5%           Seward         16         21         22         38%         5%           Sitka         48         38         45         -6%         18%           Skagway         2         2         1         N/S         N/S           St. Mary's         2         1         1         N/S         N/S           Tok         7         7         2         N/S         N/S	Kotzebue	17	7	12	-29%	
Nenana         6         5         4         N/S         N/S           Nome         28         25         29         4%         16%           Palmer         755         1,394         883         17%         -37%           Petersburg         13         6         6         N/S         N/S           Sand Point         7         3         3         N/S         N/S           Sand Point         7         3         3         N/S         N/S           Seward         16         21         22         38%         5%           Sitka         48         38         45         -6%         18%           Skagway         2         2         1         N/S         N/S           St. Mary's         2         1         1         N/S         N/S           St. Paul         1         0         0         N/S         N/S           Tok         7         7         2         N/S         N/S           Tok         7         7         2         N/S         N/S           Unalakleet         0         0         1         N/S         N/S           Vald	McGrath	0	0	0	N/S	N/S
Nome         28         25         29         4%         16%           Palmer         755         1,394         883         17%         -37%           Petersburg         13         6         6         N/S         N/S           Sand Point         7         3         3         N/S         N/S           Sand Point         7         3         3         N/S         N/S           Seward         16         21         22         38%         5%           Seward         16         21         22         38%         5%           Sitka         48         38         45         -6%         18%           Skagway         2         2         1         N/S         N/S           St. Mary's         2         1         1         N/S         N/S           St. Paul         1         0         0         N/S         N/S           Tok         7         7         2         N/S         N/S           Tok         7         7         2         N/S         N/S           Unalakleet         0         0         1         N/S         N/S           Va	Naknek	11	8	11	0%	N/S
Palmer         755         1,394         883         17%         -37%           Petersburg         13         6         6         N/S         N/S           Sand Point         7         3         3         N/S         N/S           Seward         16         21         22         38%         5%           Sitka         48         38         45         -6%         18%           Skagway         2         2         1         N/S         N/S           St. Mary's         2         1         1         N/S         N/S           St. Paul         1         0         0         N/S         N/S           Tanana         0         0         0         N/S         N/S           Tok         7         7         2         N/S         N/S           Unalakleet         0         0         1         N/S         N/S           Valdez         20         34         25         25%         -26%           Wrangell         14         2         12         -14%         N/S           Yakutat         5         5         2         N/S         N/S	Nenana	6	5	· ·	N/S	N/S
Petersburg         13         6         6         N/S         N/S           Sand Point         7         3         3         N/S         N/S           Seward         16         21         22         38%         5%           Sitka         48         38         45         -6%         18%           Skagway         2         2         1         N/S         N/S           St. Mary's         2         1         1         N/S         N/S           St. Paul         1         0         0         N/S         N/S           Tanana         0         0         0         N/S         N/S           Tok         7         7         2         N/S         N/S           Unalakleet         0         0         1         N/S         N/S           Valdez         20         34         25         25%         -26%           Wrangell         14         2         12         -14%         N/S           Yakutat         5         5         2         N/S         N/S           Total         6,231         6,217         6,237         0%         0%				29	4%	16%
Sand Point         7         3         3         N/S         N/S           Seward         16         21         22         38%         5%           Sitka         48         38         45         -6%         18%           Skagway         2         2         1         N/S         N/S           St. Mary's         2         1         1         N/S         N/S           St. Paul         1         0         0         N/S         N/S           Tanana         0         0         0         N/S         N/S           Tok         7         7         2         N/S         N/S           Unalakleet         0         0         1         N/S         N/S           Valdez         20         34         25         25%         -26%           Wrangell         14         2         12         -14%         N/S           Yakutat         5         5         2         N/S         N/S           Total         6,231         6,217         6,237         0%         0%           1st District         4,810         4,994         4,953         3%         -1% <td>Palmer</td> <td>755</td> <td>1,394</td> <td>883</td> <td>17%</td> <td>-37%</td>	Palmer	755	1,394	883	17%	-37%
Seward         16         21         22         38%         5%           Sitka         48         38         45         -6%         18%           Skagway         2         2         1         N/S         N/S           St. Mary's         2         1         1         N/S         N/S           St. Paul         1         0         0         N/S         N/S           Tanana         0         0         0         N/S         N/S           Tok         7         7         2         N/S         N/S           Unalakleet         0         0         1         N/S         N/S           Unalaska         16         12         5         N/S         N/S           Valdez         20         34         25         25%         -26%           Wrangell         14         2         12         -14%         N/S           Yakutat         5         5         2         N/S         N/S           Total         6,231         6,217         6,237         0%         0%           1st District         418         332         379         -9%         14%	Petersburg	13	6	6	N/S	N/S
Sitka         48         38         45         -6%         18%           Skagway         2         2         1         N/S         N/S           St. Mary's         2         1         1         N/S         N/S           St. Paul         1         0         0         N/S         N/S           Tanana         0         0         0         N/S         N/S           Tok         7         7         2         N/S         N/S           Unalakleet         0         0         1         N/S         N/S           Unalaska         16         12         5         N/S         N/S           Valdez         20         34         25         25%         -26%           Wrangell         14         2         12         -14%         N/S           Yakutat         5         5         2         N/S         N/S           Total         6,231         6,217         6,237         0%         0%           1st District         418         332         379         -9%         14%           2nd District         4,810         4,994         4,953         3%         -1%	Sand Point	7	3	3	N/S	N/S
Skagway         2         2         1         N/S         N/S           St. Mary's         2         1         1         N/S         N/S           St. Paul         1         0         0         N/S         N/S           Tanana         0         0         0         N/S         N/S           Tok         7         7         2         N/S         N/S           Unalakleet         0         0         1         N/S         N/S           Unalaska         16         12         5         N/S         N/S           Valdez         20         34         25         25%         -26%           Wrangell         14         2         12         -14%         N/S           Yakutat         5         5         2         N/S         N/S           Total         6,231         6,217         6,237         0%         0%           1st District         418         332         379         -9%         14%           2nd District         78         38         57         -27%         50%           3rd District         4,810         4,994         4,953         3%         -1% </td <td>Seward</td> <td>16</td> <td>21</td> <td>22</td> <td>38%</td> <td>5%</td>	Seward	16	21	22	38%	5%
St. Mary's         2         1         1         N/S         N/S           St. Paul         1         0         0         N/S         N/S           Tanana         0         0         0         N/S         N/S           Tok         7         7         2         N/S         N/S           Unalakleet         0         0         1         N/S         N/S           Unalaska         16         12         5         N/S         N/S           Valdez         20         34         25         25%         -26%           Wrangell         14         2         12         -14%         N/S           Yakutat         5         5         2         N/S         N/S           Total         6,231         6,217         6,237         0%         0%           1st District         418         332         379         -9%         14%           2nd District         78         38         57         -27%         50%           3rd District         4,810         4,994         4,953         3%         -1%	Sitka	48	38	45	-6%	18%
St. Paul         1         0         0         N/S         N/S           Tanana         0         0         0         N/S         N/S           Tok         7         7         2         N/S         N/S           Unalakleet         0         0         1         N/S         N/S           Unalaska         16         12         5         N/S         N/S           Valdez         20         34         25         25%         -26%           Wrangell         14         2         12         -14%         N/S           Yakutat         5         5         2         N/S         N/S           Total         6,231         6,217         6,237         0%         0%           1st District         418         332         379         -9%         14%           2nd District         78         38         57         -27%         50%           3rd District         4,810         4,994         4,953         3%         -1%	Skagway	2	2	1	N/S	N/S
Tanana         0         0         0         N/S         N/S           Tok         7         7         2         N/S         N/S           Unalakleet         0         0         1         N/S         N/S           Unalaska         16         12         5         N/S         N/S           Valdez         20         34         25         25%         -26%           Wrangell         14         2         12         -14%         N/S           Yakutat         5         5         2         N/S         N/S           Total         6,231         6,217         6,237         0%         0%           1st District         418         332         379         -9%         14%           2nd District         78         38         57         -27%         50%           3rd District         4,810         4,994         4,953         3%         -1%	St. Mary's	2	1	1	N/S	N/S
Tok         7         7         2         N/S         N/S           Unalakleet         0         0         1         N/S         N/S           Unalaska         16         12         5         N/S         N/S           Valdez         20         34         25         25%         -26%           Wrangell         14         2         12         -14%         N/S           Yakutat         5         5         2         N/S         N/S           Total         6,231         6,217         6,237         0%         0%           1st District         418         332         379         -9%         14%           2nd District         78         38         57         -27%         50%           3rd District         4,810         4,994         4,953         3%         -1%	St. Paul	1	0		N/S	N/S
Unalakleet         0         0         1         N/S         N/S           Unalaska         16         12         5         N/S         N/S           Valdez         20         34         25         25%         -26%           Wrangell         14         2         12         -14%         N/S           Yakutat         5         5         2         N/S         N/S           Total         6,231         6,217         6,237         0%         0%           1st District         418         332         379         -9%         14%           2nd District         78         38         57         -27%         50%           3rd District         4,810         4,994         4,953         3%         -1%	Tanana	0	0	0	N/S	N/S
Unalaska         16         12         5         N/S         N/S           Valdez         20         34         25         25%         -26%           Wrangell         14         2         12         -14%         N/S           Yakutat         5         5         2         N/S         N/S           Total         6,231         6,217         6,237         0%         0%           1st District         418         332         379         -9%         14%           2nd District         78         38         57         -27%         50%           3rd District         4,810         4,994         4,953         3%         -1%	Tok	7	7	2	N/S	N/S
Valdez         20         34         25         25%         -26%           Wrangell         14         2         12         -14%         N/S           Yakutat         5         5         2         N/S         N/S           Total         6,231         6,217         6,237         0%         0%           1st District         418         332         379         -9%         14%           2nd District         78         38         57         -27%         50%           3rd District         4,810         4,994         4,953         3%         -1%	Unalakleet	0	0	1	N/S	N/S
Wrangell         14         2         12         -14%         N/S           Yakutat         5         5         2         N/S         N/S           Total         6,231         6,217         6,237         0%         0%           1st District         418         332         379         -9%         14%           2nd District         78         38         57         -27%         50%           3rd District         4,810         4,994         4,953         3%         -1%	Unalaska	16	12	5	N/S	N/S
Yakutat         5         5         2         N/S         N/S           Total         6,231         6,217         6,237         0%         0%           1st District         418         332         379         -9%         14%           2nd District         78         38         57         -27%         50%           3rd District         4,810         4,994         4,953         3%         -1%	Valdez	20	34	25	25%	-26%
Total         6,231         6,217         6,237         0%         0%           1st District         418         332         379         -9%         14%           2nd District         78         38         57         -27%         50%           3rd District         4,810         4,994         4,953         3%         -1%	Wrangell	14	2	12	-14%	N/S
1st District 418 332 379 -9% 14% 2nd District 78 38 57 -27% 50% 3rd District 4,810 4,994 4,953 3% -1%	Yakutat	5	5	2	N/S	N/S
2nd District         78         38         57         -27%         50%           3rd District         4,810         4,994         4,953         3%         -1%	Total	6,231	6,217	6,237	0%	0%
3rd District 4,810 4,994 4,953 3% -1%	1st District	418	332	379	-9%	14%
	2nd District	78	38	57	-27%	50%
		4,810	4,994	4,953	3%	-1%
	4th District	925	853	848	-8%	-1%

Table 5.21. District Court General Civil Filings by Case Type FY 15

	Eviction/ real	Debt/	Post- conviction		
Court	property	contract	relief	Other	Total
Anchorage	1,872	1,441	5	280	3,598
Angoon	0	0	0	0	0
Aniak	0	0	0	0	0
Barrow	2	10	0	3	15
Bethel	15	32	2	0	49
Chevak	0	0	0	0	0
Cordova	2	3	0	2	7
Craig	8	5	1	2	16
Delta Junction	5	7	0	0	12
Dillingham	6	4	0	2	12
Emmonak	0	0	0	0	0
Fairbanks	252	344	9	172	777
Fort Yukon	0	0	0	0	0
Galena	0	0	0	3	3
Glennallen	0	0	0	1	1
Haines	4	5	0	0	9
Homer	19	45	0	3	67
Hoonah	0	0	0	0	0
Hooper Bay	0	0	0	0	0
Juneau	74	76	0	16	166
Kake	0	0	0	0	0
Kenai	100	151	2	10	263
Ketchikan	41	71	0	10	122
Kodiak	21	33	0	2	56
Kotzebue	2	8	1	1	12
McGrath	0	0	0	0	0
Naknek	1	8	0	2	11
Nenana	2	2	0	0	4
Nome	17	11	1	0	29
Palmer	207	632	0	44	883
Petersburg	2	2	1	1	6
Sand Point	0	3	0	0	3
Seward	11	6	0	5	22
Sitka	18	19	0	8	45
Skagway	1	0	0	0	1
St. Mary's	0	1	0	0	1
St. Paul	0	0	0	0	0
Tanana	0	0	0	0	0
Tok	0	2	0	0	2
Unalakleet	0	0	0	1	1
Unalaska	1	4	0	0	5
Valdez	9	13	1	2	25
Wrangell	2	8	1	1	12
Yakutat	1	1	0	0	2
<b>Total</b> % of total	<b>2,695</b> 43.2	<b>2,947</b> 47.2	<b>24</b> 0.4	<b>571</b> 9.2	<b>6,237</b> 100.0
1st District	151	187	3	38	379
2nd District	21	29	2	5	57
3rd District	2,249	2,343	8	353	4,953
4th District	274	388	11	175	848

Table 5.22. District Court General Civil Case Dispositions FY 13 – FY 15

				Change	
				FY 13	FY 14
Court	FY 13	FY 14	FY 15	to FY 15	to FY 15
Anchorage	3,605	3,224	3,389	-6%	5%
Angoon	1	1	0	N/S	N/S
Aniak	1	1	1	N/S	N/S
Barrow	27	17	8	N/S	N/S
Bethel	45	60	41	-9%	-32%
Chevak	3	1	0	N/S	N/S
Cordova	5	6	3	N/S	N/S
Craig	16	16	12	-25%	-25%
Delta Junction	20	13	7	N/S	N/S
Dillingham	27	32	17	-37%	-47%
Emmonak	3	1	0	N/S	N/S
Fairbanks	948	780	653	-31%	-16%
Fort Yukon	2	0	1	N/S	N/S
Galena	0	1	0	N/S	N/S
Glennallen	19	3	1	N/S	N/S
Haines	11	4	6	N/S	N/S
Homer	68	49	55	-19%	12%
Hoonah	3	2	0	N/S	N/S
Hooper Bay	0	0	0	N/S	N/S
Juneau	198	176	154	-22%	-12%
Kake	0	2	1	N/S	N/S
Kenai	295	211	201	-32%	-5%
Ketchikan	107	183	118	10%	-36%
Kodiak	43	45	65	51%	44%
Kotzebue	20	10	7	N/S	N/S
McGrath	0	0	0	N/S	N/S
Naknek	9	10	11	N/S	N/S
Nenana	4	4	5	N/S	N/S
Nome	26	26	17	-35%	-35%
Palmer	944	1,114	953	1%	-14%
Petersburg	16	7	4	N/S	N/S
Sand Point	8	1	3	N/S	N/S
Seward	21	23	17	-19%	-26%
Sitka	65	37	46	-29%	24%
Skagway	5	3	1	N/S	N/S
St. Mary's	3	1	2	N/S	N/S
St. Paul	2	0	0	N/S	N/S
Tanana	0	0	0	N/S	N/S
Tok	5	7	6	N/S	N/S
Unalakleet	0	0	2	N/S	N/S
Unalaska	20	20	6	N/S	N/S
Valdez	10	40	20	N/S	-50%
Wrangell	16	4	8	N/S	N/S
Yakutat	6	6	3	N/S	N/S
Total	6,627	6,141	5,844	-12%	-5%
1st District	444	441	353	-20%	-20%
2nd District	73	53	34	-53%	-36%
3rd District	5,076	4,778	4,741	-7%	-1%
4th District	1,034	869	716	-31%	-18%

Table 5.23. District Court General Civil Case Dispositions by Manner of Disposition FY 15

Stage of disposition

_			Stage of disp				
Court	Dismiss/ settle	Default judgment	Summary judgment	Court trial	Jury trial	Other	Total
Anchorage	2,391	743	165	26	3	61	3,389
Angoon	0	0	0	0	0	0	0
Aniak	1	0	0	0	0	0	1
Barrow	5	2	1	0	0	0	8
Bethel	14	7	17	0	0	3	41
Chevak	0	0	0	0	0	0	0
Cordova	1	0	1	0	0	1	3
Craig	5	1	4	1	1	0	12
Delta Junction	2	4	1	0	0	0	7
Dillingham	5	5	5	0	0	2	17
Emmonak	0	0	0	0	0	0	0
Fairbanks	428	149	50	7	4	15	653
Fort Yukon	1	0	0	0	0	0	1
Galena	0	0	0	0	0	0	0
Glennallen	0	0	0	0	0	1	1
Haines	2	1	3	0	0	0	6
Homer	29	16	9	1	0	0	55
Hoonah	0	0	0	0	0	0	0
Hooper Bay	0	0	0	0	0	0	0
Juneau	74	34	32	3	2	9	154
Kake	1	0	0	0	0	0	1
Kenai	106	51	30	8	2	4	201
Ketchikan	60	34	9	6	1	8	118
Kodiak	41	12	12	0	0	0	65
Kotzebue	5	1	1	0	0	0	7
McGrath	0	0	0	0	0	0	0
Naknek	6	1	4	0	0	0	11
Nenana	3	2	0	0	0	0	5
Nome	14	2	1	0	0	0	17
Palmer	547	319	68	2	3	14	953
Petersburg	1	1	2	0	0	0	4
Sand Point	1	2	0	0	0	0	3
Seward	9	1	6	1	0	0	17
Sitka	25	10	10	0	1	0	46
Skagway	0	1	0	0	0	0	1
St. Mary's	1	1	0	0	0	0	2
St. Paul	0	0	0	0	0	0	0
Tanana	0	0	0	0	0	0	0
Tok	3	3	0	0	0	0	6
Unalakleet	1	0	0	0	1	0	2
Unalaska	2	2	2	0	0	0	6
Valdez	12	4	1	1	0	2	20
Wrangell	4	2	1	0	0	1	8
Yakutat	1	0	2	0	0	0	3
Total	3,801	1,411	437	56	18	121	5,844
% of total	65.0	24.1	7.5	1.0	0.3	2.1	100.0
1st District	173	84	63	10	5	18	353
2nd District	25	5	3	0	1	0	34
3rd District	3,150	1,156	303	39	8	85	4,741
4th District	453	166	68	7	4	18	716

Table 5.24. Minor Offense Case Dispositions FY 13 - FY 15

				Cha	inge
				FY 13	FY 14
Court	FY 13	FY 14	FY 15	to FY 15	to FY 15
Anchorage	19,175	16,460	14,978	-22%	-9%
Angoon	8	9	10	N/S	N/S
Aniak	22	26	25	14%	-4%
Barrow	378	214	185	-51%	-14%
Bethel	189	176	176	-7%	0%
Chevak	0	2	0	N/S	N/S
Cordova	93	96	60	-35%	-37%
Craig	272	458	569	109%	24%
Delta Junction	1,207	1,164	1,091	-10%	-6%
Dillingham	246	455	289	17%	-36%
Emmonak	50	10	7	N/S	N/S
Fairbanks	9,299	7,483	7,639	-18%	2%
Fort Yukon	2	19	1	N/S	N/S
Galena	8	14	14	N/S	0%
Glennallen	1,534	878	528	-66%	-40%
Haines	119	128	139	17%	9%
Homer	1,447	1,325	1,550	7%	17%
Hoonah	18	54	52	189%	-4%
Hooper Bay	2	2	0	N/S	N/S
Juneau	4,500	3,083	3,574	-21%	16%
Kake	13	20	16	23%	-20%
Kenai	5,144	5,860	6,659	29%	14%
Ketchikan	704	875	852	21%	-3%
Kodiak	896	838	926	3%	11%
Kotzebue	136	128	60	-56%	-53%
McGrath	8	2	1	N/S	N/S
Naknek	116	91	197	70%	116%
Nenana	2,470	2,876	2,247	-9%	-22%
Nome	409	281	393	-4%	40%
Palmer	11,347	11,574	16,819	48%	45%
Petersburg	55	53	121	120%	128%
Sand Point	15	26	14	-7%	-46%
Seward	2,508	2,602	2,800	12%	8%
Sitka	611	349	247	-60%	-29%
Skagway	45	13	23	-49%	77%
St. Mary's	18	21	29	61%	38%
St. Paul	2	4	3	N/S	N/S
Tanana	2	3	0	N/S	N/S
Tok	484	392	514	6%	31%
Unalakleet	18	56	4	N/S	N/S
Unalaska	285	176	164	-42%	-7%
Valdez	376	235	157	-58%	-33%
Wrangell	35	33	37	6%	12%
Yakutat	15	55	59	293%	7%
Total	64,281	58,619	63,229	-2%	8%
1st District	6,395	5,130	5,699	-11%	11%
2nd District	941	679	642	-32%	-5%
3rd District	43,184	40,620	45,144	5%	11%
4th District	13,761	12,190	11,744	-15%	-4%

Table 5.25. Minor Offense Case Dispositions by Case Type FY 15

# Table 5.26. Minor Offense Case Types FY 15

#### Equipment

Equipment / Vehicles - Registrations, Defects and Misuse

## Speeding

#### **Improper Driver Behavior**

Duties Failed — Requirements Not Met

## Maneuvers — Illegal or Improper

Failure to Obey Following Improperly Improper Lane or Location

Passing

Reckless, Careless or Negligent Driving

Failure to Yield
Failure to Signal
Improper Turns
Wrong Way or Side
Miscellaneous Maneuvers

#### **Alcohol and Drug**

Controlled Substance Violations

#### Fish and Game

#### Other Offenses

Tickets with zero points added

to record Littering Duty Failure Curfew Dog Tickets Tobacco Boat Safety

In FY07 the Alaska Court System changed the way it categorizes minor offenses for annual reporting. The traffic categories now conform to the American Association of Motor Vehicle Administrators (AAMVA) Code Dictionary. This change is intended to make Alaska statistics easier to compile, understand, and compare to those of other jurisdictions.



Blue saxifrage, National Petroleum Reserve-Alaska (Second Judicial District)



Nunapitchuk (Fourth Judicial District)



Red pixie cup lichen, Andreafsky Wilderness, Yukon Delta National Wildlife Refuge (Fourth Judicial District)

Table 6.01. Population Trends FY 15

Community population Change Change % of 2000 2014 2010 2000-2014 2010-2014 statewide (U.S. Census (U.S. Census, (U.S. Census, Number Number Percent Percent Court rev. 1/1/03) rev. 4/1/10) 7/1/14 est.) total 302,054 Anchorage 41.1% 261,634 293,376 40,420 15.4% 8,678 3.0% -9.4% Angoon 572 459 416 -156 -27.3% -43 0.1% Aniak 2,296 1,167 1,160 -1,136-49.5% -7 -0.6% 0.2% 281 **Barrow** 7,385 9,430 9,711 2,326 31.5% 3.0% 1.3% **Bethel** 2,917 13,353 16,512 16,270 21.8% -242 -1.5% 2.2% Chevak 2,257 1,421 2,704 447 19.8% 1,283 90.3% 0.4% Cordova 2,454 2,239 2,286 -168 2.1% 0.3% -6.8% 47 Craig 4,483 4,008 4,105 -378 -8.4% 97 2.4% 0.6% Delta Junction 3,942 4,920 4,907 965 24.5% -13 -0.3% 0.7% Dillingham 0.7% 4,922 4,847 5,044 122 2.5% 197 4.1% Emmonak 2,185 2,212 2,404 219 10.0% 192 8.7% 0.3% **Fairbanks** 83,074 97,781 98,157 15,083 18.2% 376 0.4% 13.3% Fort Yukon 1,289 1,165 1,112 -177-13.7% -53 -4.5% 0.1% Galena 2,016 -423 -21.0% 6 0.4% 0.2% 1,587 1,593 Glennallen 3,231 2,862 2,723 -508 -15.7% -139 -4.9% 0.4% Haines 2,531 2,603 2,621 90 3.6% 18 0.7% 0.4% Homer 12,736 13,899 14,054 1,318 10.3% 155 1.1% 1.9% -107 0.1% 892 904 -10.6% 1.3% Hoonah 1,011 12 Hooper Bay 1,071 1,093 1,178 107 10.0% 85 7.8% 0.2% Juneau 31,365 31,967 33,748 2,383 7.6% 1,781 5.6% 4.6% Kake 710 557 626 -84 -11.8% 69 12.4% 0.1% 31,365 35,902 5,806 1,269 Kenai 37,171 18.5% 3.5% 5.0% Ketchikan 15,635 14,969 15,396 -239 -1.5% 427 2.9% 2.1% 13,913 13,592 13,797 -0.8% 205 1.5% Kodiak -116 1.9% Kotzebue 7,208 7,523 7,774 566 7.9% 251 3.3% 1.1% McGrath 602 505 470 -132 -21.9% -35 -6.9% 0.1% -467 -15.2% -0.5% Naknek 3.081 2.628 2.614 -14 0.3% -71 0.4% Nenana 3,280 3,045 2,974 -306 -9.3% -2.3% Nome 6,694 6,934 7,401 707 10.6% 467 6.7% 1.0% 38,741 9,068 **Palmer** 59,322 88,995 98,063 65.3% 10.2% 13.3% Petersburg 3,506 3,266 3,278 -228 -6.5% 12 0.4% 0.4% Sand Point 952 976 946 -6 -0.6% -30 -3.1% 0.1% 5,539 5,483 5,795 256 4.6% 312 5.7% 0.8% Seward Sitka 9,111 9,041 9,197 86 0.9% 156 1.7% 1.2% 6.5% Skagway 862 968 1,031 169 19.6% 63 0.1% St. Mary's 2,586 2,733 2,935 349 13.5% 202 7.4% 0.4% St. Paul 684 581 528 -156 -22.8% -53 -9.1% 0.1% Tanana 308 246 229 -79 -25.6% -17 -6.9% 0.0% -2.7% -275 -55 Tok 2,232 2,012 1,957 -12.3% 0.3% 2,502 6.5% Unalakleet 2,558 2,723 221 8.8% 165 0.4% Unalaska 5,494 6,007 6,241 747 13.6% 234 3.9% 0.8% Valdez 4,242 4,239 4,267 25 0.6% 28 0.7% 0.6% Wrangell 2,488 2,369 2,406 -82 -3.3% 37 1.6% 0.3% -177 -31 -4.7% 0.1% Yakutat 808 662 631 -21.9% **Total** 626,931 710,231 735,601 108,670 17.3% 25,370 3.6% 100.0% 1st District 10.1% 73,082 71,761 74,359 2,598 3.6% 1,277 1.7% 2nd District 23,789 26,445 4.4% 3.7% 27.609 3.820 16.1% 1,164 3rd District 409,569 475,626 495,583 86,014 21.0% 19,957 4.2% 67.4% 4th District 120,491 136,399 138,050 17,559 14.6% 1,651 1.2% 18.8%

Table 6.02. Distribution of Population, Police and Lawyers FY 15

	_	P	olice	Lawyers		
	Population, U.S.		Number per		Number per	
	Census 2015	Total	thousand	Total	thousand	
Court	(7/1/14)	number	population	number	population	
Anchorage	302,054	892	3.0	1,671	5.5	
Angoon	416	0	0.0	0	0.0	
Aniak	1,160	6	5.2	1	0.9	
Barrow	9,711	37	3.8	12	1.2	
Bethel	16,270	30	1.8	35	2.2	
Chevak	2,704	0	0.0	0	0.0	
Cordova	2,286	8	3.5	3	1.3	
Craig	4,105	9	2.2	0	0.0	
Delta Junction	4,907	6	1.2	3	0.6	
Dillingham	5,044	16	3.2	9	1.8	
Emmonak	2,404	2	0.8	0	0.0	
Fairbanks	98,157	156	1.6	208	2.1	
Fort Yukon	1,112	1	0.9	0	0.0	
Galena	1,593	3	1.9	0	0.0	
Glennallen	2,723	6	2.2	0	0.0	
Haines	2,621	7	2.7	4	1.5	
Homer	14,054	21	1.5	14	1.0	
Hoonah	904	7	7.7	0	0.0	
Hooper Bay	1,178	2	1.7	0	0.0	
Juneau	33,748	65	1.9	209	6.2	
Kake	626	0	0.0	0	0.0	
Kenai	37,171	72	1.9	71	1.9	
Ketchikan	15,396	46	3.0	39	2.5	
Kodiak	13,797	33	2.4	24	1.7	
Kotzebue	7,774	13	1.7	10	1.3	
McGrath	470	1	2.1	0	0.0	
Naknek	2,614	10	3.8	0	0.0	
Nenana	2,974	7	2.4	0	0.0	
Nome	7,401	19	2.6	13	1.8	
Palmer	98,063	106	1.1	107	1.1	
Petersburg	3,278	12	3.7	2	0.6	
Sand Point	946	4	4.2	0	0.0	
Seward	5,795	13	2.2	5	0.9	
Sitka	9,197	19	2.1	24	2.6	
Skagway	1,031	3	2.9	0	0.0	
St. Mary's	2,935	4	1.4	0	0.0	
St. Paul	528	3	5.7	0	0.0	
Tanana	229	0	0.0	0	0.0	
Tok	1,957	5	2.6	1	0.5	
Unalakleet	2,723	4	1.5	1	0.4	
Unalaska	6,241	13	2.1	0	0.0	
Valdez	4,267	12	2.8	5	1.2	
Wrangell	2,406	8	3.3	1	0.4	
Yakutat	631	3	4.8	0	0.0	
Total	735,601	1,684	2.3	2,472	3.4	
1st District	74,359	179	2.4	279	3.8	
2nd District	27,609	73	2.6	36	1.3	
3rd District	495,583	1,209	2.4	1,909	3.9	
4th District	138,050	223	1.6	248	1.8	

Police statistics were obtained from the Department of Public Safety and individual police departments (September 2015) and lawyer statistics were obtained from the Alaska Bar Association (August 2015).

Table 6.03. Authorized Judicial Positions FY 15

Court         District Court Court judges         Magistrate judges         Total total total 2           Anchorage         17         10         13         40         34.2%           Angoon Aniak         1         1         1         0.9%           Barrow         1         1         2         1.7%	ide 2 % % % % %
Court         judges         judges         judges         judges         Total¹         total²           Anchorage         17         10         13         40         34.2%           Angoon         1         1         0.9%           Aniak         1         1         0.9%           Barrow         1         1         2         1.7%	2 % % % % %
Anchorage         17         10         13         40         34.2%           Angoon         1         1         0.9%           Aniak         1         1         0.9%           Barrow         1         1         2         1.7%	% % % % %
Angoon       1       1       0.9%         Aniak       1       1       0.9%         Barrow       1       1       2       1.7%	% % % %
Aniak 1 1 0.9%  Barrow 1 1 2 1.7%	% % %
<b>Barrow</b> 1 1 <b>2</b> 1.7%	% %
	%
<b>Bethel</b> 2 1 1 4 3.4%	
Chevak <b>0</b> 0.0%	%
Cordova 1 <b>1</b> 0.9%	%
Craig 1 <b>1</b> 0.9%	%
Delta Junction 1 1 0.9%	%
<b>Dillingham</b> 1 1 <b>2</b> 1.7%	%
Emmonak 1 1 0.9%	%
<b>Fairbanks</b> 6 3 3 <b>12</b> 10.3%	%
Fort Yukon 1 <b>1</b> 0.9%	%
Galena 1 <b>1</b> 0.9%	%
Glennallen 1 1 0.9%	
Haines 1 1 0.9%	
Homer 1 1 0.9%	
Hoonah 1 1 0.9%	
Hooper Bay 1 <b>1</b> 0.9%	
Juneau 2 2 1 5 4.3%	
Kake 1 1 0.9%	
Kenai 3 1 2 6 5.1%	
Ketchikan 2 1 1 4 3.4%	
Kodiak 1 1 2 1.7%	
Kotzebue 1 1 2 1.7%	
,	
Naknek Served by Anchorage 0.0%	
Nenana 1 1 0.9%	
Nome 1 1 2 1.7%	
Palmer 4 3 2 9 7.7%	
Petersburg 1 1 0.9%	
Sand Point Served by Seward 0.0%	
Seward 1 1 0.9%	
<b>Sitka</b> 1 <b>1</b> 0.9%	
Skagway 1 1 0.9%	
St. Mary's 1 1 0.9%	
St. Paul Served by Seward 0.0%	
Tanana Served by Galena 0.0%	
Tok 1 1 0.9%	
Unalakleet 1 <b>1</b> 0.9%	
Unalaska 1 <b>1</b> 0.9%	
<b>Valdez</b> 1 <b>1</b> 0.9%	
Wrangell 1 <b>1</b> 0.9%	
Yakutat 1 <b>1</b> 0.9%	%
Other <sup>3</sup> 1 <b>1</b> 0.9%	%
Total 42 23 52 117 100.0%	%
1st District 5 3 11 <b>19</b> 16.2%	%
2nd District 3 0 4 <b>7</b> 6.0%	%
3rd District 26 16 24 <b>66</b> 56.4%	%
4th District 8 4 13 <b>25</b> 21.4%	%

<sup>1.</sup> Does not include temporary positions used for  $\emph{pro tem}$  judges.

<sup>2.</sup> Rounded percentages do not equal the summed total.

Magistrate judge positions authorized for communities currently served by judicial officers from other court locations.

Table 6.04. Authorized Non-Judicial Positions FY 15

_	(inc	Positions ludes part-		% of statewide		
Court	Below 10	10–12	13–16	Over 16	Total	total <sup>1</sup>
Anchorage	3	152	51	22	228	43.2%
Angoon					0	0.0%
Aniak		1			1	0.2%
Barrow		4	3		7	1.3%
Bethel		13	4	2	19	3.6%
Chevak					0	0.0%
Cordova			1		1	0.2%
Craig		2	1		3	0.6%
Delta Junction		1			1	0.2%
Dillingham		4	2		6	1.1%
Emmonak		1			1	0.2%
Fairbanks	4	46	19	7	76	14.4%
Fort Yukon					0	0.0%
Galena		1			1	0.2%
Glennallen		1	1		2	0.4%
Haines		1			1	0.2%
Homer		4	1		5	0.9%
Hoonah		1			1	0.2%
Hooper Bay		1			1	0.2%
Juneau		23	5	3	31	5.9%
Kake					0	0.0%
Kenai		21	5	1	27	5.1%
Ketchikan		12	4	3	19	3.6%
Kodiak		6	2		8	1.5%
Kotzebue		6	2		8	1.5%
McGrath					0	0.0%
Naknek		1			1	0.2%
Nenana		1	1		2	0.4%
Nome		7	3	1	11	2.1%
Palmer		38	7	1	46	8.7%
Petersburg		2			2	0.4%
Sand Point					0	0.0%
Seward		4			4	0.8%
Sitka		5	2		7	1.3%
Skagway					0	0.0%
St. Mary's		1			1	0.2%
St. Paul					0	0.0%
Tanana					0	0.0%
Tok		1			1	0.2%
Unalakleet					0	0.0%
Unalaska		2			2	0.4%
Valdez		1	1		2	0.4%
Wrangell		2			2	0.4%
Yakutat					0	0.0%
Other <sup>2</sup>					0	0.0%
Total	7	366	115	40	528	100.0%
1st District	0	48	12	6	66	12.5%
2nd District	0	17	8	1	26	4.9%
3rd District	3	234	71	24	332	62.9%
4th District	4	67	24	9	104	19.7%

<sup>1.</sup> Rounded percentages do not equal the summed total.

<sup>2.</sup> Other authorized court locations.

# Table 6.05. Operating Costs FY 15

Thousands of dollars

				% ofDoll		lar cost per case filed	
				statewide	All	Non-traffic	
Court	Personnel	Other <sup>1</sup>	Total <sup>2</sup>	total	filings	filings	
Anchorage	\$27,148.1	\$6,507.4	\$33,655.5	37.8%	\$710	\$1,040	
Angoon	\$46.6	\$36.4	\$83.0	0.1%	\$2,441	\$3,320	
Aniak	\$250.1	\$180.9	\$431.0	0.5%	\$1,456	\$1,585	
Barrow	\$1,283.1	\$706.2	\$1,989.3	2.2%	\$1,931	\$2,276	
Bethel	\$3,278.4	\$1,820.7	\$5,099.1	5.7%	\$2,323	\$2,522	
Chevak	\$0.0	\$1.6	\$1.6	0.0%	\$800	\$800	
Cordova	\$134.8	\$149.3	\$284.1	0.3%	\$1,321	\$1,798	
Craig	\$392.2	\$147.2	\$539.4	0.6%	\$507	\$1,099	
Delta Junction	\$247.8	\$33.8	\$281.6	0.3%	\$223	\$1,829	
Dillingham	\$1,108.5	\$525.2	\$1,633.7	1.8%	\$1,592	\$2,097	
Emmonak	\$260.9	\$172.1	\$433.0	0.5%	\$1,575	\$1,610	
Fairbanks	\$9,407.3	\$2,143.2	\$11,550.5	13.0%	\$739	\$1,334	
Fort Yukon	\$118.0	\$30.4	\$148.4	0.2%	\$1,667	\$1,746	
Galena	\$256.1	\$395.6	\$651.7	0.7%	\$5,819	\$6,583	
Glennallen	\$271.0	\$151.7	\$422.7	0.5%	\$528	\$1,948	
Haines	\$205.7	\$93.0	\$298.7	0.3%	\$1,171	\$2,469	
Homer	\$559.1	\$467.6	\$1,026.7	1.2%	\$375	\$1,002	
Hoonah	\$107.9	\$32.1	\$140.0	0.2%	\$1,228	\$2,059	
Hooper Bay	\$171.9	\$190.3	\$362.2	0.4%	\$881	\$881	
Juneau	\$3,860.7	\$1,468.2	\$5,328.9	6.0%	\$724	\$1,438	
Kake	\$106.8	\$39.9	\$146.7	0.2%	\$2,821	\$5,239	
Kenai	\$3,334.0	\$712.8	\$4,046.8	4.6%	\$378	\$1,020	
Ketchikan	\$2,524.5	\$274.9	\$2,799.4	3.1%	\$1,038	\$1,555	
Kodiak	\$1,194.2	\$210.2	\$1,404.4	1.6%	\$625	\$1,187	
Kotzebue	\$1,328.9	\$283.7	\$1,612.6	1.8%	\$1,271	\$1,324	
McGrath	\$0.0	\$0.0	\$0.0	0.0%	\$0	\$0	
Naknek	\$110.8	\$110.5	\$221.3	0.3%	\$390	\$677	
Nenana	\$317.8	\$164.6	\$482.4	0.5%	\$194	\$2,183	
Nome	\$1,624.1	\$783.7	\$2,407.8	2.7%	\$1,393	\$1,812	
Palmer	\$5,535.9	\$1,084.2	\$6,620.1	7.4%	\$273	\$843	
Petersburg	\$220.1	\$176.4	\$396.5	0.4%	\$1,224	\$1,973	
Sand Point	\$0.0	\$16.8	\$16.8	0.0%	\$128	\$139	
Seward	\$481.2	\$87.9	\$569.1	0.6%	\$181	\$1,076	
Sitka	\$1,010.9	\$131.7	\$1,142.6	1.3%	\$1,145	\$1,565	
Skagway	\$56.2	\$31.6	\$87.8	0.1%	\$1,829	\$3,658	
St. Mary's	\$258.1	\$52.5	\$310.6	0.4%	\$1,195	\$1,300	
St. Paul	\$0.0	\$0.0	\$0.0	0.0%	\$0	\$0	
Tanana	\$0.0	\$2.0	\$2.0	0.0%	\$2,000	\$2,000	
Tok	\$160.2	\$163.8	\$324.0	0.4%	\$523	\$2,219	
Unalakleet	\$182.8	\$25.5	\$208.3	0.2%	\$1,108	\$1,132	
Unalaska	\$394.4	\$358.3	\$752.7	0.9%	\$1,863	\$2,737	
Valdez	\$560.7	\$53.7	\$614.4	0.7%	\$1,209	\$1,711	
Wrangell	\$284.4	\$110.8	\$395.2	0.4%	\$1,996	\$2,455	
Yakutat	\$85.1	\$47.6	\$132.7	0.1%	\$1,195	\$2,823	
Total <sup>2</sup>	\$68,879.3	\$20,176.0	\$89,055.3	100.0%	\$658	\$1,223	
1st District	\$8,901.1	\$2,589.8	\$11,490.9	12.9%	\$867	\$1,552	
2nd District	\$4,418.9	\$1,799.1	\$6,218.0	7.0%	\$1,475	\$1,725	
3rd District	\$40,832.7	\$10,435.6	\$51,268.3	57.6%	\$544	\$1,042	
4th District	\$14,726.6	\$5,351.5	\$20,078.1	22.5%	\$849	\$1,595	

<sup>1.</sup> Includes contractual services, travel, equipment, and supplies.

<sup>2.</sup> Total excludes \$306,600 in grant funds and \$396,300 for interagency receipts which are not allocable to a specific court location.

Table 6.06. Distribution of Population, Costs, Judicial Positions, Filings, and Dispositions

FY 15

Percentage of statewide statistics

=	Percentage of statewide statistics					
		Operating	Judicial		Case	
Court	Population	costs	positions <sup>1</sup>	Case filings	dispositions	
Anchorage	41.1%	37.8%	34.2%	35.1%	34.2%	
Angoon	0.1%	0.1%	0.9%	0.0%	0.0%	
Aniak	0.2%	0.5%	0.9%	0.2%	0.2%	
Barrow	1.3%	2.2%	1.7%	0.8%	0.8%	
Bethel	2.2%	5.7%	3.4%	1.6%	1.6%	
Chevak	0.4%	0.0%	0.0%	0.0%	0.0%	
Cordova	0.3%	0.3%	0.9%	0.2%	0.2%	
Craig	0.6%	0.6%	0.9%	0.8%	0.8%	
Delta Junction	0.7%	0.3%	0.9%	0.9%	0.9%	
Dillingham	0.7%	1.8%	1.7%	0.8%	0.8%	
Emmonak	0.3%	0.5%	0.9%	0.2%	0.2%	
Fairbanks	13.3%	13.0%	10.3%	11.6%	12.0%	
Fort Yukon	0.1%	0.2%	0.9%	0.1%	0.1%	
Galena	0.2%	0.7%	0.9%	0.1%	0.1%	
Glennallen	0.4%	0.5%	0.9%	0.6%	0.6%	
Haines	0.4%	0.3%	0.9%	0.2%	0.2%	
Homer	1.9%	1.2%	0.9%	2.0%	2.0%	
Hoonah	0.1%	0.2%	0.9%	0.1%	0.1%	
Hooper Bay	0.2%	0.4%	0.9%	0.3%	0.3%	
Juneau	4.6%	6.0%	4.3%	5.4%	5.4%	
Kake	0.1%	0.2%	0.9%	0.0%	0.0%	
Kenai	5.0%	4.6%	5.1%	7.9%	7.8%	
Ketchikan	2.1%	3.1%	3.4%	2.0%	2.0%	
Kodiak	1.9%	1.6%	1.7%	1.7%	1.6%	
Kotzebue	1.1%	1.8%	1.7%	0.9%	0.9%	
McGrath	0.1%	0.0%	0.0%	0.0%	0.0%	
Naknek	0.3%	0.3%	0.0%	0.4%	0.4%	
Nenana	0.4%	0.5%	0.9%	1.8%	1.9%	
Nome	1.0%	2.7%	1.7%	1.3%	1.3%	
Palmer	13.3%	7.4%	7.7%	17.9%	18.2%	
Petersburg	0.4%	0.4%	0.9%	0.2%	0.2%	
Sand Point	0.1%	0.0%	0.0%	0.1%	0.1%	
Seward	0.8%	0.6%	0.9%	2.3%	2.5%	
Sitka	1.2%	1.3%	0.9%	0.7%	0.7%	
Skagway	0.1%	0.1%	0.9%	0.0%	0.0%	
St. Mary's	0.4%	0.4%	0.9%	0.2%	0.2%	
St. Paul	0.1%	0.0%	0.0%	0.0%	0.0%	
Tanana	0.0%	0.0%	0.0%	0.0%	0.0%	
Tok	0.3%	0.4%	0.9%	0.5%	0.5%	
Unalakleet	0.4%	0.2%	0.9%	0.1%	0.2%	
Unalaska	0.8%	0.9%	0.9%	0.3%	0.3%	
Valdez	0.6%	0.7%	0.9%	0.4%	0.4%	
Wrangell	0.3%	0.4%	0.9%	0.2%	0.2%	
Yakutat	0.1%	0.1%	0.9%	0.1%	0.1%	
Other <sup>2</sup>	_	_	0.9%	_	_	
Total	100.0%	100.0%	100.0%	100.0%	100.0%	
1st District	10.1%	12.9%	16.2%	9.8%	9.7%	
2nd District	3.7%	7.0%	6.0%	3.1%	3.2%	
3rd District	67.4%	57.6%	56.4%	69.6%	69.1%	
4th District	18.8%	22.5%	21.4%	17.5%	18.0%	

<sup>1.</sup> Rounded percentages do not equal the summed total.

Magistrate positions authorized for communities currently served by judicial officers from other court locations.

Table 6.07. Filings per Judicial Position FY 15

Court	Superior Court	District Court	Total	% of statewide total	Filings per judicial position
Anchorage	10,921	36,509	47,430	35.1%	1,185.8
Angoon	4	30	34	0.0%	34.0
Aniak	89	207	296	0.2%	296.0
Barrow	295	735	1,030	0.8%	515.0
Bethel	752	1,443	2,195	1.6%	548.8
Chevak	2	0	2	0.0%	N/S
Cordova	35	180	215	0.2%	215.0
Craig	67	996	1,063	0.8%	1,063.0
Delta Junction	27	1,235	1,262	0.9%	1,262.0
Dillingham	179	847	1,026	0.8%	513.0
Emmonak	52	223	275	0.2%	275.0
Fairbanks	2,882	12,746	15,628	11.6%	1,302.3
Fort Yukon	21	68	89	0.1%	89.0
Galena	22	90	112	0.1%	112.0
Glennallen	66	735	801	0.6%	801.0
Haines	11	244	255	0.2%	255.0
Homer	307	2,428	2,735	2.0%	2,735.0
Hoonah	1	113	114	0.1%	114.0
Hooper Bay	57	354	411	0.3%	411.0
Juneau	1,158	6,204	7,362	5.4%	1,472.4
Kake	4	48	52	0.0%	52.0
Kenai	1,324	9,370	10,694	7.9%	1,782.3
Ketchikan	621	2,077	2,698	2.0%	674.5
Kodiak	308	1,940	2,248	1.7%	1,124.0
Kotzebue	404	865	1,269	0.9%	634.5
McGrath	1	2	3	0.0%	N/S
Naknek	71	497	568	0.4%	N/S
Nenana	39	2,449	2,488	1.8%	2,488.0
Nome	362	1,366	1,728	1.3%	864.0
Palmer	2,381	21,883	24,264	17.9%	2,696.0
Petersburg	83	241	324	0.2%	324.0
Sand Point	26	105	131	0.1%	N/S
Seward	140	3,002	3,142	2.3%	3,142.0
Sitka	242	756	998	0.7%	998.0
Skagway	1	47	48	0.0%	48.0
St. Mary's	45	215	260	0.2%	260.0
St. Paul	9	36	45	0.0%	N/S
Tanana	1	0	1	0.0%	N/S
Tok	40	579	619	0.5%	619.0
Unalakleet	39	149	188	0.1%	188.0
Unalaska	52	352	404	0.3%	404.0
Valdez	85	423	508	0.4%	508.0
Wrangell	30	168	198	0.2%	198.0
Yakutat	3	108	111	0.1%	111.0
Total	23,259	112,065	135,324	100.0%	1,156.6
1st District	2,225	11,032	13,257	9.8%	697.7
2nd District	1,100	3,115	4,215	3.1%	602.1
3rd District	15,904	78,307	94,211	69.6%	1,427.4
4th District	4,030	19,611	23,641	17.5%	945.6

Table 6.08. Dispositions per Judicial Position FY 15

Court	Superior Court	District Court	Total	% of statewide total	Dispositions per judicial position
Anchorage	10,229	35,534	45,763	34.2%	1,144.1
Angoon	2	35	37	0.0%	37.0
Aniak	71	199	270	0.2%	270.0
Barrow	335	764	1,099	0.8%	549.5
Bethel	732	1,444	2,176	1.6%	544.0
Chevak	3	3	6	0.0%	N/S
Cordova	47	168	215	0.2%	215.0
Craig	80	976	1,056	0.8%	1,056.0
Delta Junction	25	1,206	1,231	0.9%	1,231.0
Dillingham	183	902	1,085	0.8%	542.5
Emmonak	51	211	262	0.2%	262.0
Fairbanks	2,778	13,252	16,030	12.0%	1,335.8
Fort Yukon	16	72	88	0.1%	88.0
Galena	29	93	122	0.1%	122.0
Glennallen	66	688	754	0.6%	754.0
Haines	10	245	255	0.2%	255.0
Homer	282	2,328	2,610	2.0%	2,610.0
Hoonah	2	108	110	0.1%	110.0
Hooper Bay	53	339	392	0.3%	392.0
Juneau	1,105	6,130	7,235	5.4%	1,447.0
Kake	4	39	43	0.0%	43.0
Kenai	1,224	9,211	10,435	7.8%	1,739.2
Ketchikan	625	2,007	2,632	2.0%	658.0
Kodiak	322	1,853	2,175	1.6%	1,087.5
Kotzebue	359	868	1,227	0.9%	613.5
McGrath	5	8	13	0.0%	N/S
Naknek	67	478	545	0.4%	N/S
Nenana	34	2,454	2,488	1.9%	2,488.0
Nome	329	1,368	1,697	1.3%	848.5
Palmer	2,111	22,207	24,318	18.2%	2,702.0
Petersburg	71	233	304	0.2%	304.0
Sand Point	32	126	158	0.1%	N/S
Seward	103	3,189	3,292	2.5%	3,292.0
Sitka	248	713	961	0.7%	961.0
Skagway	1	50	51	0.0%	51.0
St. Mary's	61	228	289	0.2%	289.0
St. Paul	10	40	50	0.0%	N/S
Tanana	2	5	7	0.0%	N/S
Tok	29	637	666	0.5%	666.0
Unalakleet	45	168	213	0.2%	213.0
Unalaska	66	381	447	0.3%	447.0
Valdez	88	425	513	0.4%	513.0
Wrangell	48	154	202	0.2%	202.0
Yakutat	4	111	115	0.1%	115.0
Total	21,987	111,650	133,637	100.0%	1,142.2
1st District	2,200	10,801	13,001	9.7%	684.3
2nd District	1,068	3,168	4,236	3.2%	605.1
3rd District	14,830	77,530	92,360	69.1%	1,399.4
4th District	3,889	20,151	24,040	18.0%	961.6

Cover photograph: Mendenhall Glacier, Tongass National Forest, 2 Sep 2015. © Copyright 2015 Gord McKenna (gord99 on Flickr). Used by permission.

#### Photos used with permission

The following photos are used without charge, including photos chosen from Creative Commons-licensed photos at Flickr (www.flickr.com). Creative Commons licensing information can be found at http://creativecommons.org/licenses/

Photo by ABKJ Engineers: page 14, Dimond Courthouse, Juneau (First Judicial District). (Used by permission.)

Photos from Alaska Court System: page 9, Haines Courthouse; page 9, Nome Courthouse; page 16, Jury poster; pages 43–49, 50–51, 52–55, 59–60, judges and Alaska Court System administrative staff; page 63, 2015 Statewide Conference of Clerks, Alaska Court System.

Photos by Chris Arend: pages 49-50, 51, 56-58, 60-61, magistrate judges. (Used by permission.)

Photo by James Brooks (jikhrooks85 on Flickr): page 34, Tanana River bridge at Big Delta, Richardson Highway, 15 Dec 2008. (Used in accordance with Creative Commons Attribution 2.0 Generic (CC BY 2.0) license.)

Photos by Bureau of Land Management (mypubliclands on Flickr): page iv, Caribou, Steese National Conservation Area, 27 Feb 2004; page 87, Steese National Conservation Area, 16 Aug 2010. (Used in accordance with Creative Commons Attribution 2.0 Generic (CC BY 2.0) license.)

Photo by Budd Christman, NOAA Corps, via NOAA Photo Library (noaaphotolib on Flickr): page 70, Katmai Crater, Katmai National Park and Preserve, Sep 1980. (Public domain.)

Photo by Katie Cullen, National Park Service, Bering Land Bridge National Preserve (bering\_land\_bridge on Flickr): page 20, Serpentine Hot Springs, Bering Land Bridge National Preserve, 14 Apr 2009. (Used in accordance with Creative Commons Attribution 2.0 Generic (CC BY 2.0) license.)

Photo by etherlore (etherlore on Flickr): page 42, Muskeg along the Dalton Highway, 14 Oct 2013. (Used in accordance with Creative Commons Attribution-NonCommercial-NoDerivs 2.0 Generic (CC BY-NC-ND 2.0) license.)

Photos by Melissa S. Green: page 2, Great Seal of the State of Alaska, Boney Courthouse lobby, Anchorage; page 3, Detail, Great Seal of the State of Alaska; page 4, Glennallen Courthouse, 15 Jun 2014; page 5, Rabinowitz Courthouse, Fairbanks, 11 Sep 2013; page 6, "Alaska Skies" by Suzanne Donazetti, Supreme Court courtroom, Boney Courthouse, Anchorage; page 12, Boney Courthouse, Anchorage, 1 Aug 2015; page 13, Scrimshaw gavel, Alaska State Law Library, Anchorage; page 15, Alaska State Court Law Library, Boney Courthouse, Anchorage (stacks); page 16, Courtoom, Nesbett Courthouse, Anchorage 22, Wild geraniums, Squirrel Creek, 16 Jun 2014; page 23, Chocolate lily, Turnagain Pass, 27 Jun 2014; page 24, "In Search of Truth" by Susie Qimmiqsak Bevins-Ericsen, Nesbett Courthouse, Anchorage; page 24, "In Search of Truth" detail (kayak); page 24, "In Search of Truth" detail (mask); page 37, Calendar boards in Boney Courthouse lobby; page 120, Broad Pass, 10 Sep 2013. (Used by permission.)

Photo by Gary O. Grimm (gogrimm on Flickr): page 18, Bald eagle, Point Baker, Prince of Wales Island, 30 May 2009. (Used in accordance with Creative Commons Attribution-NonCommercial 2.0 Generic (CC BY-NC 2.0) license.)

Photo by Carole Haas, Delta Wind Newspaper: page 33, First place winner in K-4 category of the 2015 "Justice for All" art contest with artist Ian Smith, Delta Junction, and Judge Michael P. McConahy. © 2015 Delta Wind. (Used by permission.)

Photo by Elizabeth Haslam (lizhaslam on Flickr): inside back cover, Muskox near Dalton Highway, 1 Oct 2015. (Used in accordance with Creative Commons Attribution-NonCommercial 2.0 Generic (CC BY-NC 2.0) license.)

Photo by Neal Herbert, National Park Service, Alaska Region (alaskanps on Flickr): page 65, Wetlands along the Kobuk River, 22 Jul 2012. (Used in accordance with Creative Commons Attribution 2.0 Generic (CC BY 2.0) license.)

Photo by Dave Housekneckht, U.S. Geological Survey (usgeologicalsurvey on Flickr): page 11, Trans-Alaska Pipeline, northern Brooks Range, 20 Jun 2007. (Public domain.)

Photo by Linda Jeschke, National Park Service, Western Arctic National Parklands (nps\_wear on Flickr): page 64, Yellow daissies (Packera sp.), Kobuk Valley National Park, 1 Jul 2005. (Used in accordance with Creative Commons Attribution 2.0 Generic (CC BY 2.0) license.)

Photo by JLS Photography - Alaska (akgypsy37 on Flickr): page 35, Canadian Lynx, 23 Feb 2010. (Used in accordance with Creative Commons Attribution-NonCommercial-NoDerivs 2.0 Generic (CC BY-NC-ND 2.0) license.)

Photo by Martha de Jong-Lantink (marthaenpiet on Flicker): page 86, Elfin Cove, 20 Jul 2014. (Used in accordance with Creative Commons Attribution-NonCommercial-NoDerivs 2.0 Generic (CC BY-NC-ND 2.0) license.)

Photos by Joseph (The Cabin on the Road) (umnak on Flickr): page 19, Yukon River between Pilot Station and St. Mary's, 14 Nov 2012; page 25, Mendenhall Lake, 15 Nov 2009; page 28, Fishing vessel along the Mendenhall River, 26 Jan 2010; page 29, Rainforest, Douglas Island, 26 Jan 2013; page 30, Salmon Creek Trail, Juneau, 26 Aug 2009; page 32, Tongass National Forest, 1 Aug 2009; page 66, Boy Scout



Muskox near Dalton Highway (Second Judicial District)

Beach, Eagle Beach State Recreation Area, 9 Jan 2011; page 72, Hoonah, 19 Oct 2014; page 82, Fungi, Eagle Beach State Recreation Area, 30 Sep 2013. (Used in accordance with Creative Commons Attribution-ShareAlike 2.0 Generic (CC BY-SA 2.0) license.)

Photos by Alan Krakauer (12341100@N06 on Flickr): page 21, Fox near Toolik Field Station, Brooks Range, 27 Aug 2016; page 119, Willow ptarmigan near Toolik Field Station, Brooks Range, 3 Sep 2014. (Used in accordance with Creative Commons Attribution-NonCommercial 2.0 Generic (CC BY-NC 2.0) license.)

Photos courtesy of Kumin Associates: page 15, Alaska State Court Law Library, Boney Courthouse, Anchorage (lobby), 29 Jun 2015; page 37, Boney Courthouse lobby, Anchorage (l'hird Judicial District), 29 Jun 2015. (Used by permission.)

Photo by Tom K (thurk on Flichr): page 88, Marsh Fork, Canning River, North Slope Borough, 9 Jul 2014. (Used in accordance with Creative Commons Attribution-NonCommercial-ShareAlike 2.0 Generic (CC BY-NC-SA 2.0) license.)

Photo by Chelsea Leven (dryflyorng on Flickr): page 71, Tracy Arm Fjord, 17 Aug 2008. (Used in accordance with Creative Commons Attribution-NonCommercial-NoDerivs 2.0 Generic (CC BY-NC-ND 2.0) license.)

Photos by Mandy Lindeberg, Alaska ShoreZone Program NOAA/NMFS/AKFSC, via NOAA Photo Library (noaaphotolib on Flickr): page ii, Deep Bay, Chichagof Island, 11 Sep 2007; page 35, Copper River Delta, 11 Sep 2007; page 69, Homer Spit, Kachemak Bay, 11 Sep 2007. (Public domain.)

Photo by National Park Ŝervice, Western Arctic National Parklands (nps\_wear on Flickr): page 1, Moose in the Kobuk River, 9 Sep 2008. (Used in accordance with Creative Commons Attribution 2.0 Generic (CC BY 2.0) license.)

Photo by National Park Service, Bering Land Bridge National Preserve (bering\_land\_bridge on Flickr): page 27, Arctic Alpine forget-me-not, Bering Land Bridge National Preserve, 8 Sep 2012. (Used in accordance with Creative Commons Attribution 2.0 Generic (CC BY 2.0) license.)

Photos by phoenixfornow (43851094N08 on Flickr): page 17, Flying to Point Hope, 1 Oct 2007; page 27, Wind turbines, Selawik, 2 Dec 2009. (Used in accordance with Creative Commons Attribution-NonCommercial-NoDerivs 2.0 Generic (CC BY-NC-ND 2.0) license.)

Photo by Zak Richter, National Park Service, Alaska Region (alaskanps on Flickr): page 41, Caribou, Gates of the Arctic National Park and Preserve, 23 Apr 2012. (Used in accordance with Greative Commons Attribution 2.0 Generic (CC BY 2.0) license.)

Photos by Kristine Sowl, U.S. Fish & Wildlife Service, Alaska Region (usfins\_alaska on Flicks): page 10, Bog saxifrage, Andreafsky Wilderness, Yukon Delta National Wildlife Refuge; page 18, Meadow bistort, Andreafsky Wilderness, Yukon Delta National Wildlife Refuge; page 152, Red pixie cup lichen, Andreafsky Wilderness, Yukon Delta National Wildlife Refuge, 7 Jul 2012. (Public domain.)

Photo by Michael Theberge, COASTAL NOMAD, via NOAA Photo Library (noaaphotolib on Flickr): page 31, Shishaldin Volcano, Aleutian Islands, 11 Sep 2007. (Public domain.)

Photo by Spencer Thomas (spencerthomas on Flickr): page 81, Tongass National Forest near Ketchikan, 19 Jul 2006. (Used in accordance with Creative Commons Attribution 2.0 Generic (CC BY 2.0) license.)

Photo by Travis (baggis on Flickr): page 151, Nunapitchuk, 14 Jul 2009. (Used in accordance with Creative Commons Attribution-NonCommercial 2.0 Generic (CC BY-NC 2.0) license.)

Photos by Bob Wick, Bureau of Land Management (mypubliclands on Flickr): page 40, Delta Wild and Scenic River Watershed, 23 Jun 2014; page 150, Blue saxifrage, National Petroleum Reserve-Alaska, 26 Jun 2014. (Used in accordance with Creative Commons Attribution 2.0 Generic (CC BY 2.0) license.)

